# **Town of Blue Hill**



2024 Annual Report 2025 Town Warrant Front Cover photo by: Lori Sitzabee

Local Artists:

If you would be interested in submitting artwork for the cover of the 2026 Annual Town Report, please do so prior to November 2025.

The requirements are:

- It must be an image related to Blue Hill
- The Artist should preferably be a Blue Hill Resident
- It must be submitted as a jpeg or PDF to jatwell@bluehillme.gov

Back Cover Photo: by Bryce Emerson

## **Town of Blue Hill**

# 2024 Annual Report &

## 2025 Town Warrant

### SCHEDULE OF SESSIONS

### Friday, April 4: Town Hall

9:30 am—Election of Moderator

10:00 am to 8:00 pm—Election of Officers and Referendum Vote

Saturday, April 5: Blue Hill Consolidated School

9:00 am to Adjournment—Open Town Meeting

Mailing Address: 18 Union Street, Blue Hill, ME 04614

Ph (207) 374-2281 Fax (207) 374-9935

bluehillme.gov

**Office Hours:** 

Monday 8:00 am to 5:30 pm

Tuesday - Friday 8:00 am to 3:00 pm

#### **Telephone Numbers**

	1
Blue Hill Fire Department374-226	-
Blue Hill Hospital (Northern Light)374-340	0
Blue Hill Post office 374-566	7
Blue Hill Public Library374-551	.5
Blue Hill Surry Transfer Station374-545	8
George Stevens Academy 374-280	18
Peninsula Ambulance Corps 374-995	5
Blue Hill Peninsula Chamber460-815	5



Photo by Birgit Frind

## **Table of Contents**

Town Meeting and Town Office Information	1
Town Phone Numbers	2
Town Directory and Elected Officials	4
Appointed Board and Committee Members	5
Select Board Letter	6
Auditor's Letter	8
In Memoriam	9
Fire Department Report	10
Ambulance Report	11
Hancock County Sheriff's Report	14
Shellfish License Report	16
Tree Warden's Report	17
Code Enforcement Report	19
Elected Officials' Letters	20-24
Blue Hill Heritage Trust Letter	25
Library Report	26
Blue Hill Consolidated School Letter	28
George Stevens Academy Letter	29
School Union 93 Letter	32
Road Commissioner Report	33
Balance Sheet	35
Appropriations & Expense Report	36
Treasurer's Report	40
Tax Collector and Town Clerk Report	42
Personal Property Taxes	44
Real Property Taxes	45
Budget Committee Report	92
Warrant	95
Sample Ballot 112 & I	nside Back Cover

## **Town Directory**

Julie AtwellTown Administrator	
Lori Sitzabee Deputy Treasurer / Tax Collector	
Bryce EmersonCode Enforcement / LPI / LHO / E911 Add	dressing Officer
	374-5192
Sarah LavalleeTown Clerk	
Michael Laundry Deputy Clerk/ Registrar of Voters	
Dana Goettler Deputy Clerk	
Julie Atwell Road Commissioner/Treasurer	
Morgan Lawson Public Works	
Derek Perkins Superintendent of Schools	
John Chapman Fire Chief	
Mike Laursen Transfer Station Manager	
Nick NiehoffHarbor Master	
Morgan LawsonAnimal Control Officer	
Robert CarterCemetery Sexton	
Phil Norris Tree Warden	
Steve BechardShellfish Warden	479-3042
Broadband Coordinator Butler Smythe	

## **Elected Officials**

#### Select Board

#### School Committee

#### Best, Ellen 2026

Dow, James 2025\* Adams, Ben 2025\* Miller, D. Scott 2027 Wootten, James 2027 Ryan, Anna 2026 Blake, George 2027 **Snow, Janice 2025\*** Wootten, Ben 2026

#### **Planning Board**

Blanchard, Scott 2027 Page, Diana 2027 Cushman, Emily 2025\* Martin, Matthew 2027 King, Wilson 2025\* Riggall, Gavin 2026 McKeague, Marcia 2026

\*Current term ends at 2025 Annual Town Meeting Bold name denotes committee chair

## **Appointed Board & Committee Members**

#### **Board of Appeals**

2029 Randall Curtis (chair) 2026 James Church 2030 David Dillon 2028 Nina Milliken 2027 Stephen Rappaport

### **Budget Committee**

2027 John Richardson (chair) 2026 Aran Lawrence 2027 Carolyn Mor 2026 Amanda Woog 2028 Sean Dooley

#### Climate Resilience Committee

Indefinite appointment Randy Curtis David Dietrich Jeff Milliken

#### Comprehensive Plan Committee

Indefinite appointment George Hurvitt (co-chair) Sarah King (co-chair) Rich Boulet Julie Jo Fehrle Annie Grindal Mark Hurvitt Marcia McKeague D. Scott Miller Don Paine Diana Page Shelly Schildroth Karen Wyatt

#### **Marine Resources Committee**

2026 Kipp Quinby (chair) 2026 Geoffrey Anthony 2025 Sean Guinness 2027 John Gulliver 2025 Tabor Horton 2025 Sean Walsh

## Solid Waste

**Committee** (Transfer Station) *Three members of Blue Hill and Surry Select Boards* Mary Allen (chair) (Surry) D. Scott Miller (Blue Hill) Ellen Best (Blue Hill) James Wootten (Blue Hill) *Chris Stark (Surry)* 

Chris Stark (Surry) Tom Welgoss (Surry)

## Water District Trustees

2025 Vaughn Leach 2026 Sarah Pebworth 2027 <vacant>

## Select Board Letter

Dear Fellow Citizens of Blue Hill,

2024 was a busy year for your Select Board. Our two newest members, Ben Adams and James Wootten, elected by you at our 2024 Town Meeting, jumped right into the work. We were aided by our Town Administrator, Julie Atwell, our town office staff and a variety of volunteer committees. Municipal government is an increasingly complex undertaking that requires dedicated people, which we are fortunate to have.

Some of the many municipal issues of 2024 are highlighted below.

\* Roads. Always an issue of major concern. In 2024 the total reconstruction of the Mountain Road was completed. It like so many other roads in town was never properly built but rather was just regularly repaved after being regularly broken apart by the frost. This was the second major town road reconstruction over the last few years, both based on a priority analysis of all our town roads done for the town by an engineering firm. Other roads will need similar work over the next few years, but only minor road projects are planned for 2025.

\* Revaluation of Real Estate. To comply with state law and to ensure fairness, a total revaluation of all real estate in Town was completed, the first revaluation in many, many years. This increased the total valuation of all real estate in town and a significant decrease in the tax rate. As with most revaluations, this led to an increase in tax for a third of property owners, a decrease for a third and no significant change for a third. The Select Board, which is also the Board of Assessors, handled many abatement requests based on incorrect assessment information.

\* New Comprehensive Plan. A volunteer citizens committee spent months gathering information, holding public meetings and drafting a new comprehensive plan for our Town. The state of Maine has approved the draft and it will now be presented to the voters on the referendum ballot on April 5. If approved by voters, it will give the town access to state funding sources as well as help guide decisions about future town work priorities.

\* Water Access Land Gift: The Town now has another public access point to Blue Hill Bay, thanks to a gift from Maine Coast Heritage Trust.

The Nub, so-called, off Rte 175, was set up for public use by our public works staff and has been enjoyed and appreciated by recreationalists and fishermen.

\* South Blue Hill Bridge Completion. Although not a town project, this state owned bridge is an important element in our Town's infrastructure. After years of planning and meetings and months of construction, the new bridge was completed.

\* YMCA Provides Successful Youth Recreation Programs. An agreement between the Select Board and the Blue Hill Y transferred the management of the town's youth recreation programs, including soccer, basketball, track and a summer day camp to the Y. We were pleased with the result - it increased the quality of the programming and saved the Town money.

\* New Fire Station Planning. Initial planning for a new fire station was begun, including investigations of an appropriate site. The resignation of our Fire Chief due to health issues stalled this work, but we expect to continue it in 2025.

We are grateful for the many people who help make our Town such a great place, both those who are directly involved in our municipal government as staff or volunteers as well as those who serve the many local non-profit organizations that provide public benefits to us all. We offer special thanks to the members of our increasingly busy volunteer fire department for the critical service they provide, to the volunteer planning board members who have been confronted of late with some very complicated matters and to the other volunteer committees who have assisted us on a range of issues.

It is our honor to be of service to Blue Hill.

Your Select Board: Ellen Best, Chair Jim Dow Scott Miller Ben Adams James Wootten



February 26, 2025

Selectboard Town of Blue Hill Blue Hill, Maine 04614

We were engaged by the Town of Blue Hill and are currently in the process of auditing the financial statements of the Town of Blue Hill as of and for the year ended December 31, 2023. A complete copy of the audited financial statements, including our opinion thereon, will be available for inspection at the Town Office.

RHR Smith & Company


Certified Public Accountants

3 Old Orchard Road, Buxton, Maine 04093 Tel: (800) 300-7708 (207) 929-4606 Fax: (207) 929-4609 www.rhrsmith.com

## **Remembering Those Who Have Passed**

Virgil Leroy Astbury Shani Billings Julia Turnquist Bradley Elizabeth T. Brown Robert G. Crosen Jr. Peter Dodge Andrea V. Doyle Patricia Ann Emerton Calvin Gene Foley Gretchen Hannon Kris Keoki Henderson Dilys Chuba Hoyt Nina Maria Kohn Kent Milford Lawson Eric Randall Linnell Jeanne Carolyn McKinley Louise Homstead McKinney James S. McNeil Allan R. Moulton III

Christopher Bryant Nelson Edwin Anthony Newton Peter C O'Brien Hertha S. Owen Thomas Ralph Perkins Sr. Maren McKay Rosborough Jon Frederick Rosemeier Donna L. Russell Kenneth R. Russell Elisabeth Maria Sprague Roth Ronald W. Stanko Kenneth P. Taplin Audrey Rose Trask Thomas Owen Veazie Louise Vialle Norris Durgain Wessel Sr. Barbara Eva Wolf Lester Berle Younker II Paul N. Zierk



## BLUE HILL FIRE DEPT.

42 Water St. • P.O. Box 1167 Blue Hill, Maine 04614

Email: bluehillfire@roadrunner.com John D. Chapman Fire Chief

#### Hello Blue Hill!

2024 was a good year for the fire department. Our call volume was slightly off with 178 calls for service. The role of your fire department has changed over time. Years ago, we responded to fires and accidents. Today we are jacks of all trades and proficient in many trades. While we still respond to fires and accidents, a number of our calls are for other things, like wires down and trees across the road, medical emergencies, citizen assistance and smoke / odor investigations.

In July, Chief Matt Dennison stepped down to pursue other adventures. He was a 25year veteran and gave the department eight strong years of leadership, knowledge, and friendship. His presence will be missed.

Your support continues to amaze. I remind the firefighters every day of your support. In a world with so much negativity, the firefighters need to hear the positive and that is you. We are supported with a good budget and your donations keep that manageable.

The department is strong with four new members alone in 2024. Please do not hesitate to contact us if you would like to join. Not all members want to do interior fire attacks or heavy work and there are many other jobs that need to be filled.

Our mutual aid agreements with area departments are vital to us. While we often give assistance to others, they have and continue to give aid to us when we need a hand, truck, or water.

Please continue to be Fire Safe. Please have a have an exit plan and practice drills. If you see or smell smoke, please stop, identify, and alert us. Call 9-1-1. Check your smoke detectors frequently and watch out for your neighbors. We remain your Fire Department.

Sincerely,

Blue Hill Fire Department John Chapman, Chief

## Peninsula Ambulance Corps 2024 Report to the Towns

As the effects of COVID waned in 2024, we experienced some new challenges. Staffing continued to be a challenge as full-time employees took leaves as provided under the Family and Medical Leave Act. In addition, inflation increased the cost of providing services. Our business model was able to cope with these challenges and we ended the year in good shape.

With two full-time employees taking time off for personal reasons, we had to use management and overtime to cover their hours. We were able to do this and, in fact, respond to much increased call volume without reducing our coverage. As the year ended, we saw a sudden spike in applications and we have now returned to pre COVID staffing levels.

The cost of doing business has increased as fuel, medical insurance, medical supplies and almost everything we use to provide our services have increased in cost. Our call volume is increasing which results in higher use of fuel and supplies as well as higher insurance reimbursement. Despite these challenges, PAC continued to provide services and adjust our practices to compensate for the increased cost of doing business. In addition, we continue to improve employee wages to remain competitive.

Our largest payor has become Northern Light Health. It accounts for 19% of our total income from patient transports. The new Blue Hill Hospital is now a critical access hospital with limited inpatient and ED beds which means that PAC conducts more transports from our Peninsula to Maine Coast and Eastern Maine hospitals. Movement of patients between hospitals is an important function of EMS. It gets patients to the definitive care they require and frees up local hospital needs for new patients. In addition, the income from interfacility transports helps keep town contributions as low as possible.

Our next 2 largest payors remain Medicare (federal government) and Medicaid/Maine Care (state government). Together, they represent 32% of our payors. However, for every \$1 PAC bills them, they pay only \$0.30 at best. This accounts for most of our operating deficit. If we include all payors, we still are only paid \$0.53 for every \$1 billed. This is a national issue and impacts rural services, such as ours, particularly hard because ambulance services in more densely populated areas can make many more reimbursable calls in a given amount of time. We continue to support state and national efforts to improve EMS reimbursement rates.

We are proud of our nine full-time and fifteen part-time and perdiem Staff—the Paramedics and EMTs who make the program work. They have completed 1818 calls in the last year and have been steadfast during these trying times. We continue to provide Staff with continuing education for federal and state mandated classes. We believe the morale of our staff is high and we know that they provide an invaluable service to PAC's seven communities on the Blue Hill Peninsula. We added three staff members in 2024. EMS staffing is an issue nationwide. We continue to explore recruitment and retention solutions.

Our three ambulances allow us to maintain our staffing model of two on duty ambulances with a spare to use when the others need service. This also allows us to staff the third ambulance for local events, such as the Blue Hill Fair, and

at times of peak call volume when we utilize management to staff the third ambulance. This allows us to respond to more calls. Our goal for 2025 is to increase coverage in the 7pm to 11pm period to match the increasing call volume.

Totals by town are displayed in the chart below. We set record call volume in 2024. Inter-hospital patient transports, grew from 35.8% of PAC's total in 2023, to 48% in 2024 and while these are included in the call volume from Blue Hill, the patients transported live throughout the Blue Hill Peninsula.

2024 Calls by Town

Blue Hill	857	Penobscot	99
Brooklin	104	Sedgwick	134
Brooksville	69	Surry 189	
Castine	81	Other 286	

We cut our deficit in three ways: with the support of our town governments, by individual donations to our annual appeal, and by using unpaid volunteer board members to accomplish many tasks. This year we are asking for \$24.75 per capita (from the 2020 census) for the operating budget (an increase of \$1.25) and \$8.00 (an increase of \$2.50) for the ambulance reserve fund. This is a total of \$32.75. We are scheduled for an ambulance purchase in 2027 to replace our oldest ambulance which by 2027 will have greater than 200,000 thousand miles on it. We were surprised a few months ago when our vendor notified us that the cost has increased significantly due to inflation, materials costs and labor costs. We experienced an 18% increase with our 2022 purchase. We are expecting at least a 45% increase for the 2027 purchase. This requires an increase in the ambulance replacement fund contribution from the towns with the 2025 budget.

Even though we have returned to pre-COVID staffing levels, we need more Staff and we must keep the people that we have. We must pay our people what they are worth if we are to keep them. Potential new Staff must balance their remarkable dedication to an essential calling with their need to feed their families, pay for heating and keep a roof over their heads. This year's requested increase in operating funds will support staff compensation.

Staff and ambulances are the visible aspects of PAC, but community loyalty and the funds provided by the towns are its lifeblood. Our annual appeal to the public provides an essential and remarkably consistent source of support, but close the remaining gap we have no choice but to rely on the good will of Town governments and the generosity of their taxpayers to understand the invaluable role played by the Peninsula Ambulance Corps.

Thank you for your support.

The Management, Staff and Board of the Peninsula Ambulance Corps



Scott A. Kane Sheriff William R. Birch Chief Deputy

Hancock County Sheriff's Office 50 State Street, Suite 10 Ellsworth, Maine 04605 (207) 667-7575 Fax (207) 667-7516

#### TO THE RESIDENTS OF BLUE HILL, MAINE

#### **GREETINGS**,

I am pleased to provide you with a summary of the events our Sheriff's Department was involved within your town of Blue Hill for the year 2024. Although most incidents were as a result of citizens from your town calling for assistance or to report a crime, some, such as the service of subpoenas, and protection orders were initiated by our office. Also remember this summary only reports those incidents we were involved in and does not include any activity by the Maine State Police.

Nature of Incident	Total Incidents	Nature of Incident	Total Incidents
911 Call	111	Person with Mental Illness	18
911 Hang up Call	L L	Missing Person ALL	2
Abandoned Vehicle	5	Motor Vehicle Complaint	61
Assist Law Enforcement	9	Noise Complaint	1
Assist Other	6	All Court Paperwork	17
Alarm	81	Intoxicated Person	i
Animal Problem	5	Juvenile Problem	1
Assault	5	Lost Property	1
Attended Death	4	Medical Emergency	5
Complaints with ATV's	1	Parking Violation/Obstructing	l
Bail Check	2	Traffic Accident w/ Damage	125
Burglary	3	Traffic Accident, w/ Injuries	14
Check well being	33	Property Damage, Non Vandalism	1
Child Abuse or Neglect	1	Public Service Contact	7
Citizen Requested Assistance	9	Public Relations - Talk or Lec	I
Neighborhood Dispute	1	Search Warrant	1

Civil Problem	13	Property/Business Check	9
Directed Patrol	2	Any Special Detail	2
Disabled/Stranded Motorist	6	Suspicious Person/Veh/Incident	34
Disorderly Conduct	11	Theft	9
Domestic Call	13	Threatening	6
Drug Paraphernalia	1	Traffic Control	1
Drug Take back	1	Road Hazards (Sign/Signal/Debr	7
DUI Alcohol or Drugs	3	Traffic Violation	3
Escort	1	Trespassing	15
Trees in the Power Lines	ł	Unattended Death	4
Vehicle Fire	1	Criminal Mischief/Damage	6
Fireworks Violation	1	Vehicle off road	6
Found Property	6	Bail Violation	2
Fraud	8	Violation of Protection Order	3
Shots Fire, Shots Heard	11	Warrant Arrest	9
In Person/phone/text/internet	22	ATL Subject on a Warrant	5
Information Report	65	Total reported:	821

Respectfully Submitted,

South Q. Kane

Scott A. Kane Sheriff of Hancock County

### Town of Blue Hill 2024 Annual Shellfish Report

Recreation Licenses Sold		
Resident	13	
Non-Resident	6	
Senior Resident	8	
Senior Non-Resident	5	
Resident Month	0	
Nonresident Month	0	
Junior resident	3	
Junior Non-Resident	0	
Total:	35	

#### Commercial Licenses Sold

Resident	2
Non-Resident	3
Senior Resident	0
Senior Non-Resident	0
Junior resident	0
Junior Non-Resident	0
Total:	5

Respectively Submitted,

Town Clerk



Photo by Birgit Frind

### Tree Warden's Report 2024

A survey of elm trees in downtown Blue Hill, completed in early 2025, netted 157 American elms. The survey included all new plantings, like those in front of the library, as well as our heritage elms and any naturally regenerated elms. They range in size from 5" to 50" with many in the 20" to 30" DBH range.

As expected, Dutch Elm Disease was rampant in Blue Hill in the summer of 2024. Fortunately, the town had voted, that spring, to try to save the elms by injecting them with fungicides. We had two different tree service companies with two different products treating the elms. Small holes six inches apart were drilled all around the bases of the trees and the product was injected, under pressure, into the vascular system. The program was a resounding success. No tree that hadn't previously been infected with DED showed any sign of disease. All in all, about \$11,000 was spent on injections between the Town, GSA, and all the property owners who participated in the cost sharing program. Many property owners opted to pay the full cost of protecting their trees.

Many towns in Massachusetts and New Hampshire have lost all their ash trees to the Emerald Ash Borer over the last decade. EAB was in southern Maine last summer. It is likely that this scourge will come to Blue Hill. We have identified 71 significant ash trees in downtown Blue Hill. There are injections that have a track record of being successful against EAB. I think we need a task force to research products and vendors. I think we will need a concerted effort to keep our town from being denuded of ash trees.

We have about 15 new trees of various species coming this spring for the streets of Blue Hill. I'm always on the lookout for strong tree planters. A resume is not necessary. Call me.



Phil Norris

Photo by James Wootten




Photo by Lori Sitzabee

Descriptions	Number	Estimated cost	
Residential New	27	\$5,647,700.00	
Residential Remodeling	6	\$297,000.00	
Garage, Barn or Workshop	10	\$709,000.00	
Residential Solar	15	\$711,730.63	
East Blue Hill Library	1	\$350,000.00	
	Total	\$7,715,430.63	
Intent to Alter/Construct	51		
Subdivisions Permitted	3		
Plumbing Permits			
Internal	33		
Subsurface	31		

## 2024 Code Enforcement Report

Respectfully Submitted, Bryce Farnham, CEO



Photo by Bryce Emerson



STATE OF MAINE OFFICE OF THE GOVERNOR 1 STATE HOUSE STATION AUGUSTA, MAINE 04333-0001

Dear Maine Resident:

I have always been guided by the belief that to strengthen our state, we have to invest in our greatest asset: the people of Maine. With the support of the Legislature, my Administration has been investing in what people need to succeed, like job training, child care, health care, education, broadband, and housing.

We are seeing results — small businesses are expanding their operations; people are moving here to work and raise their families; and graduates are staying in Maine to pursue rewarding, life-long careers. These are all encouraging signs that are reflected in the strength of our economy. In fact, Maine has one of the best rates of economic growth in the nation.

That's good news, but I know that not everyone is feeling the benefits of our strong economy. The cost of living in Maine, as in much of America, is too high. The price of fuel, the cost of supplies, utilities and labor have driven up expenses for families across the country and impacted the budgets of towns, counties and nearly every state, including Maine.

I want everyone to benefit from the availability of good jobs, a good public education, and good health care in our state. That is why I have put forward a balanced budget proposal that proposes some savings and certain targeted revenue increases to maintain things we all support, like the state paying 55 percent of the cost of education and 5 percent municipal revenue sharing, to keep all these costs from being passed along to property taxpayers.

We have made good progress over the past six years to ensure that every person in Maine can find a good-paying job in a rewarding and stable career; go to the doctor when they feel sick because they have health insurance; and have the peace of mind that their children are safe at home and at school.

I look forward to working with communities and citizens across the state to solve problems, manage our finances, and keep our people healthy and safe.

Sincerely,

Janet T. Mills Governor



PHONE: (207) 287-3531 (Voice)

FAX: (207) 287-1034



#### HOUSE OF REPRESENTATIVES 2 STATE HOUSE STATION AUGUSTA, MAINE 04333-0002 (207) 287-1400 TTY: MAINE RELAY 711

Dear Blue Hill Neighbors:

It is an honor to have the opportunity to serve you again in the Maine House of Representatives. Over the next two years, I will be working hard as your advocate in Augusta to make life better for everyone in our district and in our state.

As of this writing, we have begun the first session of the  $132^{nd}$  Legislature. We have a lot of work ahead of us, which will include doing more to lower costs for Maine families, build an economy that works for everyone, increase access to housing and health care, and more. I'm looking forward to working with all of my colleagues to tackle these challenges head-on.

Our most significant priority will be crafting a two-year state budget, which will shape the direction of our state in the near future. I will be fighting to ensure that the budget includes policies that will provide relief and make it easier for more Maine families to build their lives here and make ends meet. Some of my other top goals for the budget include improving rural access to essential services and increasing affordable housing across Maine.

This session, I have again been appointed to serve on the Criminal Justice and Public Safety Committee, where we will continue our work on issues related to criminal law and procedure, supporting our first responders and keeping Mainers safe.

Please feel free to contact me if you ever need my help. My email is <u>nina.milliken@legislature.maine.gov</u>, and my phone number is (207) 412-8828. I also send out monthly e-newsletters that provide updates on our work at the State House and offer helpful information and resources. Please let me know if you would like to receive them.

I am grateful to be entrusted with this great responsibility, and I look forward to connecting with you over the next two years.

Sincerely,

Nina Milliken State Representative

District 16: Blue Hill, Brooksville, Castine, Sedgwick, Surry, Trenton

Nicole Grohoski Senator, District 7



P.O. Box 1732 Ellsworth, ME 04605

**THE MAINE SENATE** 132nd Legislature

January 3, 2025

Dear Friends and Residents of Blue Hill,

On December 4th, I was sworn in for another term as your State Senator to represent the 22 coastal communities of Senate District 7. I will continue to collaborate with my colleagues, regardless of party affiliation, to do the best work we can for all Mainers. For the next two years, I will continue to chair the Taxation Committee and serve on the Energy, Utilities, and Technology Committee.

In the 131st Legislature, recognizing the significant impact municipal property taxes have on many of our older neighbors, the Taxation Committee improved the Property Tax Fairness Credit (PTFC) for Mainers over 65. These changes are now in effect for 2024 state income taxes. The PTFC helps Mainers of any age afford to stay in their homes, whether they own or rent, so please review this credit when you file your 2024 income taxes. As the returning Senate chair, I will collaborate with my colleagues to provide additional property tax relief for Mainers across the district and state.

Also in the last Legislature, we increased our investments in roads, bridges, broadband, housing, and working waterfronts. After severe winter storms, my colleagues and I focused on storm preparedness and resilience. We streamlined coastal permitting requirements to allow structures to be rebuilt faster and stronger. We also allocated \$60 million to rebuild commercial working waterfront infrastructure, support other businesses adversely affected by the storms, and enhance the long-term resilience of public infrastructure.

We also made significant investments in education, which helps alleviate the pressure on municipalities to raise property taxes. We kept our promise to fully fund the state's share of K-12 public education, and we set aside \$30 million for the Education Stabilization Fund, in case there is a future economic downturn. We also increased wages for education technicians and school support staff to 125 percent and 115 percent of the state minimum wage, respectively, to improve employee retention.

Please contact me if I can be of any assistance with state government or if you have questions about the legislative process. I also share information via Facebook (<u>www.facebook.com/grohoskiformaine</u>) and Instagram (<u>@grohoskiformaine</u>) and send out periodic email newsletters; please let me know if you would like to be added to my mailing list. You can email me at <u>Nicole.Grohoski@legislature.maine.gov</u> or call the Senate office at (207) 287-1515.

I remain at your service, and I am honored to be your advocate in Augusta.

Sincerely,

ficele C. Grobali

Nicole Grohoski State Senator, District 7 Part of Hancock County and the Town of Isle au Haut

Washington Office 1710 Longworth House Office Building Washington, D.C. 20515 Phone: (202) 225-6306 Fax: (202) 225-2943 www.golden.house.gov



Committee on Armed Services Committee on Small Business

#### Jared Golden Congress of the United States 2nd District of Maine

Dear Friends,

I hope this letter finds you well. It's an honor to continue serving as your representative in Congress, and I take the responsibility very seriously. Thank you for the opportunity to share an update on the work I've been doing for the people of the Second Congressional District.

**Fisheries:** This spring, the Atlantic States Marine Fisheries Commission (ASMFC) announced a gauge increase for lobsters caught in the Gulf of Maine beginning in January 2025. Maine fishermen warned that this decision is founded on incomplete and inaccurate data. Additionally, this gauge increase could put Mainers at a competitive disadvantage to Canadian fishermen with looser regulations. That's why I sent a <u>letter</u> to the ASMFC urging them to delay their decision until they can evaluate data with fishermen, whose proactive stewardship provides invaluable insight. I have also submitted an amendment to this year's funding bill that would block federal funding from being used to implement and enforce a gauge increase. Because of these efforts, the ASFMC made the decision to delay the implementation of this new requirement. I'll always stand with Maine lobstermen against unfair, unnecessary regulations that threaten their livelihoods and industry.

Veterans: The first meeting I attended as an elected official was with a large group of veterans and the former Director of the Maine Bureau of Veterans Services. We discussed a lot, but one issue rose above the rest: how little was being done for Maine veterans who needed treatment for mental health issues or substance use. At the time, there were no in-patient treatment beds in Maine, so veterans had to wait for a bed to open up at an out-of-state facility. Fast forward 10 years, through unending red tape, and I'm delighted to report we just broke ground on a treatment facility at the Togus VA Medical Center in Augusta. This was the direct result of the tireless advocacy of veterans from across our state — this win is theirs.

**Postal Service:** This spring, the U.S. Postal Service (USPS) announced plans to consolidate and move some processing operations from the Eastern Maine Processing & Distribution Center in Hampden to Scarborough. This would have caused significant mail delivery delays that disproportionately harm rural communities. That's why I introduced the *Timely Mail Delivery* and *Postal Services Protection Act*, which would have halted this planned consolidation across the country. Following these efforts, the USPS announced they have scrapped their plan entirely.

While this is a win for Maine, it is also evidence that we cannot become complacent. That's why I recently introduced the bipartisan *Postmaster General Reform Act*, which would establish term limits for the United States Postal Service's (USPS) postmaster general and require nominations to be confirmed by the Senate.

Regardless of the year, one of my top priorities is ensuring I'm accessible to you. My staff and I can help navigate federal programs; find resources in Maine; and resolve issues with Medicare, Social Security, the VA, and other federal agencies and programs. We are here to help:

- Caribou Office: 7 Hatch Drive, Suite 230, Caribou, ME 04736. Phone: (207) 492-6009
- Lewiston Office: 179 Lisbon Street, Lewiston, ME 04240. Phone: (207) 241-6767
- Bangor Office: 6 State Street, Suite 101, Bangor, ME 04401. Phone: (207) 249-7400

I wish you a healthy and prosperous year to come.

Respectfully,

Jared & Golden

Jared Golden Member of Congress 6 State Street, Suite 101

6 State Street, Suite 101 Bangor, ME 04101 Phone: (207) 249-7400 7 Hatch Drive, Suite 230 Caribou, ME 04736 Phone: (207) 492-6009 179 Lisbon Street Lewiston, ME 04240 Phone: (207) 241-6767 SUSAN M. COLLINS

413 DIRKSEN SENATE OFFICE BUILDING WASHINGTON, DC 20510-1904 (202) 224-2523 (202) 224-2593 IFAX)



COMMITTEES

APPROPRIATIONS VICE CHAIR HEALTH, EDUCATION ABOR, AND PENSION

SELECT COMMITTEE

Dear Friends:

It is an honor to represent Maine in the United States Senate, and I welcome this opportunity to share several key accomplishments for our state from the previous year.

As Vice Chair of the Appropriations Committee, I have secured nearly \$580 million for 230 projects across all of Maine's 16 counties to promote job creation, workforce training, and economic development; expand access to health care; support law enforcement; improve public education and infrastructure; and protect our environment. As the new Congress begins, I am honored to be taking the helm of the Committee, the first Mainer to do so in nearly a century, and I remain committed to ensuring that federal spending produces real results for our state and nation.

Maine has the oldest average age in the country, which is why I have long prioritized health-focused legislative efforts. There were more than 1,860 health care bills introduced during the 118th Congress. Only 15 health care bills were signed into law, and I was a lead sponsor of five of them. These bills will enhance care for individuals with Alzheimer's, autism, and substance abuse issues through improved research funding, strengthened public health programs, and increased support for rural first responders.

Another important bill that I coauthored was the *Social Security Fairness Act*. Since 2003, when I led the first-ever Senate hearing on the Windfall Elimination Provision and the Government Pension Offset, I have sought to end these provisions of the *Social Security Act* that unfairly reduce the Social Security benefits that public employees or their spouses have earned. I am pleased to say that with the passage of my bill, the *Social Security Fairness Act*, in December, public sector retirees will now receive the full Social Security benefits they have earned.

When the Maine way of life was under threat, I was certain to defend the interests of our state. I worked to protect Maine's potato farmers when the Department of Agriculture tried to reclassify the potato from a vegetable to a grain. I thwarted efforts to consolidate USPS mail operations at the Hampden postal facility, which would have disrupted mail delivery throughout our state. I sounded the alarm with leaders at the FBI and Departments of State and Treasury on the spate of illicit marijuana growing operations that are destroying properties and providing refuge to foreign criminals in our state. Following damage to our working waterfronts after last winter's storms, I secured \$15 million to help fishing communities recover. I championed funding to support the Maine Air National Guard base, Bath Iron Works, and Portsmouth Naval Shipyard.

As of last December, I have cast more than 9,100 consecutive votes, continuing my record of never missing a roll-call vote since my Senate service began in 1997. My ranking as the most bipartisan Senator reflects Maine's tradition of working with a spirit of cooperation and respect.

My highest priority as a Senator is to ensure that Maine's needs are met. If ever I can be of assistance to you, please contact one of my state offices or visit my website at collins.senate.gov.

Sincerely,

Swan M Collins

Susan M. Collins United States Senator

24

www.collins.senate.gov

#### Blue Hill Heritage Trust

Blue Hill Heritage Trust's mission is, "to lead in conserving land, water, and wildlife habitat on the greater Blue Hill Peninsula. To teach and practice a stewardship ethic. To promote ecological, economic, and community health for this and future generations." Much of our work is future-focused, looking to protect and enhance the long-term health of both land and people, and Blue Hill Heritage Trust is committed to both conserving land in our towns and serving those communities.

In 2024 we conserved over 170 acres on the peninsula. About half of this was focused on habitat protection, with one project in Blue Hill and a second adjacent to our Wight's Pond focus area in Penobscot, while the other half prioritized recreational opportunities across the peninsula.

The habitat project in Blue Hill is a conservation easement, what we are calling our GSA Mitigation property protects a large piece of wetlands north of Penny's Preserve. Access to this land for now will be via Penny's Preserve as we extend our current trail system to encompass select portions of the new parcel. Our primary focus here is to keep this area wild for the animals and plants. As we see more development on the peninsula, these wild areas and the corridors that connect them will be increasingly important for protecting the rural character or our towns.

We want to thank all our Blue Hill supporters for being our partners in this work. We added 25.2 acres under easement in town this year. In 2024, the Trust voluntarily paid \$8,890 in real estate taxes to the town and a total of \$24,603 to all the towns in which we hold land.

We are looking forward to another great year in 2025 and hope to see many of you out enjoying the land and water.

With regards from all of us at BHHT,

George Fields Acting Executive Director

BLUE HILL HERITAGE TRUST



## Blue Hill Public Library - Municipal Report for 2024

Hello from the Blue Hill Public Library. 2024 is in the history books and it was a good chapter at BHPL. Below I'll share some information about library funding and usage for the year, but first, let's look at some highlights from the year.

At the beginning of the year, we entered into a new partnership with various libraries around Hancock County, the Hancock County Download Library. Together we are offering a more robust collection of digital magazines, audiobook and eBooks, as well as free access to the *New York Times* digital edition. BHPL offers free access to the *Wall Street Journal* as well. For more information, see our digital services page at <u>www.bhpl.net</u> (where you will also see the recently added Kanopy streaming movie service).

In February we hosted the first annual Groundhog Day Ball in the Adelaide Pearson Room, a new fundraiser for the library. In October we hosted a similar event, a dance with the *Damn, Girls!*, which was a fundraiser for both BHPL and the George Stevens Academy library.

We also made some building improvements; some noticeable, and some not. The bulletin board and water fountain area are much improved, with a new hot beverage bar that serves tea and good coffee to library patrons. We added more outdoor furniture and purchased a new portable stage for larger events in the Adelaide Pearson Room.

During the summer, we sponsored a contest to design a new library card, resulting in two new designs that have been very popular.

One of the best aspects of 2024 is that we sailed through the year with the same great staff. We are 15 regular, yearround staff members, including 4 full-time and 11 (at times more) part-time staff, for a full-time equivalent of 8.6 staff members.

#### **Library Funding**

The library's operating income comes from three main sources: municipal funding (now 14% of the total, most of which is from Blue Hill, with additional funds from Penobscot, Sedgwick and Surry), annual fundraising (39%, derived from events, the annual fund, etc.) and operating income (47%, primarily from the library's endowment funds). For 2025, the library's operating budget is \$825,794. This provides the peninsula with 55 hours of weekly business hours over 6 days.

Our active Friends of the Library group provides funding for a significant portion of the library's lectures, workshops, and other public events for all ages, as well as items and services not provided by the operating budget, including performances, movies, and other materials. While we think of these things as "extras," BHPL would be a very different library without their contributions. All told, the Friends gave more than \$35,000 to the library in 2024 and has already provided \$15,000 for 2025.



#### 2024 Activities

From a public services perspective, 2024 was very rewarding with the library providing more programs than our 2019pre-pandemic benchmark. We engaged a record-breaking 10,714 visitors with these programs, answered more reference and technology questions than ever before, and added more electronic resources to meet the growing demand.

Over our 301 service days the library:

- Loaned 95,161 physical and digital items (books, audiobooks, movies, etc.). Use of physical items in the library collection decreased by 13% compared to 2023 due to the decrease in Inter-Library Loan (ILL) usage resulting from the hiatus of the ILL van service from June to early September. Use of physical materials, not including the ILL data, actually increased in 2024 by 2.6%, and digital library use surged with a 35% increase over last year—both due to an increase in e-book usage as well as the addition of new services such as e-magazines and online access to the New York Times and Wall Street Journal.
- Answered 4,008 reference questions, 443 more than 2023 and over 1,600 more than the 2019 pre-covid level. Library staff also provided 3,932 technology help sessions to patrons, a 9% growth over 2023 and a 183% increase over the 2019 level. Questions are answered in-person, by phone and via email.
- Served 96,665 patrons; approximately equal with our 2023 visitor total. The additional number of patrons
  using virtual services is not measured; however, 618 people registered for new library accounts (cards).
- Hosted 18,851 WiFi sessions, a 20% growth from 2023's total, while use of the library computers (3,404) decreased by 15%.
- Sponsored 599 cultural programs that attracted 10,714 attendees. This attendance is roughly equal (+0.3%) to 2023's total and over 370 (+3.5%) more than the 2019 attendance figure.
- Community-sponsored events (meetings, etc. that take place at BHPL but are not hosted by the library) totaled 599, with an attendance estimate of 4,011. These events increased 12% and attendance increased 28% over 2023. The 599 total is 23% greater than the community usage pre-Covid in 2019.

It is our honor to provide the community with professional library services, particularly in this day and age when such services are decreasing in many parts of the country. Thanks to our diverse funding model, this is accomplished with minimal impact on taxpayers and, we hope, maximum benefit to the entire Blue Hill Peninsula.

We encourage you to take full advantage of the library's many services. For more information, please see our website, <u>www.bhpl.net</u>, or reach out anytime.

We end this report with a public "thank you" to Marcia Schatz, who sadly passed in June of 2024. Marcia served the library ably for years, both as a Trustee and later as Library Director, and was one of the major forces behind the renovations and expansions of 1999-2001. The library is much improved because of her thoughtful stewardship.

Respectfully submitted,

Rich Boulet Library Director



February 17, 2025

Dear Blue Hill Community,

On behalf of Blue Hill Consolidated School, I want to express our ongoing appreciation for the support from the town. Your commitment to education allows us to provide high-quality instruction and maintain a strong learning environment for all students.

This year, we are proud to share that Blue Hill Consolidated School has been ranked #3 in the state of Maine by U.S. News & World Report. A strong majority of our students scored at or above proficiency in both math and reading. Our school continues to outperform state averages, a testament to the dedication of our students, staff, families and community support.

As I continue through my third year as principal, I am encouraged by the progress we are making. Our systems and structures are in place, and we are seeing consistent improvement in student performance. The English Language Arts curriculum we implemented two years ago is yielding strong results, reflected in our Aimsweb and NWEA scores. This year, not only are we maintaining high achievement levels, but we are also seeing measurable growth among our highest-achieving students. This success is a direct result of our dedicated faculty and a well-structured Multi-Tiered System of Supports (MTSS) that ensures all students receive the resources they need to succeed.

The development of this year's budget has been a collaborative effort between the school board, administration, and staff, ensuring that it aligns with the values and priorities of the BHCS community. This process highlights our shared commitment to providing the best educational opportunities for our students. We are fortunate to have a team that works together to make thoughtful, transparent, financial decisions and a community that consistently supports our mission.

We are grateful for the trust and investment this community places in our school. Your support allows us to continue building a strong academic program that benefits every student. Thank you for being a vital part of our success.

Sincerely,

Daniel Ormsby Principal, Blue Hill Consolidated School



Dear Town Residents,

I am honored to submit to you this report on behalf of George Stevens Academy. In my short time here as Head of School, I have come to see firsthand why this institution is so important to our community members and vital for the long-term success of many of the young people on this peninsula.

Our small but mighty school is filled with an outstanding student body of emerging scholars, student-athletes, thespians, and our community's future leaders. Our faculty and staff are caring and capable professionals, and our Board of Trustees is dedicated to building a robust future for our school that is steeped in tradition. Along with these wonderful members of our school, we are so fortunate and grateful to have so many community supporters, engaged alumni, and friends. It truly "takes a village."

At the writing of this report, our enrollment stands at 230 students. This includes the following breakdown of students from each municipality: 92 from Blue Hill, 15 from Brooklin, 26 from Brooksville, 11 from Castine, 1 from Hancock, 4 from Orland, 17 from Penobscot, 29 from Sedgwick, 33 from Surry, and 2 boarding students living with host families.

This year, GSA continues to prioritize academic innovation and hands-on learning. We are continuing the long-standing tradition of the Independent Study and Internship Program (ISIP), requiring juniors and seniors to engage in independent, interest-driven projects. This initiative, taking place during the two weeks following February vacation, concludes with a community-wide exhibition showcasing student work. Aside from this program, students at GSA are able to complete year-long mentorship experiences with local professionals and experts in their respective fields. This allows students to gain real-world experience and earn school credit in a hands-on approach.

Being a comprehensive school, GSA offers a wide array of courses and enrichment activities. Students can participate in courses in the creative, visual, and performing arts, in advanced mathematics, psychology, forensics, and many many more.

This fall, our campus has been alive with events that build school spirit and connect students, families, and neighbors. From Spirit Week festivities and athletic events to student dances and the GSA Theater Team's sold-out production of *And Then There Were None*, these moments remind us of the joy and unity a school community can create. Our musicians have also played a key role in local events, enriching the cultural fabric of our peninsula.

Campus improvements have been a focus this year. A deep clean of our facilities, complemented by ongoing maintenance and upkeep projects, along with an invigorated attention to aesthetics, will help to ensure that GSA remains a welcoming environment that is conducive to teaching and learning.

We are also excited about the progress of our capital campaign with the Gateway Project coming closer to fruition. Once complete, this project will enhance our campus's accessibility, functionality, and attractiveness for years to come.

After several challenging financial years, GSA is on firmer ground. We closed the 2024 fiscal year with a small net surplus and are hoping to replicate this for the current fiscal cycle. This achievement reflects responsible budgeting, close financial tracking, and is possible through the support of our many constituents.

Looking ahead, we will begin a listening tour across the peninsula's seven sending towns. These meetings will provide an opportunity for community members to share their thoughts on GSA's mission, programs, and future direction. Input gathered from these sessions will guide a strategic action plan that addresses academics, facilities, and finances while reinforcing GSA's role as a cornerstone of the peninsula.

George Stevens Academy remains committed to the success and well-being of every student who walks through our doors. I am deeply grateful for the steadfast support of our sending towns, families, alumni and friends, whose partnerships ensure GSA's bright future. As we continue to serve the students of this peninsula, we invite all of you to be involved and share in the journey of preparing the next generation of leaders, innovators, and community members.

Respectfully submitted,

Dan Welch Head of School George Stevens Academy

## George Stevens Academy Financial Summary

Fiscal Year 2023 - 2024

#### Revenues

Tuition & IVF	3,463,356
Supplemental Tuition	414,407
Special Ed Reimbursement	406,352
GSA Fund (unrestricted & restricted)	823,578
Endowment Draw	470,746
Other Revenue	309,117
Total Revenue	5,887,556

#### Expenses

Salaries & Wages	2,777,895
Benefits	723,781
Departmental/Professional Services	425,164
Physical Plant/Occupancy Costs	396,974
Scholarship Expenses (Post-Secondary)	160,172
Technology Expense	116,614
Insurances Expense	300,558
Other Expenses	661,571
Total Expenses	5,562,729

Net from Operating per Audit 6/30/2024	324,827
Investment Returns	739,435
Total Operating Surplus per Audit 6/30/2024	1,064,262

#### Adjustments for Non-Operating Revenues

Investment Returns & Gains on sale of assets not	(565,121)
available for Operating	
Permanently Restricted Revenue	(26,553)
Temporarily Restrcited Revenue - amounts to be	
expended in subsequent years	(386,408)
Net Operating Surplus - available for Operating	86,180

## School Union #93

Blue Hill • Brooksville • Castine • Penobscot • Surry

February 14, 2025

Dear Blue Hill Community,

First and foremost, I want to express my gratitude for your ongoing support during my tenure as Superintendent of Schools for School Union #93. It has been a privilege to work with the Town of Blue Hill and witness the remarkable progress at Blue Hill Consolidated School this year.

#### School Highlights

BHCS remains the largest school in our district, with stable enrollment numbers. As of October 2024, 256 students were enrolled in Pre-K through Grade 8, aligning with our recent annual average of 255 students. Additionally, the Blue Hill School Department currently supports 128 high school students across 10 area schools, with 91 of those students attending George Stevens Academy.

Academically, BHCS continues to excel. I am pleased to report that our students consistently perform well above the state average in both Reading and Mathematics, making BHCS one of the strongest schools in School Union #93. This success is a testament to the dedication of our educators, staff, and leadership.

Under the outstanding leadership of Principal Daniel Ormsby, our teachers and support staff work tirelessly to provide a high-quality education that challenges and supports every student. BHCS is also recognized for having one of the premier *Multi-Tiered Systems of Support (MTSS)* teams in Maine. This team of educators plays a vital role in meeting the diverse learning needs of all students, including those identified as Gifted and Talented, further enriching our academic programs.

#### **Budget & Financial Planning**

The Blue Hill School Committee has carefully developed a budget for FY 2026, reflecting a 5.12% increase (\$384,097.84) over last year's budget. This increase primarily addresses rising Special Education costs and necessary salary and benefit adjustments for our dedicated staff. Key highlights include:

- Continued investment in resources to support high-quality instruction.
- Allocating \$25,000 to the Capital Improvement Reserve Account, \$25,000 to the Special Education Reserve Account, and \$5,000 to the Technology Reserve Account to ensure financial preparedness for future facility improvements, special education needs, and central office technology upgrades.
- A warrant article for \$390,000 to repair the bridge retaining wall in the school parking lot. While a temporary fix has
  ensured safety, a long-term solution is essential for maintaining access to the school.

Your support is crucial in sustaining the success of BHCS and ensuring a bright future for our students. I encourage all community members to participate in the upcoming Blue Hill Town Meeting and appreciate your thoughtful consideration of this budget.

Thank you for your continued partnership in education.

Respectfully submitted,

Der Mit-

Derek Perkins Superintendent of Schools

P.O. Box 630 • 20 Hinckley Ridge Road • Blue Hill, Maine 04614 • Phone: (207) 374-9927 • Fax: (207) 374-2951 • www.schoolunion93.org

#### 2024

## Town Administrator Letter & Road Commissioner Report

Dear Blue Hill Residents,

2024 was a busy year for our town. We welcomed some new faces into the Town Office and said farewell to others.

Dennis Robertson, Harbor Master for over twenty years, resigned, opening the door for Nicholas Niehoff to step into this role.

Denny - Thank you for all of your years of service as both the Harbor Master and Fire Chief prior to that. Over forty combined years of service is extraordinary!

Matthew Dennison, Fire Chief, also elected to resign, and in so doing, passed the torch to Assistant Fire Chief, John Chapman, who was appointed as the new Fire Chief in August.

Matthew - The Town would also like to thank you for your eight years of service, and for helping to protect Blue Hill.

We have a full dedicated crew of employees who work for both the Town and the Blue Hill / Surry Transfer Station. I would like to thank them for their efforts and enthusiasm while we continue making changes to our policies and procedures in order to improve our residents' experience while simultaneously conducting Town business.

Thank you, Sarah, Bryce, Michael, Dana, Lori, Morgan, Hunter, Mike, Kole, John and Amanda.

In 2024, it was impressive seeing the number of residents who dedicated their time as volunteers for the Blue Hill community.

Some examples include:

- The Comprehensive Plan Committee, who spent countless hours and completed an updated Comprehensive Plan that was approved by the state, and if approved by the residents, will help guide the future of Blue Hill.
- The Climate Resilience Committee, who continue to stay on top of current events and possible grant opportunities as they watch for environmental threats to roads and the coastline in Blue Hill.
- A volunteer group, which formed following the April Town Meeting to address concerns from residents regarding the proposed Healthy Ecosystem Ordinance, put together a revised version of said Ordinance for Town vote in April.

I am starting to believe that the talk of a new fire station is following me around. This was a hot topic for years in my last town, and here it is again. While there has been discussion nothing has come to fruition yet. From my experience, this tends to be a long process.

Before I mention some of the noteworthy road projects that are on the horizon,

I must say that the Mountain Road reconstruction project that happened this past summer went better than any of the road projects that I have seen. Vaughn Thibodeau was even able to grant several school groups access so they could hike the mountain while the road was under construction.

Completed 2024 Road Work:

- Parker Point Road 1.6 miles of reclaiming and repaving, culvert replacements, and a sidewalk extension from Main Street to the Library entrance.
- Tenny Hill sidewalk was widened and paved.
- Jay Carter Road A new layer of asphalt over last year's improvements to the dirt section.
- Kingdom Road The western end was paved to match the newly paved Penobscot portion.
- Stover Road Pavement was extended to West Toddy Lane, road was widened, and trees were removed with new substantial ditching.

Ben Adams, Select Board member, noted: "This year the Public Works Department continued to blossom. With the new lead person, Morgan Lawson, the Department has started to grow into what we all had hoped. Our goal this year is to add another full-time worker to this team and continue to do more in-house, both capturing savings and efficiency."

Projects for 2025 and beyond:

- Parker Point Road Sidewalk extension from the Town side of Parker Point to the old fountain parking lot.
- Woods Point Road The Town section will be overhauled.
- Stover Road A continuation to rebuild the dirt road to prepare for future paving.
- Turkey Farm Road Haley Ward will start the engineering as this will be the next road to be fully reconstructed.

In this unique role as a Town Administrator, I have five bosses that change frequently. I am not sure who will be elected to the Select Board in April, but I do know that Jim Dow has chosen not to run again. I have enjoyed the time that Jim and I have worked together, and I would like to thank him for the valuable historical information about Blue Hill that he has given me. And another thank you to the rest of the Board. Having a diverse group of people in charge gives me the opportunity to learn from each of you in different ways, which I appreciate.

It seems that 2025 will be as busy as 2024, which to me is a clear indication that the town is flourishing as it looks to the future. I look forward to the challenges that this position brings and look forward to meeting and working with more Blue Hill residents throughout the coming year.

Julie Atwell, Town Administrator & Road Commissioner

#### Blue Hill Balance Sheet - Governmental Funds

12/31/2024

(Pre-Audit)

	Total
ASSETS Cash and Cash Equivalents Accounts Receivable (net of allowance for uncollectables) Taxes, Liens. Other Prepaid Items TOTAL ASSETS	9,721,736 162,430 800,872 7,393 10,692,432
LIABILITIES Accounts Payable Due to Other Governments / Funds TOTAL LIABILITIES	5,523 4,674,229 4,679,752
DEFERRED INFLOWS OF RESOURCES Prepaid Taxes Deferred tax revenues TOTAL DEFERRED INFLOWS OF RESOURCES	29,817 <u>196,018</u> 225,835
FUND BALANCES Nonspendable Restricted Committed Assigned Unnassigned TOTAL FUND BALANCES	151,482 1,777,410 1,770,525 1,187,231 900,198 5,786,845

TOATL LIABILITIES, DEFERRED INFLOWS OF RESOURCES AND FUND BALANCES

10,692,432



Photo by Bryce Emerson

	<b>Expense</b> e-Audit)	e Report - 12/31,	/2024
Expenditures			
Education School Payroll School Expenses GSA Supplemental	4,667,209 3,670,202 162,397		
Article 24 Town Administrator - Wages Town Office - Wages PR Tax & Benefits (All Employees) Town Office-Operations Assessor's Agents / Tax Assessment / Collection Treasury-Audit, Payroll, Fees, Memberships Insurance (Liability/P&C/Unemployment / WC) Other(Tech/Recruitment/Celebrations) General Assistance Total	105,000 145,008 110,389 31,107 48,345 18,223 47,842 30,197 4,441 540,553	Appropriated Excess to Fund Balance	617,100 76,547
Article 25 Discretionary	282	Appropriated Excess to Remain in Reser	5,060 rve 4,778
Article 26 Sewer Extension (2011) - Sanitation 2015 Refinance - General Gov 2012 Bridge - Highway Mountain Road - Highway (2024) WWTP - Sanitation Total	102,394 90,822 15,412 18,001 - 226,629	Appropriated Excess to Fund Balance	250,100 23,471
Article 27 Fire Department / Forest Fire / Civil Emergency Total	91,574 91,574	Appropriated Excess to Fund Balance	94,300 2,726
Article 28 Fire Department Equip. Reserve Fire Department Relocation Planning Total	100,000 50,000 150,000	Appropriated To FD Equipment Reserve Fire Relocation Reserve Expenditures Excess to Remain in Relocation Reserve	150,000 100,000 16,000 34,000
Article 29 Code Enforcement-Wages Code Enforcement-Other Animal Control 911 Signs Street Lights Law Enforcement/Other Total	62,159 1,167 4,110 4,793 7,921 7,675 87,825	Appropriated Excess to Fund Balance	93,600 5,775

Article 30 Town Hall Operations Town Hall Utilities Town Hall Maintenance (minor) Total	2,154 16,227 16,877 35,259	Appropriated Excess to Fund Balance	55,000 19,741
Article 31 Town Hall Major Maintenance Town Hall Improvement-Generator Town Hall Improvement-Heat Pumps Stavola Building Repairs Total	13,936 1,003 15,450 - 30,388	Appropriated Excess to Fund Balance	85,000 54,612
Article 32 Highway Wages & PR Tax Sidewalks Road Maintenance Snow Removal Contractors Salt Sand Shed (Utilities/Port-a-potty/other) Winter Sand / Salt / Salt/Sand Mixing Advertising/ Supplies /Other Total	2,227 16,864 630,006 292,461 4,615 85,623 1,208 1,033,003	Appropriated Excess to Fund Balance	1,186,500 153,497
Article 33 Highway Road Improvement Total	2,204,415 2,204,415	Appropriated Excess to Fund Balance	2,360,000 155,585
Article 34 Wages & PR Tax (Harbor Master / Shellfish W Maintenance/Replacement / Operations Other Total	arden) 11,519 8,895 10,499 30,912	Appropriated Excess to Marine Resources Reserv	36,400 /e 5,488
Article 35 Capital Investment (Wharf Repairs/ Replaceme Float Replacement Total	ent) 40,452 55,112 95,564	Appropriated Excess to be used for Float Replacements (Through 12/31/2025)	122,000 26,436
Article 36 Public Works Wages Operations Equipment - CAT Backhoe Loader Total	85,887 19,373 36,062 141,322	Appropriated Excess to Fund Balance	149,200 7,878
Article 37 PW Capital Equipment Total	2,690 2,690	Appropriated Excess to Fund Balance	15,000 12,310
Article 38 Operations Street Trees	6,984 27,450		

Rec. Programs Playground Parks & Fields Total	6,793 273 - 41,500	Appropriated 41,500 Excess to Parks & Rec. Reserve -
Article 39 Cemeteries Total	28,000 28,000	Appropriated 28,000 Excess to Fund Balance -
Article 40 Solid Waste (Transfer Station) Total	335,000 335,000	Appropriated 335,000 Excess to Fund Balance -
Article 41 Septic Disposal Total	252,104 8,430 260,534	Appropriated 290,300 Excess to Fund Balance 29,766
Article 42 Select Boardcompensation Select Boardoperations Planning Board Total	20,184 13,640 3,250 37,074	Appropriated 40,000 Excess to Fund Balance 2,926
Article 43 Unanticipated expenses/overdrafts Total	31,946	Appropriated 50,000 Excess to Fund Balance 18,054
Article 44 Abatements Total	9,886 9,886	Appropriated 10,000 Excess to Fund Balance 114
Article 45 Town Property Surveys Total	-	Appropriated 10,000 Excess to Fund Balance 10,000
Articles 46-60 Third-party donations Total	233,301 233,301	Appropriated 233,301 Excess to Fund Balance -
Mandatory payments County Tax Total	449,218 449,218	No appropriation required 449,218 Excess to Fund Balance -
Prior year appropriation (2023 Article 63) Real Estate Revaluation 17,900 Total	71,600 71,600	Appropriated 89,500 Excess to be used for Revaluations (Through 12/31/2025)
Prior year appropriation (2023 Article 60) WWTP Project (2023) - Sanitation 5,952,895	172,201	Appropriated 6,125,096 Excess to be used for WWTP Project
Total	172,201	(Through 12/31/2025)

Prior year appropriation (2023 Article 64) Comprehensive Plan Total	18,361 18,361	Appropriated Excess to Fund Balance (Through 12/31/2024)	50,000 31,639
Prior year approval (2021 Article 11) Climate Vuln. Assessment Total	120,000 120,000	Authorizes SB to accept gift grants and expend for the p given or granted	

# Treasurer's Report - 12/31/2024 (Pre-Audit)

Checking Account Balance 1/1/2024	6,257,821
Sources of Funds	
Property Taxes	9,545,027
Payment in Lieu of Taxes	500
rayment in Lieu of Taxes	500
Education	
Other School Funds / Receipts	1,876,217
Total Education	1,876,217
Highway Department Revenues	
Auto Excise Taxes	742,424
Local Road Assistance Program	57,308
Total Highway Department Revenues	799,732
Intergovernmental	
State Revenue Sharing	310,200
Homestead Reimbursement	155,248
Tree Growth Reimbursement	54,073
Veterans Exemption Reimb.	933
BETE Reimb.	402
General Assistance Reimb.	3,509
Reimbursement for Administrative Services	56,850
Total Intergovernmental	581,215
Wastewater Treatment Revenues	
Sewer Fees	339,684
Interest on Liens & Past Due Fees	7,031
Total Wastewater Treatment Revenues	346,715
Town Office Revenues	24,261
Iown Onice Revenues	24,201
Marine Resources Revenues	
Marine Resource Fees (Mooring/Dinghy Permits)	27,105
Boat Excise Taxes	9,009
Shellfish (Clam License)	914
Total Marine Resources Revenues	37,028
Code Enforcement Revenues (Code & Plumbing)	16,177

Interest Income	256,066
Rental Income	
Fire House Rental (Ambulance Bay)	14,853
Water Street (Stavola Building)	6,000
Town Hall Rental (NST)	4,000
Total Rental Income	24,853
Cemetery Revenues (Lot Sale / Donation)	7,000
Animal Control Revenues (Dog Licenses)	577
Other Income	
Cable Franchise Fee	4,850
Lien Cost Recoveries	3,161
All Other / Loan & Grant Proceeds	53,306
Total Other Income	61,317
Total Revenues	13,576,686
Total Warrants	18,857,895
Checking Account Balance 12/31/2024 General Checking Account Balance does not include investments or other accounts of over 5.6 million.	976,612

### **Tax Collector/Clerk Report**

#### Tax Collector Report (as of 12/31/2024)

2024 Commitment F	igure		2024 Uncollected Ta	xes
Real Estate (Valuation)	1	,089,917,700	Real Estate	\$ 621,401
Personal Property (Value	uation)	941,800	Personal Property	\$ 1,131
Mil Rate	х	0.008750		
Total Commitment	\$	9,545,020	<b>Total Uncollected</b>	\$ 622,532
2024 Excise Tax Coll	ected		Pre-Paid 2025 Taxes	<u>}</u>
Motor Vehicle	\$	742,424		\$ 29,817
Boat	\$	9,009		

Town Clerk Report (as of 12/31/2024)

<b>Births Recorded in 2024</b>		<b>Deaths Recorded in 2024</b>		
Resident	18	Resident	33	
Non-Resident	1	Non-Resident	22	
<u>Marriages Record</u> Total	<b>ded in 2024</b> 26	<u>Dogs Licensed in</u> Total	<u>2024</u> 203	

Respectfully Submitted, Tax Collector | Town Clerk




Photo by James Wootten

#### Personal Property Taxes and Balances Due as of 12/31/2024

OWNER	MACHINERY	ORIGINAL TAX DUE	CURRENT DUE
ADT LLC	4,600.00	-	-
AT&T MOBILITY LLC	77,600.00	679.00	700.12
BLUE HILL SUBWAY #21922	20,700.00	181.13	1,998.16
CANON FINANCIAL SERVICES,	900.00	7.88	8.13
CATALINA MARKETING CORP.	2,800.00	24.50	25.26
CIANBRO EQUIPMENT, LLC	52,600.00	-	3.13
COCA-COLA BEVERAGES	8,600.00	75.25	-
CONSOLIDATED	-	90.13	0.10
DE LAGE LANDEN FINANCIAL	2,900.00	-	-
DIRECTV, LLC	-	27.13	-
DISH NETWORK, LLC	-	15.75	16.24
FEDERAL EXPRESS CORPORATION	600.00	-	-
FIFTH THIRD BANK, NA	2,800.00	24.50	25.26
FIRST DATA MERCHANT	-	16.63	-
GETCHELL BROS INC	3,000.00	26.25	112.12
GRAYHAWK LEASING, LLC	12,300.00	107.63	110.98
HALLMARK MARKETING	-	32.38	33.39
HUGHES NETWORK SYSTEMS LLC	-	6.13	6.32
INTERFACE SECURITY SYSTEMS	1,500.00	13.13	0.04
LEAF CAPITAL FUNDING, LLC	-	-	-
MAINE RSA #4 INC	12,100.00	105.88	-
NPRTO NORTH-EAST, LLC	-	15.75	-
PITNEY BOWES GLOBAL FINAN	1,800.00	-	-
REDBOX AUTOMATED RETAIL LLC	-	27.13	27.97
RICOH USA, INC.	-	-	-
SCIENTIFIC GAMES INC	2,500.00	21.88	-
TIME WARNER CABLE	575,400.00	5,034.75	-
U.S. BANK NATIONAL	2,000.00	-	Overpaid
WABASHA LEASING, LLC	8,900.00	77.88	-
WALGREEN EASTERN CO., INC.	33,700.00	1,561.00	-
WILLIAM SCOTMAN INC	7,900.00	69.13	-
XEROX FINANCIAL SERVICES, LLC	14,500.00	-	-
	-	-	-

## Real Property Taxes and Balances Due as of 12/31/2024

OWNER	ACRES	LAND VALUE	BUILDING	EXEMPT	ORIGINAL	CURRENT DUE
1 CURTIS COVE ROAD LLC	1	304,600	239,100	-	4,757	-
142 MAIN STREET, LLC	0	195,300	256,200	-	3,951	1
147 ELLSWORTH RD, LLC	1	104,900	164,800	-	2,360	-
20 MILE LLC	0	115,400	5,500	-	1,058	-
23 TROUBLES LLC	3	72,500	198,500	-	2,371	5
40 MAIN STREET, LLC	0	159,000	389,800	-	4,802	-
40/15 INC.\	2	121,500	284,000	-	3,548	-
578 PLEASANT ST. LLC	47	190,400	1,049,600	-	10,850	10,770
578 PLEASANT ST., LLC	27	167,100	232,100	-	3,493	3,602
807 MORGAN BAY ROAD REALTY	9	130,100	132,500	-	2,298	-
TRUST						
82 SOUTH STREET, LLC	2	260,000	433,000	-	6,064	-
93 PARKER LANE, LLC	1	810,000	910,900	-	15,058	-
ACADIAN TRAILHEAD, LLC	30	33,800	-	-	296	-
ADAMS LANDSCAPING, LLC	2	18,300	-	-	160	-
ADAMS, BENJAMIN W	100	86,300	-	-	755	-
ADAMS, BENJAMIN W	120	39,000	-	-	341	-
ADAMS, BENJAMIN W	13	65,800	-	-	576	-
ADAMS, BRITTANY	31	130,000	670,000	25,000	6,781	-
ADAMS, BRITTANY G	7	59,500	•	-	521	-
ADVANTA IRA SERVICES, LLC	0	53,800	142,800	-	1,720	-
ADVANTA IRA SERVICES, LLC.	1	61,600	-	-	539	-
AERIE MAINE, LLC	3	478,000	255,100	-	6,415	-
AERIE REALTY, LLC	3	1,021,500	239,500	-	11,034	-
AKER, MICHAEL	12	109,000	398,500	25,000	4,222	-
AKER, MICHAEL	5	54,500	-	-	477	-
AKER, MICHAEL	1	120,200	476,300	-	5,219	-
ALAN H. BIRK TRUST AGREEMENT	2	379,000	431,100	-	7,088	-
DATED 11/22/1999 (1/2 INT) ALBAUM, MICHAEL N	1	507 700	339,400		8,200	
ALCOTT, HENRY	2	597,700 779,800	336,300		9,766	
ALCOTT, HENRY S	47	116,800	-	-	1,022	
ALCOTT, LEVERETT	47	116,800			1,022	
ALEKSEEVA, NATALIA	4	441,500	1,295,100	-	15,195	-
ALEKSEEVA, NATALIA	16	900	-		8	-
ALEXANDER, SANDRA	24	185,600	8,900	25,000	1,483	3,047
ALEXANDRA DAUGHERTY REVOCABLE	3	1,235,200	352,300	-	13,891	-
TRUST		.,,	,		,	
ALLEN, B HEYWARD JR	4	1,179,000	1,117,300	-	20,093	-
ALLEN, DAVID C	4	72,300	247,900	25,000	2,583	-
ALLEN, DONALD R	5	147,700	134,700	25,000	2,252	-
ALLEN, ELIZABETH C	1	182,400	328,400	25,000	4,251	2,195
ALLEN, ERIC W	15	2,200	-	-	19	-
ALLEN, ERIC W & JOAN C LIVING	16	2,500	9,700	-	107	-
TRUST						
ALLEN, GREGORY G.	13	90,900	-	-	795	820
ALLEN, JEFFREY & TINA 1/2INT	90	16,200	-	-	142	-
ALLEN, JEFFREY S	1	182,700	459,900	25,000	5,404	-
ALLEN, JEFFREY S. & TINA M.	3	552,600	173,100	-	6,350	-
ALLEN, JOHN & PAUL & ERIC &	569	27,600	-	-	242	-
SPENCER & THOMAS						
ALLEN, JOHN, PAUL, ERIC, SPENCER &	20	600	-	-	5	-
THOMAS						
ALLEN, JOSHUA A	4	39,700	-	-	347	-

OWNER	ACRES	LAND VALUE	BUILDING	EXEMPT	ORIGINAL	CURRENT DUE
ALLEN, JOSHUA A	3	36,500	-	-	319	-
ALLEN, KERMIT	20	700	-	-	6	41
ALLEN, KERMIT	569	37,900	-	-	332	-
ALLEN, KERMIT	5	198,100	-	-	1,733	-
ALLEN, KERMIT JR. (TRUST) (1/2INT)	4	615,700	381,500	25,000	8,507	-
ALLEN, KERMIT JR. (TRUST) (1/2INT)	25	3,900	-	-	34	-
ALLEN, KERMIT JR. (TRUST) (1/2INT)	37	5,600	-	-	49	-
ALLEN, KERMIT SR	3	435,600	718,200	25,000	9,877	-
ALLEN, KERMIT SR	33	4,900	-	-	43	-
ALLEN, KERMIT SR	30	13,500	-	-	118	-
ALLEN, KERMIT,	38	6,000	-	-	53	-
ALLEN, LUCAS B	4	146,200	200,500	25,000	2,815	-
ALLEN, MARTIN	65	9,500	-	-	83	-
ALLEN, MARTIN	12	13,500	-	-	118	-
ALLEN, PAUL F	5	617,000	293,700	-	7,969	-
ALLEN, PAUL F	18	4,100	-	-	36	-
ALLEN, PAUL F	68	9,500	-	-	83	-
ALLEN, PAUL F	46	6,000	-	-	53	-
ALLEN, RONALD	1	120,000	204,500	25,000	2,621	-
ALLEN, ROY P. II	5	5,600	-	-	49	-
ALLEN, ROY P. II	44	44,600	-	-	390	-
ALLEN, ROY P. II	491	108,000	-	-	945	-
ALLEN, ROY P. II	50	56,300	-	-	493	-
	20	54,500	-	-	477	-
	2	194,000	326,000	25,000	4,331	-
	16	2,500	9,700	-	107	-
ALLEN, STEVE B	38	198,600	187,700	25,000	3,161	-
ALLEN, THOMAS DEAN	15	6,400	-	-	56	-
	7	101,500	128,700	25,000	1,796	-
ALLEN-GRAY, RUTH	0	71,000	181,700	-	2,211	- Overneid
ALLEN-GRAY, RUTH	20 569	200	-	-	2	Overpaid
ALLEN-GRAY, RUTH		10,300		-	90 270	-
ALTMAN, JOHN	5 15	43,300		-	379	391 869
ALTMAN, JOHN AMADO, DAVID P	4	71,300 702,900	25,000 757,500	- 25,000	843 12,560	215
AMADO, DAVID P AMATO, DANIELLE MARIE	13	396,200	390,500	- 25,000	6,884	-
AMATO, JOSEPH A	5	670,900	1,808,700		21,697	-
AMBROSE, JOEL E	1	85,600	246,800	25,000	2,690	
AMES, MICHAEL W	4	183,500	446,200	-	5,510	
ANDY, EMIL	- 3	4,800	-++0,200		42	
ANDY, EMIL	3	4,000	217,900	25,000	2,405	
ANDY, EMIL	3	3,600	-	-	32	-
ANNE PARKER CURTIS TRUST	1	16,100	-		141	-
ANNE PARKER CURTIS TRUST	1	114,900	182,700	25,000	2,385	-
ANTHONY, GEOFFREY	2	44,900	55,900	-	882	-
ANTHONY, GEOFFREY	0	127,200	439,300		4,957	-
ANTONELLI & RICH, LLC	7	101,500	416,100	-	4,529	-
ANTONITION, CATHERINE G	. 1	72,300	71,400	-	1,257	-
ANTONOVYCH FAMILY TRUST	5	122,300	288,000		3,590	-
ARHONTES-MARSHALL, LISA	1	84,900	302,800	25,000	3,174	-
ARNOLD, LYNN E	1	85,100	98,500	25,000	1,388	-
ARTICLE IV SUCCESSOR TRUST UNDER	24	2,521,200	402,600	-	25,583	-
THE PDM QPRT TRUST I AGREEMENT		,,	,		-,0	
ARTICLE IV SUCCESSOR TRUST UNDER	4	137,800	-	-	1,206	-
THE PDM QPRT TRUST I AGREEMENT		- ,			,	
ARTICLE IV SUCCESSOR TRUST UNDER	10	1,082,500	473,600	-	13,616	-
THE PDM QPRT TRUST II AGREEMENT						

OWNER	ACRES	LAND VALUE	BUILDING	EXEMPT	ORIGINAL	CURRENT DUE
ASHCROFT, MARILYN C	5	247,600	335,500	25,000	4,883	-
ASHE, YALE R	4	129,000	112,600	-	2,114	-
ASTBURY FAMILY, LLC	1	19,400	-	-	170	-
ASTBURY, BENJAMIN L	0	6,400	1,400	-	68	70
ASTBURY, CRYSTAL P	2	121,500	200,600	-	2,818	-
ASTBURY, DEREK V	2	72,200	85,800	25,000	1,164	-
ASTBURY, GLEN	30	186,300	385,400	25,000	4,784	-
ASTBURY, JANET	1	85,000	38,900	25,000	865	-
ASTBURY, JOSHUA R	2	113,900	364,100	-	4,183	-
ASTBURY, M. E. & SON, INC.	146	151,800	-	-	1,328	-
ASTBURY, M. E. & SONS, INC	5	121,700	257,000	-	3,314	-
ASTBURY, MARY	1	69,200	75,400	25,000	1,047	-
ASTBURY, MICHAEL	26	28,700	-	-	251	-
ASTBURY, MICHAEL	33	181,400	300,400	25,000	3,997	-
ASTBURY, MICHAEL	3	59,800	-	-	523	-
ASTBURY, MICHAEL A	190	159,000	-	-	1,391	-
ASTBURY, MICHAEL A	22	146,100	403,000	-	4,805	-
ASTBURY, MICHAEL A	4	21,600	-	-	189	-
ASTBURY, MICHAEL P	8	152,400	287,700	-	3,851	-
ASTBURY, TRAVIS E	5	77,000	135,000	25,000	1,636	-
ATHERTON, DORRANCE	3	90,200	61,000	25,000	1,104	-
ATHERTON, PAUL	1	105,000	138,900	31,000	1,863	-
ATICONSOLDATED, LLC	1	173,400	334,200	-	4,442	-
ATWOOD, ANN B	0	117,600	227,900	-	3,023	-
AUSTIN, CHRISTOPHER A	7	726,100	922,100	25,000	14,203	-
AUSTIN, CHRISTOPHER A	0	6,800	-	-	60	-
AUSTIN, CHRISTOPHER A	-	-	7,000	7,000	-	-
AUSTIN, SUSAN D TRUST	0	166,600	365,900	-	4,659	-
AWALT, JIMMIE W. REVOCABLE TRUST	179	258,900	271,300	25,000	4,421	Overpaid
B/T RIDGE-WAYE, LLC	23	67,600	-	-	592	-
B/T RIDGE-WAYE, LLC	30	45,700	-	-	400	-
BABSON & DUFFY	-	-	81,000	-	709	-
BACHELLER, THOMAS T	2	199,500	219,200	-	3,664	-
BACHELLER, THOMAS T	-	-	1,900	1,900	-	-
BACKES, JEAN F	2	137,500	239,500	-	3,299	-
BADGER'S LANE, LLC	6	149,500	282,300	-	3,778	-
BAGADUCE MUSIC LENDING LIBRARY	4	355,000	844,300	1,199,300	-	-
BAGANZ, KRISTIN	3	90,700	293,000	-	3,357	-
BAILEY, CHARLES	6	99,500	117,200	25,000	1,677	-
BAILEY, GEOFFREY & STRUEVER, LUCY	6	402,500	528,100	-	8,143	-
YORK (1/2INT)	0	50 500			40.4	
BAIRD-BARNEY, HEATHER	2	56,500	-	-	494	-
	1	119,100	138,200	25,000	2,033	-
	2	37,000	100.000	-	324	-
BAKER, DANFORD D BAKER, PETER W	2	121,800	128,900	31,000	1,922	-
BAKER, PETER W	0	77,500	-	-	678	-
BALDWIN, ANDREW	3	74,200	44,500	-	1,039 5,567	-
BALDWIN, ANDREW BALDWIN, CHARLES E	15 8	164,000	497,200	25,000		-
BALL DANIEL P	1	153,800 595,000	345,700 373,200	25,000	4,152	-
BALL, DANIEL PATRICK	1		28,900	-	8,472 742	-
BALL, WHITNEY S	2	55,900 105,200	20,300		921	-
BANNISTER, JOHN	13	14,600			128	-
BANNISTER, JOHN BANNISTER, JOHN	8	186,400	- 322,400	- 25,000	4,233	-
BANNISTER, JOHN BANNISTER, JOHN	4	78,200	- 522,400	- 25,000	4,233	-
BANNISTER, RICHARD	- 1	74,600	190,100	25,000	2,097	-
BANNISTER, RICHARD	4	9,900	58,100		2,097	-
	7	0,000	50,100		000	

OWNER	ACRES	LAND VALUE	BUILDING	EXEMPT	ORIGINAL	CURRENT DUE
BANNON, JAMES IV	6	100,600	100,300	25,000	1,539	11
BANNON, RAINETTE S	1	65,600	144,800	-	1,841	-
BANOS, MATTHEW SCOTT	2	88,000	542,700	-	5,519	-
BAR HARBOR BANK & TRUST	0	232,800	318,500	-	4,824	-
BAR HARBOR BANKING & TRUST	1	304,500	323,100	-	5,492	-
BARBEAU, GARY P	15	71,000	2,200	-	641	-
BARBEAU, GARY P	100	206,000	573,000	-	6,816	-
BARBEAU, GARY P	6	32,500	17,200	-	435	-
BARBEAU, GARY P	18	29,000	-	-	254	-
BARBEAU, GARY P	6	24,700	-	-	216	-
BARBEAU, GARY P	6	25,600	-	-	224	-
BARBEAU, GARY P	4	14,700	-	-	129	-
BARBEAU, GARY P	4	14,400	-	-	126	-
BARBEAU, GARY P	5	14,800	-	-	130	-
BARBEAU, GARY P	5	14,200	-	-	124	-
BARNES, KATHLEEN H. TRUSTEE	12	817,500	979,700	-	15,726	-
BARRETT, GERALD E	3	142,200	237,400	25,000	3,103	-
BARRETT, JOANNE L (TRUSTEE)	-	-	1,300	1,300	-	-
BARRETT, JOANNE L (TRUSTEE)	3	130,600	201,800	25,000	2,690	-
BARROWS, R NATHANIEL W	0	141,000	135,200	-	2,417	-
BARTON, WESLEY K	8	369,000	231,500	25,000	5,036	-
BARTON, WESLEY K	-	-	11,700	11,700	-	-
BASTIEN, KYLE	3	77,400	225,400	-	2,650	-
BATES, DONALD	5	96,900	216,800	25,000	2,526	-
BATES, HANNAH L	4	94,400	338,500	25,000	3,569	-
BATES, JOHN W	8	57,300	-	-	501	Overpaid
BATES, MARY JANE	10	50,400	-	-	441	Overpaid
BATES, MARY JANE	6	99,400	198,400	-	2,606	Overpaid
BATES, MARY JANE	34	51,000	-	-	446	-
BATES, NANCY P	5	49,000	-	-	429	-
BAUER, CHARLES W. Trustee	4	97,500	-	-	853	-
BAUER, F ROBERT	1	214,600	566,200	25,000	6,613	-
BAY SCHOOL	40	346,000	2,003,500	2,349,500	-	-
BEAIRD, JAMES P	3 5	89,600	311,800	-	3,512	-
BEAL, AIMEE		96,600	246,300	25,000	2,782	-
BEAL, CAROLE BEAL, KRISTINA ERICA	145 1	194,500 85,200	139,100 113,300	25,000 25,000	2,700	-
BEAL, NANETTE	7	79,900	-	- 25,000	1,518 699	- 720
BEAR RIDGE CORPORATION	, 1	121,200	211,100		2,908	720
BEARDSLEY, ANTHONY W	118	33,000	211,100	-	2,300	-
BEARDSLEY, ANTHONY W	111	29,400			257	
BEARDSWORTH, GERTRUDE	4	41,800	-		366	-
BEARDSWORTH, GERTRUDE	23	3,700	-	-	32	-
BEARDSWORTH, GERTRUDE	22	4,300	-	-	38	-
BEARDSWORTH, GERTRUDE	15	2,500	-	-	22	-
BEARDSWORTH, GERTRUDE A	290	45,000	-	-	394	-
BEARDSWORTH, JEFFERY	83	75,800	-	-	663	-
BEARDSWORTH, JEFFERY H	29	42,800	-	-	375	-
BEARDSWORTH, JEFFREY	11	64,400	-	-	564	-
BEARDSWORTH, JEFFREY	40	5,800	-	-	51	-
BEARDSWORTH, JEFFREY	177	175,600	542,700	-	6,285	-
BEARDSWORTH, SADIE HELAINE	8	102,800	369,600	-	4,134	-
BEARS, KRISTOPHER	11	64,600	30,800	-	835	861
BEBOUT, NICHOLE L	3	126,600	490,700	25,000	5,183	-
BEBOUT, NICHOLE L	0	141,000	238,600	-	3,322	3,425
BEBOUT, SHANNON	5	104,500	73,700		1,559	1,608
BECK, CHIORI S	61	111,500	74,900		1,631	-

OWNER	ACRES			EXEMPT		CURRENT DUE
BECTON JR., HENRY	1	1,300	-	-	5 0 4 1	-
	7	679,000	-	-	5,941	-
BECTON, JEAN C. 1995 NOMINEE TRUST	6	2,411,500	1,300,700	-	32,482	-
BECTON, JEAN R (1/2 INT)	11	83,300	-	-	729	-
BELL, MARK	6	82,700	262,800	25,000	2,804	-
BELL, SCOT	2	172,200	498,400	25,000	5,649	-
BENENSKY, MARTIN J	1	108,600	117,700	-	1,980	-
BENHAM, COURTNEY	1	305,600	1,651,400	-	17,124	-
BENHAM, JENNIFER C	2	155,200	-	-	1,358	-
BENNETT, JUSTIN M	2	122,100	283,400	-	3,548	-
BENSHEIMER, ERICH L	3	142,000	218,400	25,000	2,935	-
BENSHEIMER, HILDEGARD	1	77,800	322,600	-	3,504	-
BENSON, PETER C	0	49,000	-	-	429	-
BENSON, PETER C	4	332,500	288,800	-	5,436	-
BERGIN, JAMES	8	103,000	419,600	-	4,573	1
BERGIN, JAMES	11	191,000	505,200	31,000	5,821	1
BERGIN, JAMES F	1	42,800	-	-	375	-
BERKOWITZ, WARREN J	1	169,700	284,000	25,000	3,751	-
BERTRAND, DOUGLAS E	2	137,600	427,900	25,000	4,729	-
BEST, ELLEN S. &	1	136,600	223,700	25,000	2,934	-
BESWICK, ROBERT	1	222,900	229,000	-	3,954	Overpaid
BESWICK, ROBERT J	13	110,500	143,200	-	2,220	Overpaid
BETSY PINGREE FRAWLEY 1990	1	240,400	220,600	-	4,034	-
REVOCABLE TRUST						
BEYER-SPRINGER, CATHRINE V	2	121,500	158,600	-	2,451	-
BICKLEY, WIILIAM P & ANNE SLOAN	5	130,500	200,700	-	2,898	-
OLDACH TRUST						
BICKS, CAROLINE	1	619,100	1,019,900	25,000	14,123	-
BILLINGS, RONALD M	29	134,500	309,900	-	3,889	-
BILLINGS, SHANI MCVAY	3	125,700	434,000	25,000	4,679	-
BING-YOU, ROBERT G	8	711,800	812,400	-	13,337	-
BING-YOU, ROBERT G		-	8,400	8,400	-	-
BIRDSALL, ANDREW E	51	9,900	-	-	87	-
BIRDSALL, ANDREW E	40	6,900	-	-	60	-
BIRDSALL, NATHANIEL W	3	89,500	35,100	-	1,090	-
BIRDSALL, NATHANIEL W	81	74,900	-	-	655	-
BIRDSALL, NATHANIEL W	165	121,900	165,100	25,000	2,293	-
BIRDSALL, NATHANIEL W JR	8	81,800	247,100	25,000	2,659	-
BIRDSALL, NATHANIEL W SR	90	129,900	-	-	1,137	Overpaid
BIRK, SUSAN	3	466,000	303,100	-	6,730	6,939
BISON FREE RANGE	3,265	538,700	-	-	4,714	1
BIXBY, JULIA	36	132,800	349,000	25,000	3,997	-
BJORKMAN, THOMAS	1	386,000	1,000	-	3,386	-
BJORKMAN, THOMAS	2	343,500	755,900	25,000	9,401	-
BLACK, AMANDA	1	217,900	305,800	25,000	4,364	468
BLACK, AMANDA 1/4 INT, LEACH,	18	117,700	257,100	-	3,280	-
BRETON 1/4 INT						
BLACK, AUSTIN	5	98,200	42,500	-	1,231	1,269
BLACK, DENNIS	3	116,000	42,800	25,000	1,171	-
BLACK, LEWIS F	1	60,100	119,700	25,000	1,355	-
BLACK, OTTO V	4	128,300	153,400	25,000	2,246	-
BLACK, PHILLIP	36	153,400	284,000	25,000	3,609	26
BLAKE, CHARLES	2	86,500	120,100	25,000	1,589	-
BLAKE, CHARLES	3	30,700		-	269	-
BLAKE, CYNTHIA	4	94,000	79,000	25,000	1,295	-
BLAKE, GEORGE	2	88,000	234,000	_0,000	2,818	2,905
_,	-	00,000			_,0.0	2,000

OWNER	ACRES	LAND VALUE		EXEMPT		CURRENT DUE
BLAKE, JILL	0	81,700	208,000	-	2,535	-
BLAKE, STEVEN W	2	65,500	190,200	25,000	2,019	-
BLANCHARD, SCOTT H	1	120,600	481,500	25,000	5,050	-
Blanchard, Stefan G	83	220,800	177,900	-	3,489	-
	0	53,800	136,200	-	1,663	-
BLEAKNEY, CHARLES W III	2	139,000	140,100	-	2,442	2,518
BLISS, ADAM	2 0	125,200	648,800	-	6,773	-
BLISS, HELEN	1	104,100	115,000 73,000	-	1,917	-
	17	99,000	- 13,000	-	1,505	-
BLUE ACRES, LLC BLUE ACRES, LLC	278	18,700 223,100	-	-	164 1,952	-
BLUE BERRY HILL LLC	79	4,063,000	3,730,500		68,193	-
BLUE HILL AGRICULTURAL ASSOC.	99	4,003,000	556,800	1,263,600	- 00,195	-
BLUE HILL BOATS, INC	7	653,000	530,100	-	10,352	-
BLUE HILL CONSOLIDATED SCHOOL	. '	-	4,475,700	4,475,700	-	
BLUE HILL CO-OP			77,000	77,000	-	-
BLUE HILL CO-OP	6	362,500	1,497,500	-	16,275	-
BLUE HILL COTTAGE, LLC	1	98,600	500		867	-
BLUE HILL COTTAGE, LLC	1	215,200	478,100	25,000	5,848	-
BLUE HILL HARBOR SCHOOL	3	91,000	237,800	328,800	-	-
BLUE HILL HERITAGE TRUST	0	200	-	-	2	-
BLUE HILL HERITAGE TRUST	0	1,900	-	-	17	-
BLUE HILL HERITAGE TRUST	389	82,600	2,000	-	740	-
BLUE HILL HERITAGE TRUST	25	4,100	-	-	36	-
BLUE HILL HERITAGE TRUST	17	2,700	-	-	24	-
BLUE HILL HERITAGE TRUST	865	123,800	-	-	1,083	-
BLUE HILL HERITAGE TRUST	4	119,600	168,100	-	2,517	-
BLUE HILL HERITAGE TRUST, INC	233	45,300	-	-	396	-
BLUE HILL HERITAGE TRUST, INC	3	6,000	-	-	53	-
BLUE HILL HERITAGE TRUST, INC	241	28,700	-	-	251	-
BLUE HILL HERITAGE TRUST, INC	11	131,000	300,000	-	3,771	-
BLUE HILL HISTORICAL SOCIETY	0	170,800	497,000	667,800	-	-
BLUE HILL I.O.O.F.	0	58,500	326,900	385,400	-	-
BLUE HILL I.O.O.F.	0	14,600	184,800	-	1,745	-
BLUE HILL MEMORIAL HOSPITAL	1	311,600	7,551,200	7,862,800	-	-
BLUE HILL MEMORIAL HOSPITAL	6	1,972,000	20,853,100	22,825,100	-	-
BLUE HILL MEMORIAL HOSPITAL	1	166,200	478,600	-	5,642	5,818
BLUE HILL MEMORIAL HOSPITAL	1	166,200	292,700	-	4,015	18
BLUE HILL MEMORIAL HOSPITAL	0	300	-	-	3	26
FOUND.						
BLUE HILL MEMORIAL HOSPITAL	60	157,300	-	-	1,376	1,536
FOUNDATION						
BLUE HILL PISTOL & RIFLE CLUB	1	85,600	143,200	-	2,002	-
BLUE HILL PISTOL & RIFLE CLUB	7	59,600	9,300	-	603	-
BLUE HILL PLUMBING & HEATING	1	99,100	66,500	-	1,449	-
	1	166,200	2,187,000	2,353,200	-	-
	0	148,600	210,800	-	3,145	-
BLUE HILL REAL ESTATE, LLC	1	136,600	726,300	-	7,550	-
BLUE HILL STORAGE, LLC BLUE HILL TERRACE	6	252,300	470,400	-	6,324	-
	2 0	646,000 38,600	1,083,700	- 38 600	15,135 -	-
BLUE HILL TOWN LANDING	2	38,600 84,100	-	38,600		-
BLUME, MARTHA L BNY MELON, NA, TRUSTEE OF BEEBE	22	84,100 2 259 700	-		736 28 381	-
DECENDANTS TRUST	22	2,259,700	983,800	-	28,381	-
BOATHOUSE 1418 LLC	13	249,400	628,400		7,681	-
BOATHOUSE 1418 LLC	1	74,800	199,200		2,398	-
BOELTER, SANDRA L	1	86,200	30,600	-	1,022	-
		00,200	50,000		1,022	

OWNER	ACRES	LAND VALUE	BUILDING	EXEMPT	ORIGINAL	CURRENT DUE
BOISVERT, CHRISTIENNE B	5	387,300	328,100	-	6,260	-
BONATOS, MANOLI	1	1,500	-	-	13	-
BONATOS, MANOLI	1	102,400	148,800	-	2,198	-
BOS, NANCY	2	123,500	215,600	25,000	2,748	-
Bouhssine, Morad	5	188,400	549,500	-	6,457	-
BOULET, RICHARD G	1	122,200	252,000	25,000	3,056	1
BOULGER, LYNN	1	117,000	223,800	25,000	2,763	Overpaid
BOWDEN, BRENDA	0	1,800	1,600	-	30	-
BOWDEN, BRENDA S	2	86,900	20,300	31,000	667	-
BOWDEN, DEFAURICE	46	95,200	79,000	25,000	1,306	-
BOWDEN, DONALD	1	85,600	123,000	-	1,825	-
BOWDEN, DONALD	1	81,100	173,900	25,000	2,013	-
BOWDEN, HENRY B	10	105,100	169,700	25,000	2,186	-
BOWDEN, JACKIE	6	82,000	215,900	25,000	2,388	-
BOWDEN, ROBIN L	2	67,000	184,400	25,000	1,981	-
BOWEN, ROBIN H.	3	23,000	•	-	201	-
BOWEN, ROBIN H.	1	68,000	296,900	25,000	2,974	-
BOWEN, ROBIN H.	1	16,000	5,800	-	191	-
BOWEN, ROBIN H.	5	67,300	49,600	-	1,023	-
BOYAJIAN, CHRISTA	12	109,200	176,900	25,000	2,285	-
BRADLEY, DANIEL L	3	70,000	124,400	25,000	1,482	-
BRADSHAW, NATHANIEL B	2	88,000	68,400	25,000	1,150	-
BRAGDON, DANA	16	115,000	311,900	25,000	3,517	-
BRAGDON, DANA	10	106,000	263,900	25,000	3,018	-
BRAGES, JONATHAN	0	5,300	-	-	46	-
BRAGES, JONATHAN	1	79,100	11,600	-	794	-
BRAMBLE, BARBARA	-	150,000	188,500	-	2,962	-
BRAMBLE, BARBARA J	0	65,700	198,200	-	2,309	-
	10	106,200	368,400	25,000	3,934	-
BRAY, MARJORIE D	2	126,700	288,700	31,000	3,364	-
BRAYTON, PAUL F	6	282,300	240,500	-	4,575	-
BRECHER, MARTIN I	3	91,600	223,400	25,000	2,538	-
BREECE, ANDREW W	3 4	71,400	281,200	25,000	2,867	-
BREUS, ALEXANDRA TRUSTEE BREUS, EKATERINA A	4	354,500 76,500	915,700 187,700	- 25,000	11,114 2,093	11,460
BREUS, SERGEI	2	429,800	878,700	25,000		-
BREUS, SERGEI	30	136,800	- 070,700	- 25,000	11,231 1,197	-
BREUS, SERGEI	16	900		-	8	8
BRIGGS, JAMES E	1	86,600	_	_	758	0
BRIGGS, JEAN E	2	72,200	330,900	25,000	3,308	
BRILLHART, JULIA G	1	154,800	533,500	25,000	5,804	
BRITT, ELIZABETH M	28	341,000	291,900	31,000	5,267	-
BROCKWAY, RICHARD M JR	3	90,400	195,700	25,000	2,285	-
BROOKES, LEANN M	3	29,300	-	-	256	-
BROOKES, LEANN M	1	25,500	-	-	223	-
BROOKES, RUSSELL D	27	131,200	277,200	25,000	3,355	-
BROOKMAN, STEVEN P	5	186,000	-	-	1,628	-
BROOKMAN, STEVEN P	5	359,500	496,800	31,000	7,221	-
BROOKMAN, STEVEN P	1	34,600	-	-	303	-
BROUGHTON, MATTHEW	8	103,100	253,300	25,000	2,900	-
BROWER, HOWARD S	3	31,200	-	-	273	Overpaid
BROWER, HOWARD S	2	28,200	-		247	
BROWER, HOWARD S	4	32,400	-	-	284	-
BROWER, HOWARD S	2	25,800	-	-	226	-
BROWER, HOWARD S	2	27,000	-	-	236	-
BROWER, HOWARD S	3	29,700	-	-	260	-
BROWER, HOWARD S	3	30,300	-	-	265	-

OWNER	ACRES	LAND VALUE	BUILDING	EXEMPT	ORIGINAL	CURRENT DUE
BROWER, HOWARD S	3	30,900	-	-	270	-
BROWN, JACOB A	7	17,000	23,200	-	352	-
BROWN, JULIANA	7	111,300	-	-	974	-
BROWN, JULIANA C	57	196,800	257,000	25,000	3,752	-
BROWN, LOREN	11	107,500	274,100	25,000	3,120	-
BROWN, MARECHAL	0	161,300	333,800	-	4,332	-
BROWN, RONALD	2	346,500	406,500	25,000	6,370	-
BROWNBACK, DEIRDRE D	48	119,800	37,900	-	1,380	-
BROWNE, MIQUEL D	2	279,100	272,300	-	4,825	-
BROWNLOW, WESTON	9	87,500	-	-	766	-
BROWNLOW, WESTON C	2	137,800	270,900	25,000	3,357	-
BRUBAKER, CHARLES D	11	63,400	-	-	555	-
BRUMFIELD, CHRISTOPHER	3	90,700	166,800	-	2,253	-
BRUNO, BLAS	2	139,800	193,400	25,000	2,697	-
BRYAN, QUATIE	1	240,700	241,800	25,000	4,003	-
BRYANT, STEPHEN L	1	281,900	444,600	25,000	6,138	-
BRYANT, TIMOTHY W	2	88,300	85,300	-	1,519	-
BRYANT, TIMOTHY W	26	129,400	427,200	25,000	4,652	-
BUBEL, LISA M	1	74,400	8,400	25,000	506	-
BUCK, LEONARD	2	1,262,000	1,138,000	-	21,000	-
BUDDINGTON, JAMES	52	125,100	-	-	1,095	1,119
BUDDINGTON, JAMES	0	55,000	60,600	25,000	793	806
BUDDINGTON, JAMES	67	179,500	208,000	-	3,391	3,471
BUDDINGTON, JAMES R	1	86,200	279,800	-	3,203	3,290
	2	342,500	399,800	25,000	6,276	-
BULLARD, GEORGE C. Jr. & ANNA Co-	2	740,900	536,500	-	11,177	-
	0	510 000	100 000	05 000	5 000	
	0	512,300	128,600	25,000	5,389	-
	0	287,600			2,517	
BUNGALOW AND BUNGALHIGH	0	207,000	-	-	2,317	-
REVOCABLE TRUST(2/3 INT) BURBINE, SANDRA	9	129,500	60,600	-	1,663	_
BURGESS, BRIAN K	11	65,000	- 00,000		569	-
BURGESS, KENNETH W	6	131,400	317,600	25,000	3,710	
BURKERT, VIRGINIA	5	80,000	125,700	25,000	1,581	
BURKERT, WILLIAM J	9	52,800	123,700	- 25,000	462	_
BURNETT, JAMES	11	107,200	186,000	25,000	2,347	-
BURNS, JOHN F	16	900	-	-	2,047	-
BURNS, JOHN F	4	354,500	722,400	25,000	9,204	-
BURNS, JOSEPH J	11	106,900	200,800	-	2,692	-
BURNS, KIRBY L	1	55,000	54,100	25,000	736	-
BURPEE, BRITTANY NICOLE CARTER-	5	72,000	152,000	-	1,960	-
BUSH, CHARLES	20	22,500	-	-	197	-
BUSH, JAMES E	15	27,000	18,700	25,000	181	-
BUTLER, ELIZABETH JANE	4	79,900	209,700	25,000	2,315	-
BUTLER, ERIN McKAY	3	89,500	302,500	25,000	3,211	0
BUTLER, GERALD	1	121,700	300,600	25,000	3,476	-
BUTLER, GERALD	43	113,000	-	-	989	-
BUTLER, JANET	11	107,100	143,700	25,000	1,976	-
BUTLER, JASON	3	91,000	290,500	25,000	3,119	-
BUTLER, JOEL	1	48,100	-	-	421	-
BUTLER, MICHAEL J	6	100,200	20,800	-	1,059	-
BYERS TRUST, DOUGLAS S.	4	177,500	4,000	-	1,588	-
BYERS, IVARS A	1	85,000	251,800	-	2,947	-
BYRNE, ROBERT F	2	430,600	729,900	-	10,154	-
BYRNE, ROBERT F	2	281,500	-		2,463	-
CAHN, MARK D	12	256,500	343,500		5,250	-

OWNER	ACRES	LAND VALUE	BUILDING	EXEMPT	ORIGINAL	CURRENT DUE
CAMP, DAKIN L- 1/2 INT	63	679,800	34,700		6,252	6,446
CAMP, ELIZABETH 1/2 INT	63	679,800	34,700	-	6,252	6,446
CANDAGE, ALLISON	20	146,000	201,500	-	3,041	-
CANDAGE, BRUCE	55	195,000	357,300	25,000	4,614	-
CANDAGE, DARRYL	50	191,000	223,100	25,000	3,405	-
CANDAGE, JOHN D	94	279,900	601,500	25,000	7,494	-
CANDAGE, JOHN D	9	1,200	-	-	11	-
CANDAGE, RUSSELL	1	73,100	146,500	25,000	1,703	-
CANDAGE, TIMOTHY D	1	29,400	-	-	257	-
CANNON, DOUGLAS H	1	686,800	201,700	-	7,774	-
CAPLAN, DAVID C	0	140,200	134,100	-	2,400	-
CARD, JAMES B., II	50	37,500	-	-	328	-
CARDINAL CAPITAL PARTNERS, LLC	2	512,000	196,500	-	6,199	-
CAREW, JOHN R	20	93,800	622,100	-	6,264	6,459
CARLSON, STEPHEN F	2	214,300	366,700	31,000	4,813	-
CARNER, DAVID V JR	69	150,400	494,400	-	5,642	-
CAROL J. KNOX REVOCABLE TRUST	3	819,400	1,231,100	25,000	17,723	-
CARR, GRACE	4	68,800	-	-	602	-
CARR, KATHLEEN	2	1,098,400	1,928,200	-	26,483	27,307
CARR, KATHLEEN	2	680,000	-	-	5,950	6,157
	3	214,000	-	-	1,873	1,943
CARR, KATHLEEN MEERMAN	3	134,500	-	-	1,177	1,225
CARR-SMITH, PETER MICHAEL	4	690,100	342,300	-	9,034	-
CARTER, ADAM	1	74,300	132,700	-	1,811	-
CARTER, CARL	1	68,000	194,300	25,000	2,076	-
CARTER, DEAN A CARTER, ELIZABETH JM	12	92,000	96,500	25,000	1,431	- Overneid
CARTER, GAILEN	2 4	824,300	1,348,800 -		19,015 457	Overpaid
CARTER, JACQUELINE L	4	52,200 136,000	- 232,100	-	457 3,221	2,531
CARTER, JANEL	1	96,400	135,100	25,000	1,807	
CARTER, JAY	5	48,500	13,700	25,000	326	
CARTER, JEREMY R	94	216,900	-	-	1,898	-
CARTER, JOSEPH B	3	74,100	96,200		1,490	-
CARTER, KRISTY	37	130,100	11,400	-	1,238	-
CARTER, PAUL	40	60,000	-	-	525	-
CARTER, PAUL O	60	62,300	-	-	545	-
CARTER, REBECCA J	1	68,000	108,100	25,000	1,322	-
CARTER, ROBERT C	11	86,900	165,500	25,000	1,990	Overpaid
CARTER, ROBERT H	2	71,000	75,600	-	1,283	-
CARTER, TERESA - LIFE ESTATE	100	112,000	31,800	25,000	1,040	-
CARVILLE, ELIZABETH A. B.	4	185,500	288,400	-	4,147	-
CASEY, SHARON	2	112,400	214,800	-	2,863	-
CASEY, SHARON	6	70,200	-	-	614	-
CASEY, SHARON R	4	55,400	-	-	485	-
CASTINO, BERNARD A	14	112,000	217,600	-	2,884	-
CASTLEBERRY DENTAL, LLC	1	184,100	283,400	-	4,091	-
CAULEY, DAVID	10	130,300	174,500	-	2,667	-
CHAMBERLAIN, BRUCE	1	120,200	192,600	-	2,737	-
CHAPMAN, FISHER D	3	424,000	332,300	-	6,618	-
CHAPMAN, JOHN D	2	175,300	551,500	25,000	6,141	-
CHAPMAN, ROBERT	23	33,300	33,500	-	585	-
CHAPMAN, ROBERT D	2	173,500	327,500	25,000	4,165	-
	1	277,000	181,700	25,000	3,795	-
CHARLES MARTIN NOWLAND 2019	8	134,600	-	-	1,178	-
TRUST	A	000 70	1 000		054	
CHARLES, ALLISON CHARLES, ALLISON	4	27,200 170,000	1,800 245,300	- 25,000	254 3 415	-
	1	170,000	2+0,000	20,000	3,415	-

OWNER	ACRES	LAND VALUE	BUILDING	EXEMPT		CURRENT DUE
CHARLES, ALLISON	0	4,600	-	-	40	-
CHARLES, KENNETH	5	148,300	275,100	-	3,705	-
CHARLOTTE R JOSLIN REVOCABLE TRUST	2	840,600	1,461,800	-	20,146	-
CHASE, ANNA	2	173,000	280,800	25,000	3,752	-
CHASE, DIANA F (TRUSTEE)	6	1,148,200	353,800	-	13,143	-
CHASE, JOHNATHAN	2	173,400	182,900	25,000	2,899	2,989
CHASE, LORENA	22	59,500	-	-	521	-
CHASE, LORI A	17	128,300	385,000	25,000	4,273	-
CHATFIELD MAINE PROPERTY, LLC	2	117,000	371,400	-	4,274	-
CHEN, GUO FANG	2	87,900	363,300	-	3,948	-
CHENEY, LYNN E	5	296,500	849,500	25,000	9,809	-
CHITTENDEN, ADAM B	5	148,300	203,000	25,000	2,855	-
CHITTENDEN, BETTY P	4	145,900	341,500	-	4,265	-
CHITTENDEN, HOWARD	36	423,600	752,500	25,000	10,072	-
CHITTENDEN, IAN	3	40,400	-	-	354	-
CHITTENDEN, IAN	2	35,500	-	-	311	-
CHITTENDEN, IAN	2	35,500	-	-	311	-
CHITTENDEN, IAN	6	192,500	365,000	25,000	4,659	-
CHITTENDEN, ISAAC P	4	144,400	280,500	-	3,718	-
CHRISTIAN, DONALD A	2	663,000	258,300	-	8,061	-
CHRISTOPHER D. PAPPAS Revocable	2	1,192,100	1,576,900	-	24,229	-
Trust u/a/d 9/16/2016	-	50.000	1 40 000	05 000	4 470	
CHRISTY, LILLIAN F	5	50,600	142,600	25,000	1,472	-
CHURCH, DONALD & SUSAN	23	124,800	160,300	25,000	2,276	-
CHURCHILL, MARK S	1	121,700	148,800	25,000	2,148	-
CLAIRE, AVY	1	76,000	172,700	25,000	1,957	-
CLAIRWOOD, INC.	54	243,000	20,700	-	2,307	-
CLAIRWOOD, INC.	105	18,400	-	-	161	-
CLAPP, LESLIE ANNE	10 2	11,600	-	-	102	-
CLAPP, MARK A CLAPP, MARK A	2	87,100 -	164,900 9,300	9,300	2,205	
CLAPP, PATRICIA A	- 0	215,000	350,100	25,000	4,726	
CLAPP, PETER	0	170,300	222,400	- 25,000	3,436	
CLAPP, PETER	1	172,300	357,700		4,638	-
CLAPP, PETER	0	114,000	119,500	-	2,043	-
CLAPP, PETER	8	57,800	-	-	506	-
CLAPP, ROBERT	-	-	50,900	-	445	-
CLAPP, ROBERT M	23	3,800	-	-	33	-
CLAPP, ROBERT M	168	203,700	-	-	1,782	-
CLAPP, ROBERT M	20	78,500	-	-	687	-
CLAPP, ROBERT M	28	79,500	-	-	696	-
CLAPP, ROBERT M	31	5,400	-	-	47	-
CLAPP, ROBERT M	23	3,800	-	-	6,994	-
CLAPP, SANDRA	5	140,200	373,800	25,000	4,279	-
CLAPP, SARAH K	2	139,000	630,600	25,000	6,515	-
CLAPP, SARAH K	10	89,400	40,400	-	1,136	-
CLAPP, TROY	5	109,400	239,000	25,000	2,830	-
CLARK, CHALMERS C	2	465,200	119,700	-	5,118	-
CLARK, ERIC D	34	120,900	31,100	-	1,330	-
CLARK, TIMOTHY	40	186,000	281,800	25,000	3,875	-
CLARKE, JANET P	1	85,300	144,800	25,000	1,795	-
CLAYTON, GRACE R	0	92,200	149,400	-	2,114	-
CLEMENT, MADELINE	12	56,000	-	-	490	-
CLEMENTS, BETH	16	165,600	1,102,500	-	11,096	-
CLEMENTS, BETH R	1	69,400	325,500	-	3,455	-
CLEMENTS, ROBERT M	2	431,500	863,700	-	11,333	-

OWNER	ACRES	LAND VALUE	BUILDING	EXEMPT	ORIGINAL	CURRENT DUE
CLEMENTS, ROBERT M	3	637,100	451,000	-	9,521	-
CLEMENTS, THOMAS TRUSTEE	22	4,713,900	2,727,800	-	65,115	-
CLEWS, HENRIETTA	3	9,000	-	-	79	-
CLEWS, HENRIETTA T	1	235,300	213,000	25,000	3,704	-
CLEWS, HENRY A	2	239,200	196,100	-	3,809	-
CLIFFORD, DARON	3	92,400	202,500	-	2,580	-
CLIMONT, LLC	3	218,000	932,600	-	10,068	-
CLINTON, SALLY A	0	84,000	87,300	-	1,499	-
CLOONAN, EDWARD T	2	459,200	-	-	4,018	-
CLUETT, JULIA STURTEVANT	1	120,700	493,600	-	5,375	5,542
(TRUSTEE)						
CLUETT, MARK S. REVOCABLE TRUST	2	1,178,600	942,600	-	18,561	19,138
COHEN, ETHAN L	23	69,700	-	-	610	-
COHEN, ETHAN L	17	2,600	-	-	23	-
COHEN, SANFORD R	1	80,600	224,300	-	2,668	-
COIT, DANIEL G	2	1,097,300	486,400	-	13,857	-
COLBY, JOSEPH S	2	113,000	287,900	31,000	3,237	-
COLBY, JOSEPH S	3	61,300	-	-	536	-
COLBY, JOSEPH S	10	47,000	-	-	411	-
COLBY, JOSEPH S	5	9,700	-	-	85	-
COLE, KEVIN TRUSTEE	1	3,000	-	-	26	-
COLE, KEVIN TRUSTEE	2	79,800	-	-	698	-
COLE, SALLY L. & ROBERT A. TRUSTEE	1	53,300	-	-	466	-
COLE, SALLY L. TRUSTEE	7	268,800	643,100	-	7,979	-
COLEMAN, JOSHUA L	6	83,000	344,100	-	3,737	-
COLLINS, JOSHUA	5	5,600	-	-	49	-
COLLINS, JOSHUA	5	5,600	-	-	49	-
COLLINS, JOSHUA S	5	98,200	-	-	859	-
COLLINS, JOSHUA S	5	5,600	-	-	49	-
	1	94,200	273,500	25,000	2,999	-
COLUMBER, KELLEY A		96,200	262,300	25,000	2,918	-
	1 6	120,200	224,000	25,000 -	2,793	-
CONBOY, JAMES D CONGREGATIONAL CHURCH	1	151,200	103,500		2,229	-
	2	166,200	348,200	514,400		-
CONKLIN POWERS, BRIAN CONLEY, FLORENCE	2	86,800 37,600	263,100	25,000	2,843 329	-
CONLEY, FLORENCE P	5	5,300			46	-
CONLEY, LOIS C	40	14,300			125	
CONLEY, MICHAEL & LOIS	40 69	153,100	167,300	25,000	2,585	-
CONLON, JOSEPH	2	113,100	473,100	25,000	4,911	_
CONLON, THOMAS	1	55,500	21,900	- 25,000	677	1,469
CONLON, THOMAS JR	2	112,400	207,100	25,000	2,577	-
CONNOLLY, PAUL C	2	58,000	-	-	508	523
CONSTANTINOPLE, DONNA M	9	591,700	324,600		8,018	-
(TRUSTEE)	•	001,700	02 1,000		0,010	
CONSTANTINOPLE, DONNA M	1	15,200	-	-	133	-
(TRUSTEE)	•	10,200				
CONTERIO, RONALD	6	195,000	345,500	25,000	4,511	-
COOKMAN, BOUZHA	19	51,500	1,000	-	459	Overpaid
COOKMAN, BOUZHA	24	73,300	-	-	641	-
COOPER, MARTHA	2	174,200	498,900		5,890	-
COPITHORNE, LAURIE K	1	182,000	482,600	25,000	5,597	-
COTE, OMER EUGENE	1	124,400	194,000	-	2,786	-
COTE, RONALD & CHRISTINE (Life	2	87,700	191,700	25,000	2,226	-
Estate)	_	- ,	,	-,	, -	
COTTER, KATHLEEN	-	150,000	181,900	-	2,904	-
OWNER	ACRES	,	,	EXEMPT	ORIGINAL	CURRENT DUE

		110 000	107.000	05 000	1 004	
COURTOT, BRITTANY A COUSINS, ADAM D	1 1	113,800 93,300	137,900	25,000	1,984 3,008	- Overpaid
COUSINS, ADAM D	3	116,800	250,500 86,600		1,780	Overpaiu
COUSINS, AVIS	6	102,500	133,800	25,000	1,849	-
COUSINS, DAVID	42			- 25,000		-
COUSINS, DAVID	42 16	154,000 197,000	9,900 231,700		1,434 3,751	-
COUSINS, DAVID	2		206,400			
COUSINS, DAVID	40	86,500	200,400		2,563 158	
COUSINS, DAVID	40	18,000			424	-
COUSINS, DAVID	7	48,500	143,900	25,000	1,925	-
COUSINS, DAVID M COUSINS, DAVID M	2	101,100 6,800	143,900	-	60	-
COUSINS, MARK	-	-	9,600	_	84	87
COUSINS, MATTHEW	3	48,100	161,800	_	1,837	-
COUSINS, MATTHEW D	2	88,000	244,200		2,907	10,658
COUSINS, MATTHEW D	2	87,100	9,600	-	846	-
COUSINS, MATTHEW B	1	19,000	3,000		166	-
COUSINS, MATTHEW H	1	71,100	26,300	_	852	
COUSINS, MATTHEW H	3	1,085,900	447,800		13,420	-
COUSINS, MATTHEW H	2	162,000	278,800		3,857	-
COUSINS, MATTHEW H	3	52,700	270,000	_	461	
COUSINS, MATTHEW H	3	53,400	-		467	-
COUSINS, MORGAN	3	115,800	233,800	25,000	2,840	
COUSINS, R JANE	1	218,200	193,900	31,000	3,335	-
COUSINS, ROBERT JR	6	151,400	247,700	25,000	3,273	
COUSINS, ROBERT L JR	15	130,800	59,500	25,000	1,446	
COUSINS, SHANA B	8	85,800	163,300	-	2,180	-
COUSINS, THERESA M	4	93,400	295,900	-	3,406	-
COUSINS, WILLIAM H	7	152,500	180,900	25,000	2,699	
CP BLUE HILL SENIOR PROPERTIES	29	466,900	4,780,400	-	45,914	-
TICILLC	20	400,000	4,700,400		-0,01-	
CRAMPTON, GEORGE	1	68,500	194,800		2,304	-
CRAWFORD, JAMES BARTLETT	2	1,186,500	1,814,600		26,260	-
CRIPPEN, MELINDA ANN	8	103,000	227,800	25,000	2,676	-
CROMWELL, SCOTT P	6	363,800	1,266,500	-	14,265	-
CRONENBERG, LIZABETH BECTON	7	755,700	-	-	6,612	-
CROSBY, JOAN P	7	282,500	28,900	-	2,725	-
CROWE FAMILY REAL ESTATE TRUST	6	329,400	54,700	-	3,361	-
CROWLEY, TIMOTHY C	8	153,300	412,400	25,000	4,731	
CUMMINS, LESLIE	1	91,300	167,000	25,000	2,041	-
CUNEO, CHRISTINE E	2	88,900	311,700	25,000	3,287	-
CURLIK, MARTIN R	81	921,000	2,304,900	25,000	28,008	-
CURTIS COVE, LLC.	2	-	_,,	-		-
CURTIS, DOROTHY L. GRINDLE LIVING	9	94,600	414,100	25,000	4,232	Overpaid
TRUST						·
CURTIS, BARRY	1	58,300	9,500	25,000	375	-
CURTIS, CAROLINE B	2	427,600	490,300	25,000	7,813	-
CURTIS, CLINTON	10	106,000	460,900	25,000	4,742	-
CURTIS, CLINTON	0	170,500	101,500	-	2,380	-
CURTIS, CLINTON	0	29,900	-	-	262	-
CURTIS, DANNER	30	84,900	-	-	743	-
CURTIS, DONALD L	52	92,200	-	-	807	-
CURTIS, DOROTHY	29	238,600	401,400	-	5,600	Overpaid
CURTIS, DOROTHY L	2	113,500	193,200		2,684	-
CURTIS, JONATHAN	2	79,600	168,000	25,000	1,948	-
CURTIS, JONATHAN P	14	779,100	770,200	-	13,556	-
CURTIS, MALINDA J	5	202,400	801,000	-	8,780	-
CURTIS, MICHAEL	3	48,400	-	-	424	-
CURTIS, ROLAND	1	98,400	170,700	31,000	2,083	-

OWNER	ACRES	LAND VALUE	BUILDING	EXEMPT	ORIGINAL	CURRENT DUE
CUSHMAN, EMILY V	1	167,700	435,100	25,000	5,056	-
CUTLER, PETER M	6	1,162,400	906,300	-	18,101	-
CUTSHALL, DANIEL E	8	128,000	165,500	-	2,568	Overpaid
CUTWA, JOSEPH L	5	105,200	-	-	921	Overpaid
CYMBALSKI, ZENA	5	122,000	214,600	25,000	2,727	-
CYNTHIA ANN BECTON 1986	12	885,500	-	-	7,748	-
REVOCABLE TRUST						
D.B.A	300	375,000	171,400	-	4,781	-
DA, NAN Z	23	177,300	167,900	-	3,021	3,114
DA, NAN Z	0	50,400	39,900	-	790	Overpaid
DA, NAN Z	6	49,000	-	-	429	526
DAMON, TYLER A	9	104,200	149,000	-	2,216	-
DAN, ROBERT	2	111,500	238,400	25,000	2,843	-
DANA W. SAWYER TRUST (50% INT)	1	32,700	8,800	25,000	144	-
DANFORTH HOUSE, LLC	3	1,210,000	198,700	-	12,326	12,710
DANICO, JOHN	50	75,000	-	-	656	-
DANICO, THOMAS	46	107,300	10,500	25,000	812	1,804
DANIELSON, DAVID	35	194,700	471,300	25,000	5,609	-
DANIELSON, DAVID P JR	1	56,600	69,600	-	1,104	-
DANIELSON, DAVID P JR	3	141,400	458,400	25,000	5,030	-
DANZENBAKER, JOHN	3	141,000	349,300	25,000	4,071	-
DARBY, JAMES D JR	10	1,687,000	1,460,800	-	27,543	-
DAUB, EDWIN C	-	150,000	223,200	-	3,266	3,367
DAUB, HEIDI	0	93,100	299,100	25,000	3,213	-
DAUGHERTY, WILLIAM M	1	341,200	58,800	-	3,500	-
DAVENPORT, AMY E	11	107,700	307,300	25,000	3,413	-
DAVID W. KERSEY TRUST (1/2 INT)	0	159,400	285,400	-	3,892	4,013
DAVID, COUSINS,	10	106,000	206,400	-	2,734	-
DAVIS, BEVERLY	1	13,400	-	-	117	-
DAVIS, BRITTAN	5	147,700	315,200	25,000	3,832	-
DAVIS, HOWARD B	1	69,400	339,400	25,000	3,358	-
DAVIS, JEDADIAH A	2	86,800	217,600	-	2,664	-
DAVIS, MARIE E	4	50,000	-	-	438	-
DAVIS, STU	4	126,600	60,400	25,000	1,418	-
DAWSON, TIMOTHY W	6	343,800	-	-	3,008	-
DEAVILA, SPENCER	2	241,500	445,500	-	6,011	-
DECHAR, LORIE E	0	180,300	152,600	25,000	2,694	-
DECHAR, LORIE EVE	0	235,600	137,700	-	3,266	-
DEEP COVE LIMITED PARTNERSHIP	140	1,027,800	13,100	-	9,108	-
DEFRANCO PROPERTIES, LLC	1	97,800	319,100	-	3,648	-
DEGROFF, SHERRY	1	119,600	235,100	25,000	2,885	-
DELICATA, JANELLE A	1	86,100	197,900	25,000	2,266	-
DELLA TORRE, MARY	2	238,300	270,000	25,000	4,229	-
DELONG, ELBRIDGE L	3	142,000	356,600	25,000	4,144	-
DESIBOUR, JACQUES BLAISE	11	188,600	227,900	-	3,644	-
DESIBOUR, JACQUES BLAISE	22	3,818,000	1,129,200	-	43,288	-
DESIBOUR, JACQUES BLAISE	10	154,200	582,700	25,000	6,229	-
DETHIER, DAVID, C. BROCK	1	128,400	-	-	1,124	-
DETHIER, DAVID, C. BROCK,	63	375,600	307,000	-	5,973	-
DETHIER, JEHAN	7	2,033,800	223,000	-	19,747	-
DEVEREAUX, ANNE	1	57,800	332,400	25,000	3,196	-
DEVEREAUX, ANNE	0	2,200	-	-	19	-
DEWAR, JANET L (TRUSTEE)	2	713,000	1,008,700	-	15,065	-
DIAMOND, JOHN N.	4	130,100	427,600	25,000	4,661	-
DIAZ, PATRICK J LINEHAN	0	79,100	257,900	25,000	2,730	-
DICK, PAULA	32	92,600	-	-	810	835
DIETRICH, DAVID M	1	86,300	196,900	25,000	2,259	-

DIETRICH, H RICHARD III         1         22.0200         303.500         -         4.588         -           DIETRICH, H RICHARD, III         3         1,733.400         3,450.400         -         119.39         -           DILLON, ANDEWP         6         520.00         834.400         -         119.39         -           DILLON, DANIEL P         6         520.00         334.610         2.5000         3.383         -           DILLON, DANIEL P         1         248.100         2.5000         3.846         4.00           DILLON, MARINER         1         126.000         577.400         -         2.10         -           DISCININGER MARTHA S         1         24.000         -         -         3.47         -           DISCININGER MARTHA S         1         24.000         -         -         3.47         -           DISCININGER MARTHA S         1         14.000         273.700         25.000         5.846         -         -           DODGE CHAPP DROPERTES LIC         1         195.000         -         2.748         -         -           DODGE, FRICHARD         1         15.8300         70.400         3.000         2.748         -	OWNER	ACRES	LAND VALUE	BUILDING	EXEMPT	ORIGINAL	CURRENT DUE
DILLON, ANDREW P         5         18,000         28,000         25,000         4,039         Overpaid           DILLON, DAVID         0         128,700         284,100         25.000         3,33         -           DILLON, DAVID         0         128,700         284,100         25.000         3,33         -           DILLON, DAVID         4         389,000         289,500         -         3,461         40           DISCINICSER, MARTHA S         1         24,000         567,400         -         6,555         -           DISCINICSER, MARTHA S         2         176,000         557,700         25,000         3,222         -           DODGE, CLAPP PROPERTIES LLC         1         241,900         355,700         -         7,42         -           DODGE, CLAPP PROPERTIES LLC         1         13,500         27,400         -         489         504           DODGE, FLORENCE         1         55,600         -         -         489         504           DODGE, RICHARD         1         275,000         -         -         832         658           DOLGE, CLAPP PROPERTIES LLC         1         13,500         25,000         2,016         -         -	DIETRICH, H RICHARD III	1	220,800	303,500	-	4,588	-
DILLON, DAVIEL P         6         S20,000         84,400         -         11,93         -           DILLON, JULIA RUTH         4         339,000         25,000         3,383         -           DIRITO-SURGAL, RITA         3         126,000         394,200         -         6,883         -           DISCHINGER, MARTHA S         1         24,000         -         -         210         -           DISCHINGER, MARTHA S         2         176,000         567,400         -         6,505         -           DISCN, MORRIS C         4         337,000         -         347         -         D           DODD, DONALD         2         132,000         273,700         25,000         5,884         Overpaid           DODGE, CHARLES L         10         190,700         82,100         -         2,387         -           DODGE, CHARLES L         10         190,700         82,000         -         2,478         Overpaid           DODGE, RETRA SESTATE         2         113,500         20,000         -         2,748         Overpaid           DODGE, RICHARDE         37         95,100         -         -         823         Overpaid           DODGE, RICHAR	DIETRICH, H. RICHARD, III	3	1,733,400	3,450,400	-	45,358	-
DILLON, DAVID         0         128,700         28,100         25,000         3,333         -           DILLON, JULIA RUTH         4         389,000         394,200         -         6,853         -           DIRTO-SURGAR, RITA         3         126,000         226,500         -         3,461         40           DISCHINGER, MARTHA S         1         24,000         -         -         347         -           DISCHINGER, MARTHA S         2         176,000         557,400         25,000         3,822         -           DISCHINGER, MARTHA S         2         345,000         350,200         2,2600         5,864         Overpaid           DODGE, CLAPP PROPERTIES LLC         1         241,900         856,700         -         7.42         -           DODGE, FLORENCE         1         55,900         -         -         489         504           DODGE, FLORENCE         1         175,000         20,800         25,000         2,748         Overpaid           DODGE, FLORENCE         1         113,600         220,800         25,000         3,622         -           DODGE, FLORENCE         1         816,400         -         634         Overpaid         -	DILLON, ANDREW P	5	188,000	298,600	25,000	4,039	Overpaid
DILLON, JUILIA RUTH         4         389,000         248,000         -         6,833         -           DIRITO-SURGAL, RITA         3         126,000         -         3,411         40           DISCHNIGER, MARTHA S         2         176,000         567,400         -         6,505         -           DISCON, MORIN C         2         176,000         574,000         -         5,347         -           DIXON, JULE ANNETTE         2         123,000         273,700         25,000         3,252         -           DODG, CHARLES L         10         199,700         885,700         -         2,387         -           DODGE, CHARLES L         10         199,700         82,000         -         2,387         -           DODGE, CHARLES L         10         183,000         701,400         31,000         -         2,48           DODGE, RICHARD         3         1,5500         20,000         2,677         -           DODGE, RICHARD         31,000         -         -         634         Overpaid           DODGE, RICHARD         1         18,000         25,000         3,622         -           DODGE, RICHARD         1         18,000         2,000<	DILLON, DANIEL P	6	520,000	844,400	-	11,939	-
DIRITO-SURGAL, RITA         3         126,000         289,500         .         3,461         40           DISCHINGER, MARTHA S         1         24,000         .	DILLON, DAVID		128,700	284,100	25,000	3,393	-
DISCHINGER, MARTHA S         1         24.000         -         -         210         -           DISCHINGER, MARTHA S         2         176,000         567,400         -         6,505         -           DISCN, MORRIS C         4         39,700         -         -         347         -           DIXON, JULIE ANNETTE         2         123,000         273,700         25,000         3,282         -           DODGE, CHARLES L         10         190,700         82,100         -         2,387         -           DODGE, CHARLES L         10         190,700         82,100         -         2,387         -           DODGE, FLORENCE         1         55,900         -         -         489         504           DODGE, FLORENCE         1         18,3300         701,400         31,000         21,805         -           DODGE, FLORENCE         37         51,00         -         -         634         Overpaid           DODGE, RICHARD E         37         51,00         -         -         634         Overpaid           DODGE, RICHARD E         37         51,00         3,232         -         DOLIVER, KYFIN H         60         31,00	DILLON, JUILIA RUTH		389,000	394,200	-	6,853	-
DISCHINGER, MARTHA S         2         176,000         567,400         -         6,505         -           DISSTON, MORRIS C         4         39,700         -         -         347         -           DODD, DONALD         2         132,000         273,700         25,000         5,884         Verpaid           DODGE, CHARLES L         10         190,700         82,100         -         7,242         -           DODGE, CHARLES L         10         190,700         82,100         -         2,387         -           DODGE, CHARLES L         10         190,700         82,100         -         2,489         Overpaid           DODGE, FETER         13         1.833,000         701,400         31,000         21,805         -           DODGE, RICHARD         1         275,000         220,800         2,500         2,677         -           DONRELLAINA DONNAF         2         72,400         -         -         634         0verpaid           DOOLLYE, SEAN         3         115,000         220,300         2,500         3,622         -           DONRELL, LINDA M         1         133,800         15,800         2.000         3,223         -				269,500	-		40
DISSTON, MORRIS C         4         39,700         -         -         -         347         -           DIXON, JULE ANNETTE         2         123,000         273,700         25,000         3,252         -           DODD, DONALD         2         345,000         35,200         25,000         3,252         -           DODGE, CLAPP PROPERTIES LLC         1         241,900         565,700         -         7,242         -           DODGE, FLORENCE         1         5,800         -         -         489         604           DODGE, FLORENCE         1         15,500         -         -         489         604           DODGE, RICHARD         1         275,000         220,800         21,905         -         -         632         488           DODGE, RICHARD         1         275,000         250,000         2,677         -         -         634         Overpaid           DONELLAN, MADONNA F         2         72,400         -         -         634         Overpaid           DOOLEY, SEAN         3         115,600         323,300         25,000         3,237         -           DONELLAN, MADONNA F         2         26,000         3,237					-		-
DIXON, JULIE ANNETTE         2         123,000         273,700         25,000         3,252         -           DODD, DONALD         2         345,000         380,200         25,000         5,664         Overpaid           DODGE CLAP PROPERTIES LLC         10         190,700         82,100         -         2,387         -           DODGE, CHARLES L         10         190,700         82,100         -         2,387         -           DODGE, FERDENCE         1         55,500         -         -         489         504           DODGE, RICHARD         1         75,500         220,000         25,000         2,143         Overpaid           DODGE, RICHARD         1         775,000         220,000         2,677         -         634           DODEG, RICHARD         1         80,600         250,300         2,677         -         634           DONNELL, INDA M         1         80,600         250,000         2,677         -         634           DOOLEY, SEAN         3         115,000         2,480         2,289         -         -           DORNELL, INDA M         1         13,000         13,000         2,200         3,327         -				567,400	-		-
DODD, DONALD         2         345,000         350,200         25,000         5,864         Overpaid           DODGE, CLAPP PROPERTIES LLC         1         241,900         585,700         -         7,242         -           DODGE, CHARLES L.         10         19070         82,010         -         2,387         -           DODGE, FLORENCE         1         55,900         -         -         489         5644           DODGE, FLORENCE         1         15,800         7,104         31,000         21,003         2,748         Overpaid           DODGE, RCHARD         1         275,000         220,800         25,000         4,128         Overpaid           DODGE, RCHARD         1         275,000         220,800         25,000         2,677         -           DONNELLIN, MADONNA F         2         72,400         -         -         634         Overpaid           DOOLEY, SEAN         3         115,600         323,300         25,000         3,382         -           DONNELLIN, MADONNA F         2         72,400         -         -         2,386         Overpaid           DOOLEY, SEAN         1         110,000         10,200         -         1,552				-	-		-
DODGE CLAPP PROPERTIES LLC         1         241,900         585,700         -         7,242           DODGE, ERNCL         10         190,700         82,100         -         2,387           DODGE, FLORENCE         1         55,800         7,01,400         31,000         21,905           DODGE, FETER S-ESTATE         2         11,350         200,000         2,748         Overpaid           DODGE, RICHARD         1         275,000         220,800         25,000         4,120         4,248           DODGE, RICHARD E         37         95,100         -         -         832         838           DODLLIVER, KYFIN H         60         31,000         2,0300         25,000         3,622         -           DONNELL, LINDA M         1         80,600         23,300         25,000         3,822         -           DOOLLY, SEAN         3         115,000         32,300         25,000         3,822         -           DORAN, HAROLD S         1         110,000         10,52         2,386           DORAN, HAROLD S         1         113,300         153,800         25,000         3,822         -           DORSEY, COLIN P         41         136,500         -				,			-
DODGE, CHARLES L.         10         190,700         82,100         -         2,387         -           DODGE, FLORLP         5         80,200         273,400         25,000         2,875         -           DODGE, FLORENCE         1         55,800         -         -         489         504           DODGE, FLORENCE         1         15,500         20,500         -         2,744         Overpaid           DODGE, RICHARD         1         275,000         220,800         25,000         4,120         V-248           DODGE, RICHARD E         37         95,100         -         -         832         858           DOLIVER, KYFINI H         60         31,000         25,000         2,677         -           DONNELL, INDA M         1         1438,00         226,100         3,622         -           DONLEY, SEAN         3         115,600         32,37         -         0         3,362         -           DORAN, HAROLD S         1         110,000         10,200         -         1,052         2,386           DORSEY, COLIN         41         26,500         328,900         25,000         3,382         -           DORSEY, COLIN         1<						,	Overpaid
DODGE, ERROL P         5         80,200         273,400         25,000         2,875         .           DODGE, FLORENCE         1         55,900         -         -         4.89         504           DODGE, PETER         1         13,000         701,400         31,000         21,000         2,748         Overpaid           DODGE, PETER S-ESTATE         2         113,500         200,000         2.700         4,248           DODGE, RICHARD         1         27,400         -         832         858           DOLLIVER, KYFFIN H         60         31,000         2.700         2.700         2.000         2,5000         2,637         -           DONNELLA, MADONNA F         2         7,2400         -         0.3632         -         -           DONNEL, MADONNA F         2         7,2400         -         0.357         -         -         2.386           DORAN, HAROLD S         1         110000         10.000         2.000         3,822         -         -           DORSEY, COLIN         41         76,300         -         2.49         -         -           DORSEY, COLIN         1         76,300         -         2.48         -							-
DODGE, FLORENCE         1         55,900         -         -         489         504           DODGE, PETER         13         1,833,000         701,400         31,000         2,748         Overpaid           DODGE, RICHARD         1         275,000         220,800         25,000         4,120         4,248           DODGE, RICHARD         37         95,100         -         -         822         858           DOLLIVER, KYFNI H         60         31,000         -         -         824         0verpaid           DONNELLI, INDA M         1         80,600         225,000         2,5000         3,622         -           DONNEL, SEAN         3         115,600         323,00         25,000         3,822         -           DORAR, YAN J         6         82,600         25,000         3,322         -         -           DORR, YAN J         6         82,600         25,000         3,382         -         -           DORSEY, COLIN P         41         76,300         34,500         -         -         48         -           DOTSN, ROBERT S         2         924,400         548,300         -         2.86         -           DOTSN							
DODGE, PETER         13         1,833,000         701,400         31,000         21,905         -           DODGE, RICHARD         1         275,000         220,800         25,000         4,248         Azea           DODGE, RICHARD         37         95,100         -         -         832         858           DOLIVER, KYFFIN H         60         31,000         -         -         634         Overpaid           DONNELLAN, MADONNA F         2         72,400         -         -         634         Overpaid           DOOLEY, SEAN         3         115,600         323,300         25,000         3,622         -           DORAN, HAROLD S         1         110,000         10,200         -         634         Overpaid           DORR, RYAN J         6         82,600         328,900         22,990         -         2,886           DORSEY, COLIN P         41         76,300         34,500         -         249         -           DOTSEY, COLIN P         41         136,000         -         2,846         -         -           DOTSEY, COLIN P         41         136,000         -         715         -         -           DOTSEN, COLIN P <td></td> <td></td> <td></td> <td>273,400</td> <td>25,000</td> <td></td> <td></td>				273,400	25,000		
DODGE, PETER S-ESTATE         2         113,500         200,500         -         2,748         Overpaid           DODGE, RICHARD         1         275,000         220,800         25,000         4.120         4.248           DODGE, RICHARD E         37         95,100         -         .         822         858           DOLLIVER, KYFFIN H         60         31,000         -         .         634         Overpaid           DONNELL, INDA M         1         80,600         250,000         25,000         3,622         .           DOOLEY, SEAN         3         115,600         323,300         25,000         3,622         .           DORAN, HAROLD S         1         110,000         10,200         -         1,052         2,386           DORR, YANJ         6         82,600         328,900         25,000         3,382         .           DORSEY, COLIN         41         26,300         -         .         .         .           DOSTIE, DAVID J         0         3,000         -         .         .         .           DOSTIE, DAVID J         0         3,000         -         .         .         .         .           DOTISN, ROBE				701 400	31 000		
DODGE, RICHARD         1         275,000         220,800         25,000         4,120         4,248           DODGE, RICHARD E         37         95,100         -         832         858           DOLLIVER, KYFIN H         60         31,000         -         771         -           DONNELLAN, MADONNA F         2         72,400         -         634         Overpaid           DOOLEY, SEAN         3         115,600         323,300         25,000         3,622         -           DORAN, HAROLD S         1         110,000         10,200         -         1,052         2,386           DORTY, SEAN         4         143,800         228,900         25,000         3,382         -           DORSEY, COLIN         41         28,500         -         249         -           DORSEY, COLIN         41         76,300         34,500         -         249         -           DOTSEN, ALEX D         1         136,000         214,300         -         26         -           DOTSON, ROBERT S         2         924,400         548,300         -         12,866         -           DOW, JAMES         -         -         715         -         2,							Overnaid
DODGE, RICHARD E         37         95,100         -         -         832         858           DOLLVER, KYFIN H         60         31,000         -         -         271         -           DONNELLA, MADONNA F         2         72,400         -         -         634         Overpaid           DOOLEY, SEAN         3         115,600         323,300         25,000         3,622         -           DOOLEY, SEAN         4         143,800         226,100         -         1,052         2,386           DORITY, AARON         1         110,000         10,200         -         1,052         2,386           DORR, RYAN J         6         82,600         328,900         25,000         3,382         -           DORSEY, COLIN         41         26,500         2,499         -         -         249         -           DOSTIE, DAVID J         1         136,000         214,300         25,000         2,846         -         -           DOTEN, ALEX D         1         136,000         214,300         2,846         -         -         DOTEN, ALEX D         -         48         -           DOTEN, ALEX D         1         366,300         -							
DOLLIVER, KYFFIN H         60         31,000         -         -         271         -           DONNELL, LINDA M         1         80,600         250,000         2,677         -           DONNELLAN, MADONNA F         2         72,400         -         634         Overpaid           DOOLEY, SEAN         3         115,600         323,300         25,000         3,227         -           DORAN, HAROLD S         1         110,000         10,200         -         1,052         2,386           DORR, RYAN J         6         82,600         328,900         25,000         3,382         -           DORREY, COLIN P         41         76,300         34,500         -         249         -           DOSTEE, DAVID J         1         156,00         -         249         -           DOSTEE, DAVID J         1         156,00         -         26         -           DOTEN, ALEX D         1         55,00         -         48         -           DOUGHTY, KAELEN M         1         99,500         156,700         -         2,242         -           DOUGHTY, KAELEN M         1         99,500         156,700         -         -         - <td></td> <td></td> <td></td> <td></td> <td></td> <td></td> <td></td>							
DONNELL, LINDA M         1         80,600         250,300         25,000         2,677         -           DONNELLAN, MADONNA F         2         72,400         -         -         634         Overpaid           DOOLEY, SEAN         3         115,600         323,300         25,000         3,237         -           DORAN, HAROLD S         1         1110,000         10,200         -         1,052         2,386           DORITY, AARON         1         133,900         153,800         25,000         3,822         -           DORSEY, COLIN         41         26,500         -         -         249         -           DORSEY, COLIN P         41         76,300         34,500         -         970         -           DOSTIE, DAVID J         0         3,000         -         -         284         -           DOTEN, ALEX D         1         5,500         -         -         48         -           DOUGHAY, KAELEN M         1         99,500         16,700         -         715         -           DOW, JAMES         4         41,500         -         -         722         -           DOUGHAY KAELEN M         1         99,							-
DONNELLAN, MADONNA F         2         72,400         -         -         634         Overpaid           DOOLEY, SEAN         3         115,600         323,000         25,000         3,622         -           DOOLEY, SEAN         4         143,000         226,100         -         3,237         -           DORAN, HAROLD S         1         110,000         10,200         -         1,052         2,386           DORITY, AARON         1         133,900         153,800         25,000         3,382         -           DORSEY, COLIN         41         28,500         -         -         249         -           DOSTIE, DAVID J         1         136,000         214,300         25,000         2,846         -           DOSTIE, DAVID J         0         3,000         -         -         48         -           DOTSIN, ROBERT S         2         924,400         -         12,866         -         -           DOUGHY, KAELEN M         1         99,500         156,700         -         2,242         -           DOW, JAMES         -         -         5,000         -         -         -         -           DOW, JAMES         - </td <td></td> <td></td> <td></td> <td>250,300</td> <td>25,000</td> <td></td> <td>-</td>				250,300	25,000		-
DOOLEY, SEAN         4         143,800         226,100         -         3,237         -           DORAN, HAROLD S         1         110,000         10,200         -         1,052         2,386           DORITY, ARRON         1         133,900         153,800         25,000         2,299         -           DORSEY, COLIN         41         28,500         -         -         249         -           DORSEY, COLIN P         41         76,300         34,500         -         70         -           DOSTIE, DAVID J         1         136,000         214,300         25,000         2,846         -           DOSTIE, DAVID J         0         3,000         -         -         26         -           DOTEN, ALEX D         1         5,500         -         -         48         -           DOUGLAS POND LLC         36         81,700         -         -         715         -           DOW, JAMES         -         -         5,900         5,900         -         -           DOW, JAMES         -         -         5,900         -         -         -           DOW, JAMES         -         -         98,000 <t< td=""><td></td><td>2</td><td></td><td></td><td></td><td></td><td>Overpaid</td></t<>		2					Overpaid
DORAN, HAROLD S         1         110.000         10.200         -         1.052         2.386           DORITY, AARON         1         133,900         153,800         25,000         2.299         -           DORR, RYAN J         6         82,600         328,900         25,000         3,382         -           DORSEY, COLIN         41         76,300         34,500         -         -         249         -           DOSTIE, DAVID J         1         136,000         214,300         25,000         2,846         -           DOSTIE, DAVID J         0         3,000         -         -         26         -           DOTSON, ROBERT S         2         924,400         548,300         -         12,886         -           DOUGHTY, KAELEN M         1         99,000         156,700         -         2,422         -           DOUGLAS POND LLC         36         81,700         -         -         715         -           DOW, JAMES         -         -         5,900         5,600         -         -         -           DOW, JAMES         5         121,700         183,600         2,804         -         -           DOW, JAME	DOOLEY, SEAN	3	115,600	323,300	25,000	3,622	
DORITY, AARON         1         133,900         153,800         25,000         2,299         -           DORR, RYAN J         6         82,600         328,900         25,000         3,382         -           DORSEY, COLIN P         41         28,500         -         -         249         -           DORSEY, COLIN P         41         76,300         34,500         -         970         -           DOSTIE, DAVID J         1         136,000         214,300         25,000         2,846         -           DOSTIE, DAVID J         0         3,000         -         -         26         -           DOTEN, ALEX D         1         5,500         -         -         48         -           DOUGLAS POND LLC         36         81,700         -         -         715         -           DOW, JAMES         4         41,500         -         -         722         -           DOW, JAMES         5         121,700         193,600         2,500         2,540         -           DOW, JAMES         2         19,500         -         -         171         -           DOW, JAMES         2         19,500         -	DOOLEY, SEAN	4	143,800	226,100	-	3,237	-
DORR, RYAN J         6         82,600         328,900         25,000         3,382         -           DORSEY, COLIN         41         28,500         -         -         249         -           DORSEY, COLIN P         41         76,300         34,500         -         970         -           DOSTIE, DAVID J         1         136,000         214,300         25,000         2,846         -           DOSTIE, DAVID J         0         3,000         -         -         48         -           DOTEN, ALEX D         1         5,500         -         48         -         -           DOUGHTY, KAELEN M         1         99,500         156,700         -         2,242         -           DOUGARS PONDLLC         36         81,700         -         -         363         -           DOW, JAMES         -         -         5,900         5,900         -         -         -           DOW, JAMES         5         121,700         193,600         2,500         2,540         -           DOW, JAMES         2         19,500         -         -         171         -           DOW, JAMES W         2         137,700	DORAN, HAROLD S	1	110,000	10,200	-	1,052	2,386
DORSEY, COLIN         41         28,500         -         -         249         -           DORSEY, COLIN P         41         76,300         34,500         -         970         -           DOSTIE, DAVID J         1         136,000         214,300         25,000         2,846         -           DOSTIE, DAVID J         0         3,000         -         -         26         -           DOTEN, ALEX D         1         5,500         -         -         48         -           DOUGHTY, KAELEN M         1         99,500         156,700         -         2,242         -           DOUG, JAMES         4         41,500         -         -         715         -           DOW, JAMES         4         41,500         -         -         722         -           DOW, JAMES         6         82,500         -         -         722         -           DOW, JAMES         5         121,700         193,600         25,000         2,540         -           DOW, JAMES         2         19,500         -         -         171         -           DOW, JAMES         2         19,500         -         - <t< td=""><td>DORITY, AARON</td><td>1</td><td>133,900</td><td>153,800</td><td>25,000</td><td>2,299</td><td>-</td></t<>	DORITY, AARON	1	133,900	153,800	25,000	2,299	-
DORSEY, COLIN P         41         76,300         34,500         -         970         -           DOSTIE, DAVID J         1         136,000         214,300         25,000         2,846         -           DOSTIE, DAVID J         0         3,000         -         -         26         -           DOTSON, ROBERT S         2         924,400         548,300         -         12,866         -           DOUGHTY, KAELEN M         1         99,500         156,700         -         2,242         -           DOUGLAS POND LLC         36         81,700         -         -         363         -           DOW, JAMES         4         41,500         -         -         715         -           DOW, JAMES         -         -         5,900         5,900         -         -         -           DOW, JAMES         6         82,500         -         -         722         -         -           DOW, JAMES         5         121,700         193,600         2,500         2,540         -         -           DOW, JAMES         4         98,000         -         -         858         -         -           DOW, JAMES W </td <td>DORR, RYAN J</td> <td>6</td> <td>82,600</td> <td>328,900</td> <td>25,000</td> <td>3,382</td> <td>-</td>	DORR, RYAN J	6	82,600	328,900	25,000	3,382	-
DOSTIE, DAVID J         1         136,000         214,300         25,000         2,846         -           DOSTIE, DAVID J         0         3,000         -         -         26         -           DOTEN, ALEX D         1         5,500         -         -         48         -           DOTSON, ROBERT S         2         924,400         548,300         -         12,886         -           DOUGHTY, KAELEN M         1         99,500         156,700         -         2,242         -           DOUGLAS POND LLC         36         81,700         -         -         715         -           DOW, JAMES         4         41,500         -         -         722         -           DOW, JAMES         6         82,500         -         -         722         -           DOW, JAMES         6         82,500         -         -         722         -           DOW, JAMES         6         82,500         -         -         717         -           DOW, JAMES         8         121,700         193,600         25,600         -         171         -           DOW, JAMES W         2         137,700         182,700 </td <td>DORSEY, COLIN</td> <td>41</td> <td>28,500</td> <td>-</td> <td>-</td> <td>249</td> <td>-</td>	DORSEY, COLIN	41	28,500	-	-	249	-
DOSTIE, DAVID J         0         3,000         -         -         26         -           DOTEN, ALEX D         1         5,500         -         -         48         -           DOTSON, ROBERT S         2         924,400         548,300         -         12,886         -           DOUGHTY, KAELEN M         1         99,500         156,700         -         2,242         -           DOUGLAS POND LLC         36         81,700         -         -         363         -           DOW, JAMES         4         41,500         -         -         722         -           DOW, JAMES         6         82,500         -         -         722         -           DOW, JAMES         5         121,700         193,600         25,000         2,540         -           DOW, JAMES         5         121,700         193,600         26,000         -         -         722         -           DOW, JAMES         2         19,500         -         -         171         -           DOW, JAMES W         2         137,700         182,700         -         2,804         -           DOWNEAST COMMUNITY PARTNERS         0	DORSEY, COLIN P		76,300	34,500	-	970	-
DOTEN, ALEX D         1         5,500         -         -         48         -           DOTSON, ROBERT S         2         924,400         548,300         -         12,886         -           DOUGHTY, KAELEN M         1         99,500         156,700         -         2,242         -           DOUGLAS POND LLC         36         81,700         -         -         363         -           DOW, JAMES         4         41,500         -         -         363         -           DOW, JAMES         6         82,500         -         -         722         -           DOW, JAMES         7         -         486,00         2,540         -         -           DOW, JAMES W         2         19,500         -         -         171         -           DOW, JAMES W         2         137,700         182,700         -         2,804				214,300	25,000		-
DOTSON, ROBERT S         2         924,400         548,300         -         12,886         -           DOUGHTY, KAELEN M         1         99,500         156,700         -         2,242         -           DOUGLAS POND LLC         36         81,700         -         -         715         -           DOW, JAMES         4         41,500         -         -         363         -           DOW, JAMES         6         82,500         -         -         722         -           DOW, JAMES         6         82,500         -         -         722         -           DOW, JAMES         5         121,700         193,600         25,000         2,540         -           DOW, JAMES         -         -         4,000         -         -         858         -           DOW, JAMES W         2         19,500         -         -         171         -           DOW, JAMES W         2         137,700         182,700         -         2,804         -           DOWNEAST COMMUNITY PARTNERS         0         93,200         481,000         574,200         -         -           DOWNEAST MAINE PROPERTY         1         136,3				-	-		-
DOUGHTY, KAELEN M         1         99,500         156,700         -         2,242         -           DOUGLAS POND LLC         36         81,700         -         -         715         -           DOW, JAMES         4         41,500         -         -         363         -           DOW, JAMES         -         -         5,900         5,900         -         -           DOW, JAMES         6         82,500         -         -         722         -           DOW, JAMES         5         121,700         193,600         25,000         2,540         -           DOW, JAMES         -         -         4,000         4,000         -         -         -           DOW, JAMES W         2         19,500         -         -         858         -           DOW, JAMES W         2         137,700         182,700         -         2,804         -           DOWNEAST COMMUNITY PARTNERS         0         93,200         481,000         574,200         -         -           DOWNEAST MAINE PROPERTY         1         136,300         26,000         2,761         -           DYLE, CHRISTOPHER         1         108,800         <				-	-		-
DOUGLAS POND LLC         36         81,700         -         -         715         -           DOW, JAMES         4         41,500         -         -         363         -           DOW, JAMES         -         -         5,900         5,900         -         -           DOW, JAMES         6         82,500         -         -         722         -           DOW, JAMES         5         121,700         193,600         25,000         2,540         -           DOW, JAMES         5         121,700         193,600         4,000         -         -           DOW, JAMES W         4         98,000         -         -         858         -           DOW, JAMES W         2         19,500         -         -         171         -           DOW, JAMES W         2         137,700         182,700         -         2,804         -           DOWNEAST COMMUNITY PARTNERS         0         93,200         481,000         574,200         -         -           DOWNEAST MAINE PROPERTY         1         136,300         260,000         2,501         -         -           DYLE, CHRISTOPHER         1         108,800         2					-		-
DOW, JAMES         4         41,500         -         -         363         -           DOW, JAMES         -         -         5,900         5,900         -         -           DOW, JAMES         6         82,500         -         -         722         -           DOW, JAMES         5         121,700         193,600         25,000         2,540         -           DOW, JAMES         -         -         4,000         4,000         -         -           DOW, JAMES W         4         98,000         -         -         858         -           DOW, JAMES W         2         19,500         -         -         171         -           DOW, JAMES W         2         137,700         182,700         -         2,804         -           DOW, JAMES W         2         137,700         182,700         -         2,804         -           DOWNEAST COMMUNITY PARTNERS         0         93,200         481,900         5,561         -           DOWNEAST MAINE PROPERTY         1         136,300         249,200         -         5,575         -           Drach, Robert B         1         108,800         231,700         25,				156,700	-		-
DOW, JAMES         -         5,900         5,900         -         -           DOW, JAMES         6         82,500         -         -         722         -           DOW, JAMES         5         121,700         193,600         25,000         2,540         -           DOW, JAMES         -         -         4,000         4,000         -         -           DOW, JAMES         -         -         4,000         4,000         -         -           DOW, JAMES W         4         98,000         -         -         858         -           DOW, JAMES W         2         19,500         -         -         171         -           DOW, JAMES W         2         137,700         182,700         -         2,804         -           DOWNEAST COMMUNITY PARTNERS         0         93,200         481,000         574,200         -         -           DOWNEAST MAINE PROPERTY         1         163,000         266,500         -         5,561         -           DYLE, CHRISTOPHER         2         430,600         266,500         2,761         -         -           DRAKE, DAVID         -         7,600         7,600         -<				-	-		-
DOW, JAMES         6         82,500         -         -         722         -           DOW, JAMES         5         121,700         193,600         25,000         2,540         -           DOW, JAMES         -         -         4,000         4,000         -         -           DOW, JAMES         -         -         4,000         4,000         -         -         -           DOW, JAMES W         2         19,500         -         -         171         -           DOW, JAMES W         2         137,700         182,700         -         2,804         -           DOW, JAMES W         2         137,700         182,700         -         2,804         -           DOWNEAST COMMUNITY PARTNERS         0         93,200         481,000         574,200         -         -           DOWNEAST MAINE PROPERTY         1         136,300         499,200         -         5,561         -           DOYLE, CHRISTOPHER         2         430,600         265,000         2,761         -           DRakE, DAVID         -         7,600         7,600         -         -           DRAKE, DAVID         2         112,300         304,300 <td></td> <td>4</td> <td></td> <td></td> <td></td> <td></td> <td>-</td>		4					-
DOW, JAMES         5         121,700         193,600         25,000         2,540         -           DOW, JAMES         -         -         4,000         4,000         -         -           DOW, JAMES         4         98,000         -         -         858         -           DOW, JAMES W         2         19,500         -         -         171         -           DOW, JAMES W         2         137,700         182,700         -         2,804         -           DOW, JAMES W         2         137,700         182,700         -         2,804         -           DOWNEAST COMMUNITY PARTNERS         0         93,200         481,000         574,200         -         -           DOWNEAST MAINE PROPERTY         1         136,300         499,200         -         5,561         -           DOYLE, CHRISTOPHER         2         430,600         206,500         2,761         -           DRAKE, DAVID         -         7,600         7,600         -         -           DRAKE, DAVID         2         112,300         304,300         25,000         3,427         -           DRAPER, KATHERINE W, TRUSTEE         24         2,382,000		-		5,900	5,900		-
DOW, JAMES         -         -         4,000         4,000         -         -           DOW, JAMES W         4         98,000         -         -         858         -           DOW, JAMES W         2         19,500         -         -         171         -           DOW, JAMES W         2         137,700         182,700         -         2,804         -           DOWNEAST COMMUNITY PARTNERS         0         93,200         481,000         574,200         -         -           DOWNEAST COMMUNITY PARTNERS         0         93,200         481,000         574,200         -         -           DOWNEAST MAINE PROPERTY         1         136,300         499,200         -         5,561         -           DOWNEAST MAINE PROPERTY         1         136,300         499,200         -         5,561         -           DOWNEAST MAINE PROPERTY         1         136,300         499,200         -         5,561         -           DOYLE, CHRISTOPHER         2         430,600         206,500         -         5,575         -           DRAKE, DAVID         -         -         7,600         7,600         -         -         -				103 600	25.000		
DOW, JAMES W         4         98,000         -         -         858         -           DOW, JAMES W         2         19,500         -         -         171         -           DOW, JAMES W         2         137,700         182,700         -         2,804         -           DOWNEAST COMMUNITY PARTNERS         0         93,200         481,000         574,200         -         -           DOWNEAST COMMUNITY PARTNERS         0         93,200         481,000         574,200         -         -           DOWNEAST MAINE PROPERTY         1         136,300         499,200         -         5,561         -           DOWNEAST MAINE PROPERTY         1         136,300         499,200         -         5,561         -           DOWNEAST MAINE PROPERTY         1         136,300         499,200         -         5,561         -           DOWLE, CHRISTOPHER         2         430,600         206,500         -         5,575         -           DRAKE, DAVID         -         -         7,600         2,600         3,427         -           DRAPER, KATHERINE W, TRUSTEE         24         2,382,000         1,525,500         -         34,191         -	,	-	-			,	
DOW, JAMES W         2         19,500         -         -         171         -           DOW, JAMES W         2         137,700         182,700         -         2,804         -           DOWNEAST COMMUNITY PARTNERS         0         93,200         481,000         574,200         -         -           DOWNEAST COMMUNITY PARTNERS         0         93,200         481,000         574,200         -         -           DOWNEAST MAINE PROPERTY         1         136,300         499,200         -         5,561         -           MANAGEMENT LLC            -         7,600         -         -           DRAKE, DAVID         2         430,600         226,500         2,761         -         -           DRAKE, DAVID         -         -         7,600         -         -         -           DRAKE, DAVID         2         112,300         304,300         25,000         3,427         -           DRAPER, KATHERINE W, TRUSTEE         24         2,382,000         1,525,500         -         34,191         -           DRENGA, ALEXANDER         1         169,700         146,700         25,000         2,550         Overpaid		4	98 000				-
DOW, JAMES W         2         137,700         182,700         -         2,804         -           DOWNEAST COMMUNITY PARTNERS         0         93,200         481,000         574,200         -         -           DOWNEAST MAINE PROPERTY         1         136,300         499,200         -         5,561         -           MANAGEMENT LLC         -<							-
DOWNEAST COMMUNITY PARTNERS         0         93,200         481,000         574,200         -         -           DOWNEAST MAINE PROPERTY         1         136,300         499,200         -         5,561         -           MANAGEMENT LLC         -         -         -         5,575         -           Drach, Robert B         1         108,800         231,700         25,000         2,761         -           DRAKE, DAVID         -         -         7,600         7,600         -         -           DRAKE, DAVID         2         112,300         304,300         25,000         3,427         -           DRAKE, DAVID         2         112,300         304,300         25,000         3,427         -           DRAPER, KATHERINE W, TRUSTEE         24         2,382,000         1,525,500         -         34,191         -           DRENGA, ALEXANDER         1         169,700         146,700         25,000         2,550         Overpaid           DUFFIELD, RICHARD F         5         294,500         553,200         -         7,417         -           DUFFY WESCOTT POST         0         131,700         454,200         585,900         -         -				182,700	-		-
DOWNEAST MAINE PROPERTY         1         136,300         499,200         -         5,561         -           MANAGEMENT LLC         -         -         -         5,575         -           DOYLE, CHRISTOPHER         2         430,600         206,500         -         5,575         -           Drach, Robert B         1         108,800         231,700         25,000         2,761         -           DRAKE, DAVID         -         -         7,600         -         -         -           DRAKE, DAVID         2         112,300         304,300         25,000         3,427         -           DRAKE, DAVID         2         112,300         304,300         25,000         3,427         -           DRAPER, KATHERINE W, TRUSTEE         24         2,382,000         1,525,500         -         34,191         -           DRENGA, ALEXANDER         1         169,700         146,700         25,000         2,550         Overpaid           DUFFIELD, RICHARD F         5         294,500         553,200         -         7,417         -           DUFFY WESCOTT POST         0         131,700         454,200         585,900         -         -					574,200		-
MANAGEMENT LLC           DOYLE, CHRISTOPHER         2         430,600         206,500         -         5,575         -           Drach, Robert B         1         108,800         231,700         25,000         2,761         -           DRAKE, DAVID         -         -         7,600         7,600         -         -           DRAKE, DAVID         2         112,300         304,300         25,000         3,427         -           DRAKE, DAVID         2         112,300         304,300         25,000         3,427         -           DRAPER, KATHERINE W, TRUSTEE         24         2,382,000         1,525,500         -         34,191         -           DRENGA, ALEXANDER         1         169,700         146,700         25,000         2,550         Overpaid           DRENGA, MITCHELL         3         89,500         192,200         25,000         2,246         -           DUFFIELD, RICHARD F         5         294,500         553,200         -         7,417         -           DUFFY WESCOTT POST         0         131,700         454,200         585,900         -         -		1			-	5,561	-
Drach, Robert B         1         108,800         231,700         25,000         2,761         -           DRAKE, DAVID         -         -         7,600         7,600         -         -           DRAKE, DAVID         2         112,300         304,300         25,000         3,427         -           DRAKE, DAVID         2         112,300         304,300         25,000         3,427         -           DRAPER, KATHERINE W, TRUSTEE         24         2,382,000         1,525,500         -         34,191         -           DRENGA, ALEXANDER         1         169,700         146,700         25,000         2,246         -           DUFFIELD, RICHARD F         5         294,500         553,200         -         7,417         -           DUFFY WESCOTT POST         0         131,700         454,200         585,900         -         -							
DRAKE, DAVID         -         -         7,600         7,600         -         -           DRAKE, DAVID         2         112,300         304,300         25,000         3,427         -           DRAPER, KATHERINE W, TRUSTEE         24         2,382,000         1,525,500         -         34,191         -           DRENGA, ALEXANDER         1         169,700         146,700         25,000         2,550         Overpaid           DRENGA, MITCHELL         3         89,500         192,200         25,000         2,246         -           DUFFIELD, RICHARD F         5         294,500         553,200         -         7,417         -           DUFFY WESCOTT POST         0         131,700         454,200         585,900         -         -	DOYLE, CHRISTOPHER	2	430,600	206,500	-	5,575	-
DRAKE, DAVID         2         112,300         304,300         25,000         3,427         -           DRAPER, KATHERINE W, TRUSTEE         24         2,382,000         1,525,500         -         34,191         -           DRENGA, ALEXANDER         1         169,700         146,700         25,000         2,550         Overpaid           DRENGA, MITCHELL         3         89,500         192,200         25,000         2,246         -           DUFFIELD, RICHARD F         5         294,500         553,200         -         7,417         -           DUFFY WESCOTT POST         0         131,700         454,200         585,900         -         -	Drach, Robert B	1	108,800	231,700	25,000	2,761	-
DRAPER, KATHERINE W, TRUSTEE         24         2,382,000         1,525,500         -         34,191         -           DRENGA, ALEXANDER         1         169,700         146,700         25,000         2,550         Overpaid           DRENGA, ALEXANDER         1         169,700         146,700         25,000         2,246         -           DUFFIELD, RICHARD F         5         294,500         553,200         -         7,417         -           DUFFY WESCOTT POST         0         131,700         454,200         585,900         -         -	DRAKE, DAVID	-	-	7,600	7,600	-	-
DRENGA, ALEXANDER         1         169,700         146,700         25,000         2,550         Overpaid           DRENGA, MITCHELL         3         89,500         192,200         25,000         2,246         -           DUFFIELD, RICHARD F         5         294,500         553,200         -         7,417         -           DUFFY WESCOTT POST         0         131,700         454,200         585,900         -         -	DRAKE, DAVID	2	112,300	304,300	25,000	3,427	-
DRENGA, MITCHELL         3         89,500         192,200         25,000         2,246         -           DUFFIELD, RICHARD F         5         294,500         553,200         -         7,417         -           DUFFY WESCOTT POST         0         131,700         454,200         585,900         -         -	DRAPER, KATHERINE W, TRUSTEE	24	2,382,000	1,525,500	-	34,191	-
DUFFIELD, RICHARD F         5         294,500         553,200         -         7,417         -           DUFFY WESCOTT POST         0         131,700         454,200         585,900         -         -							Overpaid
DUFFY WESCOTT POST 0 131,700 454,200 585,900				192,200	25,000		-
							-
DUFFY, LORRAINE 1 85,600 100,600 - 1,629 -					585,900		-
	DUFFY, LORRAINE	1	85,600	100,600	-	1,629	-

DUFFY, TRACY         1         65,300         108,500         25,000         1,477         1,523           DUFW, TYAN         7         1,148,300         542,700         -         12,308         -           DUFVY, YVAN         7         1,148,300         12,2100         2,5000         13,766         -           DURGIN, HUGH         3         38,800         -         -         340         -           DURGIN, HUGH         2         71,100         -         622         -         DURGIN, HUGH         2         71,300         -         624         -           DURRE, MUGH         2         71,300         -         -         624         -           DURRE, AGEOT, LISA J         5         122,200         23,346         -         -           DURRE, AGEOT, LISA J         5         122,000         -         5         -           DURNALGE, GAYLE         10         600         -         -         5         -           DURNALGE, GAYLE         10         91,000         254,000         25,000         2,803         -           DURNALGE, GAYLE         10         91,000         25,000         2,803         -         -	OWNER	ACRES	LAND VALUE	BUIII DING	EXEMPT	ORIGINAL	CURRENT DUE
DUPONT, PRISCILLA         3         88.300         542.700         -         12.308         -           DUPUY, YVAN         -         -         6.400         6.400         -         -           DURGIN, NUCH         -         -         6.400         6.400         -         -           DURGIN, NUCH         3         38,300         -         -         362         -           DURGIN, HUCH         1         10,000         256,400         25,000         2.008         -           DURKEL ABSOTT, LISAJ         5         122,00         -         6.24         -           DURNALGH, GAYLE         13         94,100         -         8.23         -           DURNALGH, GAYLE         1         120,500         2-         6.450         -           DURNALGH, GAYLE         0         100,500         -         -         9.25         -           DURNALGH, GAYLE         3         101,000         254,000         2.500         2.600         2.603         -           CAST BULE HILLIMENDY         0         91,000         61,300         152,500         -         -           CAST BULE HILLIMENDY         0         91,200         61,300							
DUPUN, YVAN         7         1,148,300         1,221,400         25,000         18,766         -           DURGN, ANN         26         112,800         -         -         340         -           DURGN, HUGH         3         38,800         -         -         340         -           DURGN, HUGH         1         100,800         25,6400         25,000         2,908         -           DURGN, HUGH         2         71,100         -         -         823         -           DURNALGH, GAYLE         13         94,100         -         -         823         -           DURNALGH, GAYLE H         5         187,500         37,500         31,000         4,855         -           DURNALGH, GAYLE H         70         10,500         -         -         92         -           DURNALGH, GAYLE H         70         10,500         2,5000         2,803         -         -           DURNALGH, GAYLE H         70         10,500         -         92         -         -           DURNALGH, GAYLE H         70         10,500         -         -         -         -           Statue HUL IMPRAP         0         91,200         <							-
DURGIN, ANN         28         112,800           987            DURGIN, HUGH         3         38,900           340            DURGIN, HUGH         1         100,300         25,6400         25,000         2,908            DURGIN, HUGH         1         100,300         25,000         2,908          0.20           DURREALGIN, GAYLE         0         600         -         .         5            DURNBAUGH, GAYLE         0         600         -         .         92            DURNBAUGH, GAYLE         0         600         -         .         92            DURNBAUGH, GAYLE         7         10,500         -         .         92            DURNAUGH, GAYLE         0         187,500         31,000         4,509          .           DURNAUGH, GAYLE         3         91,000         254,300         2,5000         2,803            ASSOC         EASTENUPHULLUMPROVEMENT         0         55,900         2,803          .           EASTENUPHULUMILAGE         1         581,000 <td>DUPUY, YVAN</td> <td>7</td> <td>1,148,300</td> <td>1,021,400</td> <td>25,000</td> <td>18,766</td> <td>-</td>	DUPUY, YVAN	7	1,148,300	1,021,400	25,000	18,766	-
DURGIN, HUGH         3         38.800         -         -         340         -           DURGIN, HUGH         2         71,100         -         622         -           DURGIN, HUGH         1         100,900         256,400         25,000         2.0,384         -           DURGER, MACTL LISA         5         122,200         280,200         -         823         -           DURNBAUGH, GAYLE         13         94,100         -         -         823         -           DURNBAUGH, GAYLE H         70         10,500         -         -         92         -           DURNM, GAYLE H         70         10,500         -         -         92         -           DURNM, GAYLE H         70         10,500         -         -         92         -           DURNM, MACH, GAYLE H         70         12,500         25,000         2,803         -         -           CAST BLUE HILL URNPROVEMENT         0         91,000         25,000         3,81,00         -         -           EAST BLUE HILL URNPROVEMENT         0         91,000         -         1,365         -           EAST BLUE HILL URNPROVEMENT         0         91,200         3,	DUPUY, YVAN	-	-	6,400	6,400	-	-
DURGIN, HUGH         2         71,100         -         -         622         -           DURGIN, HUGH         1         100,900         256,000         25,000         2,008         -           DURREA CATLE         13         122,200         260,200         -         3,346         -           DURREA GAYLE         13         122,200         260,200         -         3,346         -           DURNBAUGH, GAYLE H         5         117,500         37,500         31,000         4,505         -           DURNBAUGH, GAYLE H         70         10,500         -         -         92         -           DURNA GAYLE H         70         10,500         -         -         92         -           DURNA GAYLE AYLE H         5         55,900         32,000         -         4,509         -           STOLYMADE D. (14INT) & VIRGINIA         1         280,500         2,800         -         13,665         -           EAST BLUE HILL IMPROVEMENT         0         55,900         381,300         -         -         -           EAST BLUE HILL UNLAGE         1         377,000         4,300         31,000         -         -           EAST BLUE HILL UNL	DURGIN, ANN	26	112,800	-	-	987	-
DURGIN, HUGH         1         100,900         256,400         2,808         -           DURGER, BABOTT, LISA J         5         122,200         260,200         -         3,346         -           DURNER, BABOTT, LISA J         5         122,200         260,200         -         3,346         -           DURNAUGH, GAYLE         13         94,100         -         -         823         -           DURNAUGH, GAYLE H         70         10,500         -         -         92         -           DUNM, MIGH, GAYLE H         70         10,500         -         -         92         -           DUNM, WADE LIMPROVEMENT         0         55,500         32,200         88,100         -         -           CAST BLUE HILL LIMPROVEMENT         0         55,100         37,000         -         13,665         -           PARTHERSHIP         1         377,000         4,300         81,300         -         -           EAST BLUE HILL VILLAGE         1         377,000         -         849         -         -           EAST BLUE HILL VILLAGE         3         61,900         -         1,365         -           EAST BLUE HILL VILLAGE         3         <	DURGIN, HUGH	3	38,900	-	-	340	-
DURRIN, HUGH         2         71,300         -         -         624         -           DURREA LEG ABDOTT, LISA J         5         122,200         280,200         -         3,346         -           DURNBAUGH, GAYLE         0         600         -         -         5         -           DURNBAUGH, GAYLE         0         600         -         -         92         -           DURNBAUGH, GAYLE H         70         10,500         -         -         92         -           DURN MAUGH, GAYLE H         70         10,500         -         -         92         -           DURN MURDE D, (1/41NT)         VIRTOR         -         55,900         32,200         81,00         -         -           ASSOC.         -         581,900         97,800         -         13,665         -           PARTINERSHIP         -         581,900         4,500         341,300         -         -           EAST BLUE HILL WILLAGE         3         61,900         2,803         3,876         -           EATON, FAMURT TRUST OF 2011         2         86,000         89,400         -         1,535         -           EATON, FAMURA TRUST OF 2011         2<	DURGIN, HUGH	2	71,100	-	-	622	-
DURKEE ABBOTT, LISA J         5         122,200         260,200         -         3,346         -           DURNAUGH, GAYLE         13         94,100         -         -         823         -           DURNAUGH, GAYLE         5         187,500         387,500         31,000         4,585         -           DURNAUGH, GAYLE H         5         187,500         324,000         -         4,509         -           DURNAUGH, GAYLE H         70         10,500         224,400         -         4,509         -           CDUYM, WADE D, (1/4INT)         VIRGINIA         1         290,500         32,200         88,100         -         -           CAST BLUE HILL UILAGE         1         577,000         61,300         152,500         -         -           CAST BLUE HILL VILLAGE         1         577,000         -         849         -         -           CAST BLUE HILL VILLAGE         1         377,000         -         849         -         -           CAST BLUE HILL VILLAGE         1         97,000         -         -         849         -           CAST BLUE HILL VILLAGE         3         61,900         2         1,365         -         - <td></td> <td></td> <td>100,900</td> <td>256,400</td> <td>25,000</td> <td>2,908</td> <td>-</td>			100,900	256,400	25,000	2,908	-
DURNBAUGH, GAYLE         13         94,100         -         -         823         -           DURNBAUGH, GAYLE         0         600         -         -         5         -           DURNBAUGH, GAYLE         0         10,500         2.7.0         37,000         4,585         -           DURNBAUGH, GAYLE H         70         10,500         2.24,800         -         4,509         -           DUYM, WADE D. (1/4INT)         VITON         295,500         22,400         2.500         2,803         -           EAST BLUE HILL LIMPROVEMENT         0         55,900         32,200         88,100         -         -           EAST BLUE HILL LIBRARY         0         91,200         61,300         12,500         -         -           EAST BLUE HILL VILLAGE         1         377,000         4,500         381,000         -         -           EAST BLUE HILL VILLAGE         1         377,000         4,500         31,665         -         -           EAST BLUE HILL VILLAGE         1         290,300         351,100         25,000         3,885         -           EAST BLUE HILL VILLAGE         1         290,300         351,100         2,433         -	DURGIN, HUGH		71,300	-	-	624	-
DURNBAUGH, GAYLE         0         600         -         -         5         -           DURNBAUGH, GAYLE H         5         187,500         367,500         31,000         4,559         -           DURNBAUGH, GAYLE H         70         10500         -         92         -           DUYM, WADE D, (1/4INT)         VIRGINIA         1         290,500         224,800         -         4,509         -           CHYM (1/4 INT)         VIRGINIA         1         290,500         32,200         88,100         -         -           ASSOC.         EAST BLUE HILL LIBRARY         0         91,200         61,300         152,500         -         -           EAST BLUE HILL LIBRARY         0         91,200         61,300         152,500         -         -           EAST BLUE HILL VILLAGE         1         377,000         4,300         381,300         -         -           EAST BLUE HILL VILLAGE         1         377,000         -         -         849         -           EATON, DUANE         4         129,300         351,100         25,000         3,433         -           EATON, DUANE         4         140,000         221,900         31,000         2,433 </td <td></td> <td></td> <td></td> <td>260,200</td> <td>-</td> <td></td> <td>-</td>				260,200	-		-
DURNBAUGH, GAYLE H         5         187,500         367,500         31,000         4,885         -           DURNBAUGH, GAYLE H         70         10,500         -         -         45.09         -           DURM, WADE D, (1/4INT)         1         280,500         224,800         -         4,509         -           AST BLUE HILL IMPROVEMENT         0         55,900         322,00         88,100         -         -           ASTS BLUE HILL IMPROVEMENT         0         91,200         61,300         152,500         -         -           CAST BLUE HILL UILMPED         1         581,900         97,800         -         13,865         -           PARTHERSHIP         -         581,900         97,800         -         13,865         -           EAST BLUE HILL VILLAGE         1         377,000         4,300         381,300         -         -           EAST BLUE HILL VILLAGE         1         377,000         -         6.1,900         -         -           EAST BLUE HILL VILLAGE         1         377,000         -         5.00         5,33         -           EATON, RAUKE A         129,300         355,600         25,000         2,483         -      E				-	-		-
DURNBAUGH, GAYLE H         70         10,500         -         92         -           DUM, WADE D, (1/41/T) & VIRGINA         1         290,500         224,800         -         4,509         -           DYER, MICHAEL         3         91,000         254,300         25,000         2,803         -           EAST BLUE HILL IMPOVEMENT         0         55,900         32,200         88,100         -         -           EAST BLUE HILL LIMPOVEMENT         0         91,200         61,300         152,500         -         -           EAST BLUE HILL LILMTED         1         581,900         979,800         -         1.6,865         -           PARTNERSHIP         -         -         849         -         -         -           EAST BLUE HILL VILLAGE         1         377,000         -         -         849         -           EATON FAMILY TA SYNC OF 2011         2         86,000         51,000         3,885         -           EATON, JAKE A         4         12,9300         351,100         25,000         2,493         3,976           EATON, NAKE A         2         87,800         116,500         -         1,788         -           EATON, NULAKE A					-		-
DUYM, WADE D. (1/4INT)         VIRGINIA         1         290,500         224,800         -         4,509         -           K DUYM (1/4 INT)         VIRA         3         91,000         254,300         25,000         2,803         -           EAST BLUE HILL IMPROVEMENT         0         55,900         32,200         88,100         -         -           EAST BLUE HILL IBRARY         0         91,200         61,300         152,500         -         -           EAST BLUE HILL UILAGE         1         377,000         4,300         381,300         -         -           EAST BLUE HILL VILLAGE         3         61,900         -         61,900         -         -           EAST BLUE HILL VILLAGE         3         61,900         -         1,535         -         -           EAST BLUE HILL VILLAGE         3         97,000         -         -         849         -           EATON, NOXME RE ALE STATE TRUST         345         97,000         -         1,535         -           EATON, NOANE         4         129,300         355,600         25,000         5,433         -           EATON, NOANE         2         86,700         116,500         -         1,788				,			-
K DUYM (1/4 INT)         2         3         91,000         254,300         25,000         2,003         -           EAST BLUE HILL IMPROVEMENT         0         55,900         32,200         88,100         -         -           EAST BLUE HILL IMPROVEMENT         0         91,200         61,300         152,500         -         -           EAST BLUE HILL UMITED         1         581,900         979,800         -         13,665         -           PARTNERSHIP         -         -         64,900         24,300         381,300         -         -           EAST BLUE HILL VILLAGE         1         377,000         4,300         381,300         -         -           EAST BLUE HILL VILLAGE         1         377,000         -         -         849         -           EATON, DLAKE A         4         129,300         351,100         25,000         3,985         -           EATON, DLAKE A         4         1290,300         356,000         2,433         3,976           EATON, JOSHUA T         1         11         106,500         2,400         2,600         2,888         -           EATON, NICHOLAS P         2         87,800         116,500         1,788							-
DYER, MICHAEL         3         91,000         254,300         25,000         2,803         -           EAST BLUE HILL IMPROVEMENT         0         55,900         32,200         88,100         -         -           EAST BLUE HILL LIBRARY         0         91,200         61,300         152,500         -         -           EAST BLUE HILL VILLAGE         1         581,900         978,800         -         13,665         -           EAST BLUE HILL VILLAGE         1         377,000         4,300         381,300         -         -           EAST BLUE HILL VILLAGE         3         61,900         -         61,900         -         -           EAST BLUE HILL VILLAGE         3         61,900         -         61,900         -         -           EAST BLUE HILL VILLAGE         1         377,000         -         -         849         -           EAST BLUE HILL VILLAGE         1         10,900         351,100         2,493         3,976           EATON, NOLAT         1         1         106,500         24,600         2,500         2,493         3,976           EATON, NOLALE         1         106,000         15,500         5,433         -         -		1	290,500	224,800	-	4,509	-
EAST BLUE HILL IMPROVEMENT         0         55,900         32,200         88,100         -         -           ASSOC.         EAST BLUE HILL LIBRARY         0         91,200         61,300         152,500         -         -           EAST BLUE HILL LIBRARY         1         581,900         979,800         -         13,665         -           EAST BLUE HILL VILLAGE         1         377,000         4,300         381,300         -         -           EAST BLUE HILL VILLAGE         3         61,900         -         61,900         -         -           EAST BLUE HILL VILLAGE         3         45,900         -         -         849         -           EAST DRUE HILL VILLAGE         3         45,1900         -         -         849         -           EATON, AMILY TRUST OF 2011         2         86,000         89,400         -         1,535         -           EATON, JUANE         4         129,000         355,600         25,000         5,433         -           EATON, NUCHALA P         2         87,800         116,500         -         1,896         -           EATON, NUCHALA P         2         87,800         116,500         -         1,896		0	01.000	054.000	05 000	0.000	
ASSOC.         9         10         10         10         10         10         10         10         10         10         10						2,803	-
EAST BLUE HILL LIBRARY         0         91,200         61,300         152,500         -         -           PARTNERSHIP         -         581,900         979,800         -         13,665         -           EAST BLUE HILL VILLAGE         1         377,000         4,300         381,300         -         -           EAST BLUE HILL VILLAGE         3         61,900         -         61,900         -         -           EAST BLUE HILL VILLAGE         3         61,900         -         -         849         -           EAST BLUE HILL VILLAGE         3         67,000         -         -         849         -           EASTEN, RIVER REAL ESTATE TRUST         345         97,000         -         -         849         -           EATON, JAMES & CAROLE E.         1         280,300         355,600         25,000         5,433         -           EATON, JOSHUA T         11         106,500         248,600         25,000         2,888         -           EATON, NOND L         6         46,100         17,200         -         1,866         -           EATON, WILLIAM         3         90,400         183,500         2,000         1,312         - <tr< td=""><td></td><td>0</td><td>55,900</td><td>32,200</td><td>88,100</td><td>-</td><td>-</td></tr<>		0	55,900	32,200	88,100	-	-
EAST BLUE HILL LIMITED         1         581,900         979,800         -         13,665         -           PARTNERSHIP         1         377,000         4,300         381,300         -         -           EAST BLUE HILL VILLAGE         3         61,900         -         -         849         -           EAST BLUE HILL VILLAGE         3         61,900         -         -         849         -           EAST BLUE HILL VILLAGE         3         97,000         -         -         849         -           EATON FAMILY TRUST OF 2011         2         86,000         89,400         -         1,535         -           EATON, DLANE         4         129,300         351,100         25,000         3,985         -           EATON, JAMES & CAROLE E.         1         290,300         355,600         25,000         2,488         -           EATON, NICHOLAS P         2         87,800         116,500         -         1,788         -           EATON, ROBERT         1         104,500         12,200         -         1,896         -           EATON, ROBERT         1         180,800         25,000         1,332         -           EATON, ROBERT		0	01 200	61 200	150 500		
PARTNERSHIP         377,000         4,300         381,300         -         -           EAST BLUE HILL VILLAGE         1         377,000         4,300         381,300         -         -           EAST BLUE HILL VILLAGE         3         61,900         -         61,900         -         -           EASTERN RIVER REAL ESTATE TRUST         345         97,000         -         -         849         -           EATON, BLAKE A         4         129,300         351,100         25,000         3,985         -           EATON, DUANE         4         94,000         221,900         31,000         2,493         3,976           EATON, JAMES & CAROLE E.         1         290,300         355,600         25,000         5,433         -           EATON, JOSHUA T         11         106,500         248,600         25,000         2,888         -           EATON, NICHOLAS P         2         87,800         116,500         -         1,788         -           EATON, RUTHANN         30         33,200         -         -         291         -           EATON, WILLIAM         29         127,000         57,400         -         1,614         1,664           EBA						12 665	-
EAST BLUE HILL VILLAGE         1         377,000         4,300         381,300         -         -           EAST BLUE HILL VILLAGE         3         61,900         -         61,900         -         -           IMPROVEMENT ASSOC         -         61,900         -         849         -           EATENR NIVER REAL ESTATE TRUST         345         97,000         -         -         849         -           EATON, MURER REAL ESTATE TRUST         44         129,300         351,100         25,000         3,985         -           EATON, JUANE         4         94,000         221,900         31,000         2,493         3,976           EATON, JUANES & CAROLE E.         11         106,500         248,600         25,000         2,888         -           EATON, NUCHOLAS P         2         87,800         116,500         -         1,788         -           EATON, ROBERT         1         104,500         112,200         -         1,896         -           EATON, NULLIAM         3         90,400         183,500         25,000         2,178         -           EATON, NULLIAM         3         90,400         183,500         25,000         1,644         -      <		I	561,900	979,000	-	13,005	-
EAST BLUE HILL VILLAGE         3         61,900         -         61,900         -         -           IMPROVEMENT ASSOC         EASTERN RIVER REAL ESTATE TRUST         345         97,000         -         -         849         -           EATON FAMILY TRUST OF 2011         2         86,000         89,400         -         1.535         -           EATON, BLAKE A         4         129,300         351,100         25,000         3,985         -           EATON, JAMES & CAROLE E.         1         290,300         355,600         26,000         5,433         -           EATON, NCHOLAS P         2         87,800         116,500         -         1,788         -           EATON, NCHOLAS P         2         87,800         116,500         -         1,896         -           EATON, RUTHANN         30         33,200         -         -         291         -           EATON, WILLIAM         29         127,000         57,400         -         1,816         -           EATON, RUTHANN         3         90,400         183,500         25,000         2,178         -           EATON, WILLIAM         29         127,000         57,400         -         1,614		1	377 000	4 300	381 300		_
IMPROVEMENT ASSOC           EASTERN RIVER REAL ESTATE TRUST         345         97,000         -         -         849         -           EATON, FAMILY TRUST OF 2011         2         86,000         89,400         -         1,535         -           EATON, BLAKE A         4         129,300         351,100         25,000         3,985         -           EATON, DUANE         4         94,000         221,900         31,000         2,493         3,976           EATON, JOSHUA T         11         106,500         248,600         25,000         2,488         -           EATON, NICHOLAS P         2         87,800         116,500         -         1,788         -           EATON, RAYMOND L         6         46,100         17,200         -         554         -           EATON, RAYMOND L         6         46,100         17,200         -         1,896         -           EATON, WILLIAM         30         33,200         -         -         291         -         1,816         -           EATON, WILLIAM         29         127,000         57,400         -         1,614         1,664           EBERT, ROBERT         1         86,000         109,200<				-,500	,	-	-
EASTERN RIVER REAL ESTATE TRUST         345         97,000         -         -         849         -           EATON FAMILY TRUST OF 2011         2         86,000         89,400         -         1,535         -           EATON, BLAKE A         4         129,300         351,100         22,6000         3,985         -           EATON, JUANE         4         94,000         221,900         31,000         2,493         3,976           EATON, JAMES & CAROLE E.         1         290,300         355,600         25,000         2,488         -           EATON, JOSHUA T         11         106,500         248,600         25,000         2,888         -           EATON, ROPERT         1         104,500         112,200         -         1,886         -           EATON, WILLIAM         3         90,400         183,500         25,000         2,178         -           EATON, WILLIAM         29         127,000         57,400         -         1,614         1,664           EDERT, ROBERT         1         180,800         262,200         31,000         3,605         -           EATON, WILLIAM         3         95,500         -         -         86         - <td></td> <td>0</td> <td>01,000</td> <td></td> <td>01,000</td> <td></td> <td></td>		0	01,000		01,000		
EATON FAMILY TRUST OF 2011         2         86,000         89,400         -         1,535         -           EATON, BLAKE A         4         129,300         351,100         25,000         3,985         -           EATON, JUANE         4         94,000         221,900         31,000         2,493         3,976           EATON, JOSHUA T         11         106,500         248,600         25,000         2,888         -           EATON, NICHOLAS P         2         87,800         116,500         -         1,788         -           EATON, ROBERT         1         104,500         112,200         -         554         -           EATON, RUHANN         30         332,00         -         -         291         -           EATON, WILLIAM         3         90,400         183,500         25,000         2,178         -           EATON, WILLIAM         29         127,000         57,400         -         1,614         1,664           EBERT, ROBERT         1         68,000         109,200         25,000         1,332         -           ECKARD, RANDY         1         180,800         262,000         3,065         -         -           EDMO		345	97 000	-	-	849	-
EATON, BLAKE A         4         129,300         351,100         25,000         3,985         -           EATON, DUANE         4         94,000         221,900         31,000         2,493         3,976           EATON, JAMES & CAROLE E.         1         290,300         355,600         25,000         2,488         -           EATON, NCHOLAS P         2         87,800         116,500         -         1,788         -           EATON, RAYMOND L         6         46,100         17,200         -         554         -           EATON, RAYMOND L         6         46,100         17,200         -         1,896         -           EATON, RAYMOND L         6         46,100         17,200         -         1,896         -           EATON, RUTHANN         30         33,200         -         -         2,911         -           EATON, WILLIAM         3         90,400         183,500         25,000         1,332         -           EATON, WILLIAM         3         95,000         -         -         836         -           EDKTR, ROBERT         1         168,000         169,200         25,000         1,332         -           EOKARD, RANDY<					-		-
EATON, DUANE         4         94,000         221,900         31,000         2,493         3,976           EATON, JAMES & CAROLE E.         1         290,300         355,600         25,000         5,433         -           EATON, JOSHUA T         11         106,500         248,600         25,000         2,888         -           EATON, NCHOLAS P         2         87,800         116,500         -         1,788         -           EATON, ROBERT         1         104,500         112,200         -         1,896         -           EATON, ROBERT         1         104,500         118,200         2,178         -         291         -           EATON, WILLIAM         3         90,400         183,500         25,000         2,178         -           EATON, WILLIAM         29         127,000         57,400         -         1,614         1,664           EBERT, ROBERT         1         68,000         109,200         25,000         1,332         -           ECKARD, RANDY         1         180,800         26,200         31,000         3,605         -           EDMONDS, JOHN         -         -         5,200         7,654         -         -							-
EATON, JAMES & CAROLE E.         1         290,300         355,600         25,000         5,433         -           EATON, JOSHUA T         11         106,500         248,600         25,000         2,888         -           EATON, NICHOLAS P         2         87,800         116,500         -         1,788         -           EATON, RAYMOND L         6         46,100         17,200         -         554         -           EATON, ROBERT         1         104,500         112,200         -         1,896         -           EATON, RUTHANN         30         33,200         -         -         291         -           EATON, WILLIAM         29         127,000         57,400         -         1,614         1,664           EBERT, ROBERT         1         180,800         262,200         31,000         3,605         -           ECKARD, RANDY         1         180,800         262,000         1,935         -         -           EDMONDS, JOHN         -         -         5,200         5,200         -         -           EDWARDSON, SUSAN STONE         3         85,500         163,400         -         2,178         7           ELLOT, BRANDT							3.976
EATON, JOSHUA T         11         106,500         248,600         25,000         2,888         -           EATON, NICHOLAS P         2         87,800         116,500         -         1,788         -           EATON, RAYMOND L         6         46,100         17,200         -         554         -           EATON, ROBERT         1         104,500         112,200         -         1,896         -           EATON, RUHLANN         30         33,200         -         -         291         -           EATON, WILLIAM         3         90,400         183,500         25,000         2,178         -           EATON, WILLIAM         29         127,000         57,400         -         1,614         1,664           EBERT, ROBERT         1         86,000         109,200         25,000         1,332         -           ECKARD, RANDY         1         180,800         262,200         31,000         3,605         -           EDMONDS, JOHN         -         -         5,200         -         -         6           EDWARDSON, ELIZABETH S         2         88,900         810,800         25,000         7,654         -           ELWARDSON, SUSAN STO							-
EATON, NICHOLAS P         2         87,800         116,500         -         1,788         -           EATON, RAYMOND L         6         46,100         17,200         -         554         -           EATON, ROBERT         1         104,500         112,200         -         1,896         -           EATON, RUTHANN         30         33,200         -         -         291         -           EATON, WILLIAM         3         90,400         183,500         25,000         2,178         -           EATON, WILLIAM         29         127,000         57,400         -         1,614         1,664           EBERT, ROBERT         1         86,000         109,200         25,000         1,332         -           ECKARD, RANDY         1         180,800         262,200         31,000         3,605         -           EDMONDS, JOHN         -         -         5,200         -         -         836           EDWARDSON, SUSAN STONE         3         85,500         163,400         -         2,178         7           ELY, DONALD         5         188,000         318,300         25,000         7,654         -           ELUZABETH BRAVO BENSON TRUST		11					-
EATON, RAYMOND L646,10017,200-554-EATON, ROBERT1104,500112,200-1,896-EATON, RUTHANN3033,200291-EATON, WILLIAM390,400183,50025,0002,178-EATON, WILLIAM29127,00057,400-1,6141,664EBERT, ROBERT168,000109,20025,0001,332-ECKARD, RANDY1180,800262,20031,0003,605-ECKERDT, JILL395,500836-EDMONDS, JOHN5,2001,935EDWARDSON, ELIZABETH S288,900810,80025,0001,935-EDWARDSON, SUSAN STONE385,500163,400-2,1787ELEY, DONALD5188,000318,30025,0004,211-ELLIOT, BRANDT R-175,000279,100-3,973-ELLIOT, HENRY391,00082,00025,0001,349-ELLIOTT, HENRY391,00082,00025,0001,369-ELLIOTT, HENRY391,00082,00025,0001,369-ELLIOTT, HENRY391,00082,00013,669EMERA MAINE1235,0001,113,000-12,608-EMERA MAINE710,70094 <td></td> <td></td> <td></td> <td></td> <td></td> <td></td> <td>-</td>							-
EATON, ROBERT1104,500112,200-1,896-EATON, RUTHANN3033,200291-EATON, RUTHANN3033,200291-EATON, WILLIAM390,400183,50025,0002,178-EATON, WILLIAM29127,00057,400-1,6141,664EBERT, ROBERT168,000109,20025,0001,332-ECKARD, RANDY1180,800262,20031,0003,605-ECKERDT, JILL395,500836-EDMONDS, JOHN5,2005,200EDMANDSON, ELIZABETH S288,900810,80025,0001,935-EDWARDSON, SUSAN STONE385,500163,400-2,1787ELEY, DONALD5188,000318,30025,0004,211-ELIOT, BRANDT R-175,000279,100-3,973-ELLIOTT, ELIZABETH M1235,000679,50025,0007,783-ELLIOTT, HENRY391,00088,20025,0001,349-EMERA MAINE12106,80049,700-1,369-EMERSON, BRAD139,80015,100-448-EMERSON, BRAD W1139,800106,30025,0001,935-EMERSON, BRAD W1139,800106,30025,000					-		-
EATON, RUTHANN         30         33,200         -         -         291         -           EATON, WILLIAM         3         90,400         183,500         25,000         2,178         -           EATON, WILLIAM         29         127,000         57,400         -         1,614         1,664           EBERT, ROBERT         1         68,000         109,200         25,000         1,332         -           ECKARD, RANDY         1         180,800         262,200         31,000         3,605         -           ECKARD, JOHN         -         -         5,200         5,200         -         -           EDMONDS, JOHN         -         -         5,200         1,935         -         -           EDWARDSON, ELIZABETH S         2         88,900         810,800         25,000         1,935         -           EDWARDSON, SUSAN STONE         3         85,500         163,400         -         2,178         7           ELIZABETH BRAVO BENSON TRUST         1         614,600         901,600         -         13,267         -           ELLIOT, ELIZABETH M         1         235,000         679,500         25,000         7,783         -		1			-		-
EATON, WILLIAM29127,00057,400-1,6141,664EBERT, ROBERT168,000109,20025,0001,332-ECKARD, RANDY1180,800262,20031,0003,605-ECKRDT, JILL395,500836-EDMONDS, JOHN5,2005,200EDMONDS, JOHN6100,500145,60025,0001,935-EDWARDSON, ELIZABETH S288,900810,80025,0007,654-EDWARDSON, SUSAN STONE385,500163,400-2,1787ELEY, DONALD5188,000318,30025,0004,211-ELIZABETH BRAVO BENSON TRUST1614,600901,600-13,267-ELLIOT, HENRY391,00088,20025,0007,783-ELLIOTT, HENRY391,00088,20025,0001,349-ELLSWORTH HOLDING, LLC1327,9001,113,000-12,608-EMERA MAINE710,70094-EMERSON, BRAD136,10015,100-448-EMERSON, BRAD W1139,800106,30025,0001,935-EMERSON, BRAD W1104,00055,30025,0001,035-EMERTON, HAROLD L168,00016,40025,000520965		30		-	-		-
EBERT, ROBERT         1         68,000         109,200         25,000         1,332         -           ECKARD, RANDY         1         180,800         262,200         31,000         3,605         -           ECKARD, RANDY         1         180,800         262,200         31,000         3,605         -           ECKERDT, JILL         3         95,500         -         -         836         -           EDMONDS, JOHN         -         -         5,200         5,200         -         -           EDWARDSON, ELIZABETH S         2         88,900         810,800         25,000         7,654         -           EDWARDSON, SUSAN STONE         3         85,500         163,400         -         2,178         7           ELEY, DONALD         5         188,000         318,300         25,000         4,211         -           ELIZABETH BRAVO BENSON TRUST         1         614,600         901,600         -         13,267         -           ELLIOT, BRANDT R         -         175,000         279,100         -         3,973         -           ELLIOTT, HENRY         3         91,000         88,200         25,000         1,349         - <t< td=""><td>EATON, WILLIAM</td><td>3</td><td></td><td>183,500</td><td>25,000</td><td>2,178</td><td>-</td></t<>	EATON, WILLIAM	3		183,500	25,000	2,178	-
ECKARD, RANDY         1         180,800         262,200         31,000         3,605         -           ECKERDT, JILL         3         95,500         -         -         836         -           EDMONDS, JOHN         -         -         5,200         5,200         -         -           EDMONDS, JOHN         6         100,500         145,600         25,000         1,935         -           EDWARDSON, ELIZABETH S         2         88,900         810,800         25,000         7,654         -           EDWARDSON, SUSAN STONE         3         85,500         163,400         -         2,178         7           ELEY, DONALD         5         188,000         318,300         25,000         4,211         -           ELLIZABETH BRAVO BENSON TRUST         1         614,600         901,600         -         13,267         -           ELLIOT, BRANDT R         -         175,000         279,100         -         3,973         -           ELLIOTT, HENRY         3         91,000         88,200         25,000         1,349         -           ELLSWORTH HOLDING, LLC         1         327,900         1,113,000         -         1,369         -	EATON, WILLIAM	29	127,000	57,400	-	1,614	1,664
ECKERDT, JILL         3         95,500         -         -         836         -           EDMONDS, JOHN         -         -         5,200         5,200         -	EBERT, ROBERT	1	68,000	109,200	25,000	1,332	-
EDMONDS, JOHN         -         5,200         5,200         -         -           EDMONDS, JOHN         6         100,500         145,600         25,000         1,935         -           EDWARDSON, ELIZABETH S         2         88,900         810,800         25,000         7,654         -           EDWARDSON, SUSAN STONE         3         85,500         163,400         -         2,178         7           ELEY, DONALD         5         188,000         318,300         25,000         4,211         -           ELIZABETH BRAVO BENSON TRUST         1         614,600         901,600         -         13,267         -           ELLIOT, BRANDT R         -         175,000         279,100         -         3,973         -           ELLIOTT, ELIZABETH M         1         235,000         68,200         25,000         1,349         -           ELLIOTT, HENRY         3         91,000         88,200         25,000         1,349         -           ELLSWORTH HOLDING, LLC         1         327,900         1,113,000         -         1,369         -           EMERA MAINE         7         10,700         -         -         94         -           EMERSON	ECKARD, RANDY	1	180,800	262,200	31,000	3,605	-
EDMONDS, JOHN         6         100,500         145,600         25,000         1,935         -           EDWARDSON, ELIZABETH S         2         88,900         810,800         25,000         7,654         -           EDWARDSON, SUSAN STONE         3         85,500         163,400         -         2,178         7           ELEY, DONALD         5         188,000         318,300         25,000         4,211         -           ELIZABETH BRAVO BENSON TRUST         1         614,600         901,600         -         13,267         -           ELLIOT, BRANDT R         -         175,000         279,100         -         3,973         -           ELLIOTT, ELIZABETH M         1         235,000         68,200         25,000         1,349         -           ELLIOTT, HENRY         3         91,000         88,200         25,000         1,349         -           ELLSWORTH HOLDING, LLC         1         327,900         1,113,000         -         1,369         -           EMERA MAINE         7         10,700         -         -         94         -           EMERSON, BRAD         1         36,100         15,100         -         448         -      <	ECKERDT, JILL	3	95,500	-	-	836	-
EDWARDSON, ELIZABETH S         2         88,900         810,800         25,000         7,654         -           EDWARDSON, SUSAN STONE         3         85,500         163,400         -         2,178         7           ELEY, DONALD         5         188,000         318,300         25,000         4,211         -           ELEY, DONALD         5         188,000         318,300         25,000         4,211         -           ELLIZABETH BRAVO BENSON TRUST         1         614,600         901,600         -         13,267         -           ELLIOT, BRANDT R         -         175,000         279,100         -         3,973         -           ELLIOTT, ELIZABETH M         1         235,000         679,500         25,000         7,783         -           ELLIOTT, HENRY         3         91,000         88,200         25,000         1,349         -           ELLSWORTH HOLDING, LLC         1         327,900         1,113,000         -         1,369         -           EMERA MAINE         12         106,800         49,700         -         94         -           EMERSON, BRAD         1         36,100         15,100         -         448         - <td>EDMONDS, JOHN</td> <td>-</td> <td>-</td> <td>5,200</td> <td>5,200</td> <td>-</td> <td>-</td>	EDMONDS, JOHN	-	-	5,200	5,200	-	-
EDWARDSON, SUSAN STONE         3         85,500         163,400         -         2,178         7           ELEY, DONALD         5         188,000         318,300         25,000         4,211         -           ELIZABETH BRAVO BENSON TRUST         1         614,600         901,600         -         13,267         -           ELLIOT, BRANDT R         -         175,000         279,100         -         3,973         -           ELLIOTT, ELIZABETH M         1         235,000         679,500         25,000         7,783         -           ELLIOTT, HENRY         3         91,000         88,200         25,000         1,349         -           ELLSWORTH HOLDING, LLC         1         327,900         1,113,000         -         12,608         -           EMERA MAINE         12         106,800         49,700         -         1,369         -           EMERSON, BRAD         1         36,100         15,100         -         448         -           EMERSON, BRAD W         1         139,800         106,300         25,000         1,935         -           EMERTON, HAROLD L         1         68,000         16,400         25,000         520         965 <td>EDMONDS, JOHN</td> <td>6</td> <td>100,500</td> <td>145,600</td> <td>25,000</td> <td>1,935</td> <td>-</td>	EDMONDS, JOHN	6	100,500	145,600	25,000	1,935	-
ELEY, DONALD         5         188,000         318,300         25,000         4,211         -           ELIZABETH BRAVO BENSON TRUST         1         614,600         901,600         -         13,267         -           ELLIOT, BRANDT R         -         175,000         279,100         -         3,973         -           ELLIOTT, ELIZABETH M         1         235,000         679,500         25,000         7,783         -           ELLIOTT, ELIZABETH M         1         235,000         679,500         25,000         1,349         -           ELLIOTT, HENRY         3         91,000         88,200         25,000         1,349         -           ELLSWORTH HOLDING, LLC         1         327,900         1,113,000         -         12,608         -           EMERA MAINE         12         106,800         49,700         -         1,369         -           EMERSON, BRAD         1         36,100         15,100         -         448         -           EMERSON, BRAD W         1         139,800         106,300         25,000         1,935         -           EMERTON, HAROLD L         1         68,000         16,400         25,000         520         965	EDWARDSON, ELIZABETH S	2	88,900	810,800	25,000	7,654	-
ELIZABETH BRAVO BENSON TRUST         1         614,600         901,600         -         13,267         -           ELLIOT, BRANDT R         -         175,000         279,100         -         3,973         -           ELLIOT, ELIZABETH M         1         235,000         679,500         25,000         7,783         -           ELLIOTT, ELIZABETH M         1         235,000         679,500         25,000         1,349         -           ELLIOTT, HENRY         3         91,000         88,200         25,000         1,349         -           ELLSWORTH HOLDING, LLC         1         327,900         1,113,000         -         12,608         -           EMERA MAINE         12         106,800         49,700         -         1,369         -           EMERSON, BRAD         1         36,100         15,100         -         448         -           EMERSON, BRAD W         1         139,800         106,300         25,000         1,935         -           EMERTON, HAROLD L         1         68,000         16,400         25,000         520         965           EMERTON, JULIA         1         104,000         55,300         25,000         1,211 <td>EDWARDSON, SUSAN STONE</td> <td>3</td> <td>85,500</td> <td>163,400</td> <td>-</td> <td>2,178</td> <td>7</td>	EDWARDSON, SUSAN STONE	3	85,500	163,400	-	2,178	7
ELLIOT, BRANDT R         -         175,000         279,100         -         3,973         -           ELLIOTT, ELIZABETH M         1         235,000         679,500         25,000         7,783         -           ELLIOTT, HENRY         3         91,000         88,200         25,000         1,349         -           ELLSWORTH HOLDING, LLC         1         327,900         1,113,000         -         12,608         -           EMERA MAINE         12         106,800         49,700         -         1,369         -           EMERA MAINE         7         10,700         -         -         94         -           EMERSON, BRAD         1         36,100         15,100         -         448         -           EMERSON, BRAD W         1         139,800         106,300         25,000         1,935         -           EMERTON, HAROLD L         1         68,000         16,400         25,000         520         965           EMERTON, JULIA         1         104,000         55,300         25,000         1,121	ELEY, DONALD	5	188,000	318,300	25,000	4,211	-
ELLIOTT, ELIZABETH M         1         235,000         679,500         25,000         7,783         -           ELLIOTT, HENRY         3         91,000         88,200         25,000         1,349         -           ELLSWORTH HOLDING, LLC         1         327,900         1,113,000         -         12,608         -           EMERA MAINE         12         106,800         49,700         -         1,369         -           EMERA MAINE         7         10,700         -         -         94         -           EMERSON, BRAD         1         36,100         15,100         -         448         -           EMERSON, BRAD W         1         139,800         106,300         25,000         1,935         -           EMERTON, HAROLD L         1         68,000         16,400         25,000         520         965           EMERTON, JULIA         1         104,000         55,300         25,000         1,175         1,211	ELIZABETH BRAVO BENSON TRUST	1	614,600	901,600	-	13,267	-
ELLIOTT, HENRY         3         91,000         88,200         25,000         1,349         -           ELLSWORTH HOLDING, LLC         1         327,900         1,113,000         -         12,608         -           EMERA MAINE         12         106,800         49,700         -         1,369         -           EMERA MAINE         7         10,700         -         -         94         -           EMERSON, BRAD         1         36,100         15,100         -         448         -           EMERSON, BRAD W         1         139,800         106,300         25,000         1,935         -           EMERTON, HAROLD L         1         68,000         16,400         25,000         520         965           EMERTON, JULIA         1         104,000         55,300         25,000         1,175         1,211	ELLIOT, BRANDT R	-	175,000	279,100	-	3,973	-
ELLSWORTH HOLDING, LLC         1         327,900         1,113,000         -         12,608         -           EMERA MAINE         12         106,800         49,700         -         1,369         -           EMERA MAINE         7         10,700         -         -         94         -           EMERSON, BRAD         1         36,100         15,100         -         448         -           EMERSON, BRAD W         1         139,800         106,300         25,000         1,935         -           EMERTON, HAROLD L         1         68,000         16,400         25,000         520         965           EMERTON, JULIA         1         104,000         55,300         25,000         1,175         1,211	ELLIOTT, ELIZABETH M	1	235,000	679,500	25,000	7,783	-
EMERA MAINE         12         106,800         49,700         -         1,369         -           EMERA MAINE         7         10,700         -         -         94         -           EMERSON, BRAD         1         36,100         15,100         -         448         -           EMERSON, BRAD         1         139,800         106,300         25,000         1,935         -           EMERTON, HAROLD L         1         68,000         16,400         25,000         520         965           EMERTON, JULIA         1         104,000         55,300         25,000         1,175         1,211	ELLIOTT, HENRY	3	91,000	88,200	25,000	1,349	-
EMERA MAINE         7         10,700         -         -         94         -           EMERSON, BRAD         1         36,100         15,100         -         448         -           EMERSON, BRAD         1         139,800         106,300         25,000         1,935         -           EMERTON, HAROLD L         1         68,000         16,400         25,000         520         965           EMERTON, JULIA         1         104,000         55,300         25,000         1,175         1,211	ELLSWORTH HOLDING, LLC	1	327,900	1,113,000	-	12,608	-
EMERSON, BRAD         1         36,100         15,100         -         448         -           EMERSON, BRAD W         1         139,800         106,300         25,000         1,935         -           EMERTON, HAROLD L         1         68,000         16,400         25,000         520         965           EMERTON, JULIA         1         104,000         55,300         25,000         1,175         1,211	EMERA MAINE		106,800	49,700	-	1,369	-
EMERSON, BRAD W         1         139,800         106,300         25,000         1,935         -           EMERTON, HAROLD L         1         68,000         16,400         25,000         520         965           EMERTON, JULIA         1         104,000         55,300         25,000         1,175         1,211	EMERA MAINE		10,700	-	-	94	-
EMERTON, HAROLD L         1         68,000         16,400         25,000         520         965           EMERTON, JULIA         1         104,000         55,300         25,000         1,175         1,211							-
EMERTON, JULIA 1 104,000 55,300 25,000 1,175 1,211	,						
EMERTON, KRISY 0 81,700 70,900 25,000 1,117 -							
	EMERTON, KRISY	0	81,700	70,900	25,000	1,117	-

EMERTON, LEONARD         1         124,900         102,700         25,000         1,773         -           EMERTON, LINWOOD         2         87,700         28,000         2,000         3,119         -           EMERTON, LINWOOD         2         77,000         84,800         -         1,355         -           EMERTON, LINWOOD         2         77,000         86,200         -         981         -           EMERTON, LINWOOD         2         77,000         86,200         -         361         -           EMERTON, VINDON A         3         72,600         86,200         -         361         -           EMERTON, VINDON A         3         72,400         331,100         25,000         3,312         -           EMERTON, VINLIAM         2         72,400         331,000         25,000         4,659         -           EMERTON, VINLIAM         2         72,400         31,000         25,000         4,659         -           EMERTON, VINLIAM         2         77,400         25,000         4,659         -         -           EMERTON, VINLIAM         2         77,000         46,000         1,000         2,577         -           EMIA		ACRES			EXEMPT		CURRENT DUE
ENERTION, LINWOOD         6         151,300         25,000         3,119         -           EMERTION, LINWOOD         2         70,000         84,800         -         1,355         -           EMERTION, LINWOOD         3         72,2600         33,900         25,000         869         -           EMERTION, LINWOON         2         77,000         53,300         25,000         86,20         -         1,345         -           EMERTION, LINWOON         3         72,260         31,100         25,000         3,312         -           EMERTION, WILLIAM         2         72,400         331,100         25,000         3,132         -           EMERTION, WILLIAM         2         72,400         331,000         25,000         4,103         -           EMERTION, WILLIAM         2         182,000         220,200         31,000         2,557         -           EMELEN, GEORE         64         197,200         44,7400         -         11,274         -           ENSWORTH, TIMOTHY         7         93,400         467,100         2,500         -         -           EVANS, RICHARD H         2         120,600         338,000         1,085,000         -							-
EMERTION, LINWOOD         2         70,000         84,800         -         1,385         -           EMERTION, LINWOON         3         72,600         85,300         25,000         869         -           EMERTION, LINWOON A         3         72,500         86,200         -         1,389         2,549           EMERTION, SHERWOOD         1         52,700         17,500         301         -         419         -           EMERTION, SHERWOOD         2         72,400         331,100         25,000         4,659         -           EMERTION, WILLIAM         2         72,400         330,00         25,000         4,659         -           EMERTION, SHERWORD         2         70,400         57,400         -         413         -           EMERTION, SHERWORD         2         70,400         31,000         2,557         -         -           EMERTION, SHERWORD         10,800         -         48,500         31,000         2,557         -           ENNS, LISA T         2         70,300         47,100         5,112,000         -         3,12         -           ENNS, LISA T         2         71,400         7,1000         5,123,000         -							-
EINERTION, LINNOOD M         3         72,600         95,900         -         981         -           EIMERTION, LINDON A         2         77,000         53,300         25,000         8689         -           EIMERTION, SHERWOOD         1         52,700         17,500         -         614         -           EIMERTION, STACY         8         41,300         -         -         419         -           EIMERTION, WILLIAM         2         72,400         381,000         25,000         3,312         -           EIMEN, GEORGE         64         197,200         381,000         25,000         4,609         -           EIMLEN, GEORGE         64         197,200         380,300         2,557         -         -           EIMANOUEL         2         89,200         231,400         -         -         -         -           EINS LISA T         2         714,000         55,000         11,274         -							-
EMERTON, LYNDON         2         71,000         53,300         25,000         889         -           EMERTON, SIRERWOOD         1         52,700         17,50         17,500         17,500 <td></td> <td></td> <td></td> <td></td> <td></td> <td></td> <td></td>							
EMERTION, LYNDON A         3         72.500         86.200         -         1.389         2.549           EMERTION, SHERWODD         1         52.700         17.500         -         614         -           EMERTION, SHERWODD         2         72.400         331.100         -         419         -           EMERTION, WILLIAM         2         72.400         331.100         25.000         3.459         -           EMLEN, GEORGE         64         197.200         380.300         25.000         4.659         -           EMMANOUEL         2         89.200         291.400         -         3.30         -           ENSURKEMER, BRENDA         8         103.000         27.400         -         11.274         -           ENNORTH, TIMOTHY J         7         93.400         447.100         25.000         4.66         -           EVANS, ICHARDA         5         12.000         33.000         1.058.00         -         -           EVANS, ICHARDA         5         12.000         35.000         -         3.123         -           EVANS, ICHARDA         5         18.100         49.900         -         4.80         -           EVANS, ICHARA				,			-
EMERTION, SHERWOOD         1         52,700         17,500         -         614         -           EMERTION, WILLIAM         3         47,900         -         -         361         -           EMERTION, WILLIAM         2         72,400         381,100         25,000         3,312         -           EMLEN, ARETTE         15         138,500         303,000         -         4,103         -           EMMEN, MARTTE         15         138,500         303,000         -         3,330         -           ENAGLEKEMER, BRENDA         8         103,000         22,500         4,103         -         -           ENSLISE, MER, BRENDA         8         103,000         22,500         4,600         -         -           ENSCOPAL CHURCH         5         120,000         98,000         1,058,000         -         -           EVANS, RICHARD H, & CARLA E.         11         610,200         1,516,300         25,000         18,388         -           EVANS, RICHARD H, & CARLA E.         11         618,200         31,000         3,712         -           FANENKE, REMANA         8         188,200         106,100         25,000         6         - <t< td=""><td>,</td><td></td><td></td><td></td><td></td><td></td><td>-</td></t<>	,						-
EMERTION, STACY         8         41,300         -         -         861         -           EMERTION, WILLIAM         3         47,900         -         -         419         -           EMERTION, WILLIAM         2         72,400         331,100         25,000         4,669         -           EMLEN, ADRETTE         15         138,500         300,400         -         4,103         -           ENAMENUEL         2         89,200         291,400         -         3,330         -           ENAMENUEL         2         714,000         574,400         -         1,030,000         2,5500         4,668         -           ENNIS, LISA T         2         714,000         574,400         -         112,74         -           ESTRES, WILLIAM         2         70,300         49,500         1,058,600         -         -         122,200         1,127         -           EVANS, HOWARD M         5         121,600         25,000         4,680         -         -           EVANS, HOWARD M         2         133,200         2,400         -         4,870         -           FANLER, MARGELA         -         132,200         1,1157         -							
EMERTON, WILLIAM         3         47,900         -         -         419         -           EMER, GEORGE         64         197,00         30,100         25,000         3,313         -           EMLEN, GEORGE         64         197,00         30,300         -         4,103         -           EMLEN, MARTTE         15         138,500         330,400         -         3,330         -           EMALEN, MERCRER, BRENDA         8         103,000         220,200         31,000         2,557         -           ENNUR, LISA T         2         714,000         574,400         -         11,274         -           ENWORTH, TIMOTHY J         7         73400         467,100         25,000         4,686         -           EVANS, RICHARD H, & CARLA E.         11         610,200         1,563,00         25,000         18,388         -           FALLS BRIDGE STOPAGE         2         138,100         429,900         -         4,680         -           FANEND, A CARLA E.         11         1516,300         25,000         1,572         -           FALLS BRIDGE STOPAGE         2         138,00         429,900         -         4,680         - <td< td=""><td></td><td></td><td></td><td>17,500</td><td>-</td><td></td><td></td></td<>				17,500	-		
EMERTON, WILLIAM         2         72,400         33,11,00         25,000         3,312         -           EMLEN, GEORGE         64         197,200         380,300         25,000         4,603         -           EMMLEN, JANETTE         15         138,500         302,400         -         3,330         -           ENMELKEMIER, BRENDA         8         103,000         254,400         -         1,274         -           ENNIS, ILSA T         2         714,000         574,400         -         1,274         -           ENWORTH, TIMOTHY J         7         93,400         467,100         25,000         4,686         -           EVISCOPAL CHURCH         5         120,600         93,8000         1,058,600         -         -           ESTRES, WILLIAM         2         70,300         49,500         -         3,123         -           EVANS, HOWARD M         5         121,900         25,000         1,838         -         -           FAILES RINGELA         -         132,200         -         1,1157         -         -           FAMEN, ANGELA         -         -         32,400         25,000         1,3330         -           FAMEN, M				-	-		-
EMLEN, GEORGE         64         197,200         360,300         25,000         4,659         -           EMLEN, JANETTE         15         138,500         330,400         -         4,133         -           EMMANDULL         2         8900         221,400         -         3,330         -           ENGELKEMIER, BRENDA         8         103,000         220,200         31,000         2,557         -           ENWORTH, TIMOTHY J         7         93,400         467,100         25,000         4,688         -           EPISCOPAL CHURCH         5         120,600         938,000         1,088,600         -         -           ESTATE OF RODERICK EATON         0         10,800         -         95         2090           ESTAS, MUMARD M         5         121,900         235,000         18,388         -           FAMELP, ANGELA         -         -         132,200         -         1,177         -           FANING, THOMAS A         8         1,6300         24,000         3,5748         -           FAMING ARTIST, LLC         133         232,400         30,000         3,712         -           FARIN, MULAMT         41         15,850         31,000	,				-		-
EML.NANETTE         15         138,500         330,400         -         4,103         -           EMMANOUEL         2         89,200         291,400         -         3,330         -           ENGELKEMER, BRENDA         8         103,000         22020         31,000         2.557         -           ENNORTH, TIMOTHY J         7         93,400         574,400         -         11,274         -           ENSWORTH, TIMOTHY J         7         93,400         467,100         25,000         4.868         -           ESTATE OF RODERICK EATON         0         10,800         -         -         95         209           ESTES, WILLIAM         2         70,300         49,500         1.8,388         -         -           EVANS, RIOWARD M         5         121,900         25,000         1.8,388         -         -           FANEUF, ANGELA         -         -         132,200         -         1.157         -           FANEUF, ANGELA         -         -         1.22,00         1.157         -           FANEUR, RULLAM T         11         151,800         24,002         2         300         -         -           FANEUF, ANGELA							-
EMMANOUEL         2         88,200         291,400         -         3,330         -           ENGLIKEMIER, BRENDA         8         103,000         220,200         31,000         2,577         -           ENNIS, LISA T         2         77,400         57,4400         -         11,274         -           ENNSORTH, TIMOTHY J         7         33,400         467,100         25,000         4,686         -           EPISCOPAL CHURCH         5         120,600         938,000         1,058,600         -         -           EVANS, RICHARD H. & CARLA E.         11         610,200         15,1630         25,000         18,388         -           FALLS BRIDGE STORAGE         2         138,100         429,900         -         4,970         -           FANNING, THOMAS A         8         1,6330         24,000         -         4,680         -           FARRAR, WILLIAM T         41         151,800         24,000         -         4,680         -           FARINIST, LLC         13         322,400         302,400         -         4,680         -           FARINE, JULE JO         3         142,200         131,000         3,512         -         -			,	,			-
ENGELKEMIER, BRENDA         8         103,000         220,200         31,000         2,557         -           ENNIG, LISA T         2         714,000         574,400         -         11,274         -           ENWORTH, TIMOTHY J         7         79,400         45,000         4,686         -           EFISCOPAL CHURCH         5         120,600         938,000         1,058,600         -         -           ESTES, WILLIAM         2         77,000         49,00         31,000         777         -           EVANS, RICHARD H, & CARLA E.         11         610,200         1,516,300         25,000         18,388         -           FANELS, RICGES STORAGE         2         138,100         42,900         -         4,870         -           FAMINS, THOMAS A         8         1,883,000         2,402,500         -         3,748         -           FARAR, WILLIAM T         41         151,800         265,000         31,000         3,930         -           FARAR, PULLIAM T         41         151,800         265,000         31,000         3,02         -           FARARIN, EUGEN JR         -         -         3,2400         10,00         3,712         -	,						
ENNIS, LISA T         2         714,000         574,400         -         11,274         -           ENSWORTH, TIMOTHY J         7         93,400         467,100         25,000         4.866         -           ESTEATE OF RODERICK EATON         0         10,600         -         95         209           ESTES, WILLIAM         2         70,300         44,500         31,000         777         -           EVANS, ROWARD M         5         121,900         25,5000         -         31,23         -           EVANS, RICHARD H. & CARLA E.         11         610,200         1,516,300         25,000         18,388         -           FALLE, RANGELA         -         -         32,200         -         1,577         -           FARNING, ATIST, LLC         133         223,200         30,000         3,380         -           FARARA, WILLIAM T         41         151,800         26,000         65         -           FARINE, RANGINC CO-TRUSTEE         1         38,500         166,100         25,000         3,032         -           FENDERS, HENRY         2         58,000         -         -         508         -           FENDERS, HENRY         1							-
ENSWORTH, TIMOTHY J         7         93,400         467,100         25,000         4,686         -           EPISCOPAL CHURCH         5         120,600         938,000         1,058,600         -         -           ESTATE OF ODERICK EATON         0         10,800         -         -         95         209           ESTES, WILLIAM         2         70,300         49,500         31,000         777         -           EVANS, HOWARD M         5         121,900         235,000         -         4,970         -           FALLS BRIDGE STORAGE         2         138,100         429,900         -         4,970         -           FANNING, THOMAS A         8         1,883,000         2,402,500         -         4,568         -           FARAR, WILLIAM T         41         151,800         265,500         31,000         3,380         -           FARAR, WILLIAM T         41         151,800         228,100         30,000         1,572         -           FENERIS, HENRY         1         123,500         31,700         31,000         3,712         -           FENERIS, HENRY         1         123,500         31,700         3,700         -         568 <td< td=""><td></td><td></td><td></td><td></td><td></td><td></td><td>-</td></td<>							-
EPISCOPAL CHURCH         5         120,600         938,000         1,058,600         -         -           ESTATE OF RODERICK EATON         0         10,800         -         -         95         209           ESTES, WILLIAM         2         70,300         49,500         31,000         777         -           EVANS, HOWARD M         5         121,900         225,000         15,838         -           FALLS BRIDGE STORAGE         2         138,100         429,900         -         4,970         -           FANEUF, ANGELA         -         132,200         -         1,157         -           FANRING, THOMAS A         8         1,683,000         2,402,500         35,748         -           FARRAR, WILLIAM T         41         1151,800         265,000         31,000         3,300         -           FARRAR, WILLIAM T         41         1151,800         265,000         31,000         3,302         -           FARRAR, WILLIAM T         1         122,000         165,100         -         2,466         -           FEMERS, HENRY         1         123,500         31,700         3,100         3,3172         -           FENDERS, HENRY         1							-
ESTATE OF RODERICK EATON         0         10.800         -         -         95         209           ESTES, WILLIAM         2         70.300         44.500         31,000         -         3,123         -           EVANS, RICHARD H, & CARLA E.         11         610.200         1,516.300         25,000         18,888         -           FALLS BRIDGE STORAGE         2         138,100         429,900         -         4,970         -           FANNING, THOMAS A         8         1,683,000         -         3,5748         -           FARMING, THOMAS A         8         1,683,000         2,402,500         -         4,680         -           FARAR, WILLIAM T         41         151,800         265,000         65         -           FARIN, EUGENE JR         -         -         32,400         25,000         65         -           FENDERS, HENRY         1         123,500         166,100         25,000         3,712         -           FENDERS, HENRY         1         107,900         23,100         -         1,146         -           FENDERS, HENRY         0         107,900         23,100         -         1,245         -           FENDERS, H							
ESTES, WILLIAM         2         70.300         49,500         31,000         777         -           EVANS, HOWARD M         5         121,900         235,000         -         3,123         -           EVANS, RICHARD H, & CARLA E.         11         610,200         1,516,300         25,000         18,388         -           FALLS BRIDGES TORAGE         2         138,100         2402,500         -         35,745         -           FANEUF, ANGELA         13         232,400         302,400         -         4,660         -           FARNING, THOMAS A         8         1,683,000         2,402,500         -         35,745         -           FARINING, THOMAS A         13         232,400         302,400         -         4,660         -           FARRAR, WILLIAM T         41         151,800         302,400         25,000         1,572         -           FARINER, BENJAMIN C CO-TRUSTEE         1         38,500         166,100         25,000         3,032         -           FENDERS, HENRY         1         123,500         331,700         3,032         -         508         -           FENDERS, HENRY         0         107,900         23,100         -         <					1,050,000		
EVANS, HOWARD M         5         121,900         235,000         .         3,123         .           EVANS, RICHARD H, & CARLA E.         11         610,200         1,516,300         25,000         18,388         .           FALLS BRIDGE STORAGE         2         138,100         429,900         .         1,157         .           FANNING, THOMAS A         8         1,683,000         2,402,500         .         35,748         .           FARRIN, EUGENE JR         .         .         .         32,400         302,400         .         4,680         .           FARRIN, EUGENE JR         .         .         .         .         32,400         25,000         65         .           FALLNNER, BENJAMIN C CO-TRUSTEE         1         38,500         166,100         25,000         . <t< td=""><td></td><td></td><td></td><td></td><td>21 000</td><td></td><td>209</td></t<>					21 000		209
EVANS, RICHARD H. & CARLA E.         11         610.200         1.516,300         25,000         18,388         -           FALLS BRIDGE STORAGE         2         138,100         429,900         -         4,970         -           FANEUF, ANGELA         -         -         132,200         -         1,157         -           FANNING, THOMAS A         8         1.683,000         2.402,500         -         35,748         -           FARRAR, WILLIAM T         41         151,800         25,000         302,000         -         4,680         -           FARRIN, EUGENE JR         -         -         32,400         25,000         1,572         -           FENDERS, HENRY         1         123,500         31,700         2.446         -           FENDERS, HENRY         1         123,500         33,100         3,032         -           FENDERS, HENRY         0         107,900         23,100         -         1,146         -           FENDERS, HENRY         0         107,900         23,100         -         1,281         -           FENDERS, HENRY         0         107,900         23,100         -         1,245         -           FERNBROK BH LLC					31,000		
FALLS BRIDGE STORAGE         2         138,100         429,900         -         4,970         -           FANEUF, ANGELA         -         -         132,200         -         1,157         -           FANNING, THOMAS A         8         1,683,000         2,402,500         -         35,748         -           FARNING ATIST, LLC         133         232,400         302,400         -         4,680         -           FARAR, WILLIAM T         41         151,800         265,500         31,000         3,380         -           FARINE, EUGENE JR         -         -         32,400         25,000         65         -           FEHRLE, JULIE JO         12         143,400         228,100         25,000         3,032         -           FENDERS, HENRY         1         123,500         331,700         31,000         3,712         -           FENDERS, HENRY         2         58,000         -         -         508         -           FENDERS, HENRY         1         123,500         331,700         31,000         3,712         -           FENDERS, HENRY         1         161,000         57,600         -         12,581         -           FER					25.000		
FANEUF, ANGELA         -         -         132,200         -         1,157         -           FANNING, THOMAS A         8         1,683,000         2,402,500         -         35,748         -           FARNING ARTIST, LLC         133         232,400         302,400         -         4,680         -           FARRAR, WILLIAM T         41         151,800         255,000         65         -           FARRAR, WILLIAM T         11         385,000         166,100         25,000         1,572         -           FEHRLE, JULIE JO         33         142,200         137,300         -         2,446         -           FEHRLE, JULIE JO         12         143,400         228,100         25,000         30,22         -           FENDERS, HENRY         1         123,500         331,700         31,000         3,712         -           FENDERS, HENRY         2         58,000         -         5,08         -           FERNBROK RB HLC         2         912,700         158,100         -         9,370         -           FERNBROK BH LLC         2         912,700         158,100         -         9,370         -           FERNBROK BH LLC         2	,				,		
FANNING, THOMAS A         8         1,683,000         2,402,500         -         35,748         -           FARMING ARTIST, LLC         133         232,400         302,400         -         4,680         -           FARRIN, EUGENE JR         -         -         32,400         25,000         1,572         -           FEHRLE, JULIE JO         3         142,200         137,300         -         2,446         -           FEHRLE, JULIE JO         1         143,400         228,100         25,000         3,032         -           FENDERS, HENRY         1         123,500         31,700         3,712         -         508         -           FENDERS, HENRY         1         123,500         23,100         -         1,146         -           FERNBROK BHLLC         2         818,600         619,200         -         12,581         -           FERNBROK BH LLC         2         212,700         158,100         -         9,370         -           FERNBROK BH LLC         2         213,000         576,800         25,000         6,437         -           FERNS, AALPH L         1         121,000         135,400         -         1,245         -		2	130,100				
FARMING ARTIST, LLC       133       232,400       302,400       -       4,680       -         FARRAR, WILLIAM T       41       151,800       285,500       31,000       3,380       -         FARRIN, EUGENE JR       -       -       32,400       25,000       65       -         FEHRLE, JULIE JO       3       142,200       137,300       -       2,446       -         FEHRLE, JULIE JO       12       143,400       228,100       25,000       3,032       -         FENDERS, HENRY       1       123,500       331,700       3,100       3,712       -         FENDERS, HENRY       0       107,900       23,100       -       1,146       -         FERNBROCK BH LLC       2       818,600       619,200       -       12,581       -         FERNBROCK BH LLC       2       912,700       158,100       -       9,370       -         FERNIS, JOYCE M       2       238,900       521,800       25,000       6,437       -         FERRIS, RALPH L       1       121,000       137,100       -       1,245       -         FIESRE, HALEY ALEXANDRA       2       123,000       -       1,245       -       - <td></td> <td>- 8</td> <td>1 683 000</td> <td></td> <td></td> <td></td> <td></td>		- 8	1 683 000				
FARRAR, WILLIAM T       41       151,800       265,500       31,000       3,380       -         FARRIN, EUGENE JR       -       32,400       25,000       65       -         FAULKNER, BENJAMIN C CO-TRUSTEE       1       38,500       166,100       25,000       1,572       -         FEHRLE, JULIE JO       12       143,400       228,100       25,000       3,032       -         FENDERS, HENRY       1       123,500       331,700       31,000       3,712       -         FENDERS, HENRY       2       58,000       -       -       508       -         FENDERS, HENRY       0       107,900       23,100       -       1,2581       -         FERNBROOK BH LLC       2       912,700       158,100       -       9,370       -         FERNIS, OYCE M       2       238,900       521,800       25,000       6,437       -         FEGE, HALLEY       1       121,000       135,400       -       1,245       -         FIEGE, HALLEY       1       123,000       -       -       1,245       -       -         FIEGE, HALLEY       1       120,000       393,000       -       4,515       -       -							
FARRIN, EUGENE JR         -         32,400         25,000         65         -           FAULKNER, BENJAMIN C CO-TRUSTEE         1         38,500         166,100         25,000         1,572         -           FEHRLE, JULIE JO         3         142,200         137,300         -         2,446         -           FENDERS, HENRY         1         123,500         331,700         31,000         3,712         -           FENDERS, HENRY         2         58,000         -         -         508         -           FENDERS, HENRY         0         107,900         23,100         -         1,146         -           FERNBROCK BH LLC         2         818,600         619,200         -         12,581         -           FERNBROCK BH LLC         2         912,700         158,100         -         9,370         -           FEERIS, RALPH L         1         121,000         135,400         -         2,244         Overpaid           FEUCHTENBERGER, ROLLIE         13         160,900         576,800         25,000         6,236         -           FILES, NANCYE M         3         117,100         398,000         -         3,192         -           FILPIAK							
FAULKNER, BENJAMIN C CO-TRUSTEE       1       38,500       166,100       25,000       1,572       -         FEHRLE, JULIE JO       3       142,200       137,300       -       2,446       -         FENDERS, HENRY       1       123,500       31,000       3,712       -         FENDERS, HENRY       1       123,500       31,000       3,712       -         FENDERS, HENRY       2       58,000       -       -       508       -         FENDERS, HENRY       0       107,900       23,100       -       11,46       -         FERNBROCK BH LLC       2       912,700       158,100       -       9,370       -         FERRIS, RALPH L       1       121,000       135,400       -       2,244       Overpaid         FEUCHTENBERGER, ROLLIE       13       160,900       576,800       25,000       6,236       -         FILES, NANCYE M       3       117,100       398,800       -       1,245       -         FIRST BAPTIST CHURCH       1       20,000       3,9300       -       3,192       -         FIRST BAPTIST CHURCH       1       20,000       3,988       -       -       -         FIRST		-	-				
FEHRLE, JULIE JO       3       142,200       137,300       -       2,446       -         FEHRLE, JULIE JO       12       143,400       228,100       25,000       3,032       -         FENDERS, HENRY       1       123,500       331,700       31,000       3,712       -         FENDERS, HENRY       2       58,000       -       -       508       -         FENDERS, HENRY       0       107,900       23,100       -       1,146       -         FERNBROOK BH LLC       2       818,600       619,200       -       12,581       -         FERNBROOK BH LLC       2       912,700       135,400       -       9,370       -         FERRIS, NALPH L       1       121,000       135,400       -       2,244       Overpaid         FEUCHTENBERGER, ROLLIE       13       160,900       578,800       25,000       6,236       -         FILES, NANCYE M       3       117,100       398,800       25,000       4,295       Overpaid         FILES, NANCYE M       3       117,100       398,800       25,000       3,588       -         FILBSY, JOAN RIDENOUR       2       255,000       532,200       787,200       - <td></td> <td>1</td> <td>38 500</td> <td></td> <td></td> <td></td> <td></td>		1	38 500				
FEHRLE, JULIE JO         12         143,400         228,100         25,000         3,032         -           FENDERS, HENRY         1         123,500         331,700         31,000         3,712         -           FENDERS, HENRY         2         58,000         -         -         508         -           FENDERS, HENRY         0         107,900         23,100         -         1,146         -           FERNBROCK BH LLC         2         818,600         619,200         -         12,581         -           FERNBROCK BH LLC         2         912,700         158,100         -         9,370         -           FERRIS, JOYCE M         2         238,900         521,800         25,000         6,437         -           FERRIS, RALPH L         1         121,000         135,400         -         2,244         Overpaid           FEUCHTENBERGER, ROLLIE         13         160,900         576,800         25,000         6,236         -           FILBS, NANCYE M         3         117,100         393,000         -         4,515         -           FILBS, NANCYE M         3         117,100         398,800         25,000         3,588         -	,				-		-
FENDERS, HENRY         1         123,500         331,700         31,000         3,712         -           FENDERS, HENRY         2         58,000         -         -         508         -           FENDERS, HENRY         0         107,900         23,100         -         1,146         -           FERNBROCK BH LLC         2         818,600         619,200         -         12,581         -           FERNBROCK BH LLC         2         912,700         158,100         -         9,370         -           FERRIS, JOYCE M         2         238,900         521,800         2,640         Overpaid           FEERRIS, RALPH L         1         121,000         135,400         -         2,244         Overpaid           FEERRIS, NANCYE M         13         1160,900         576,800         25,000         6,235         -           FILES, NANCYE M         3         117,100         398,800         25,000         4,295         Overpaid           FIRST BAPTIST CHURCH         2         255,000         532,200         787,200         -         -           FIRST BAPTIST CHURCH         1         120,200         309,800         2,600         3,588         -					25 000		-
FENDERS, HENRY258,000508-FENDERS, HENRY0107,90023,100-1,146-FERNBROOK BH LLC2818,600619,200-12,581-FERNBROOK BH LLC2912,700158,100-9,370-FERRIS, JOYCE M2238,900521,80025,0006,437-FERRIS, RALPH L1121,000135,400-2,244OverpaidFEUCHTENBERGER, ROLLIE13160,900576,80025,0006,236-FILES, HALEY ALEXANDRA2123,000393,000-4,515-FILBEY, JOAN RIDENOUR29142,300-1,245-FILES, NANCYE M3117,100398,80025,0004,295OverpaidFILST BAPTIST CHURCH2255,000532,200787,200FIRST BAPTIST CHURCH1120,200309,80020,0003,588-FIRST NATIONAL BANK1258,900808,800-9,342-FISCHELI, JANES13204,900350,60025,0004,642-FITZGERALD, JOHN25128,50018,100-618-FITZGERALD, JOHN25128,50018,100-618-FIVELAND, ANDREW152,50018,100-521401FILZERALD, LAND, ANDREW K52311,400251,80025,0004,709-FU							-
FENDERS, HENRY       0       107,900       23,100       -       1,146       -         FERNBROOK BH LLC       2       818,600       619,200       -       12,581       -         FERNBROOK BH LLC       2       912,700       158,100       -       9,370       -         FERRIS, JOYCE M       2       238,900       521,800       25,000       6,437       -         FERRIS, RALPH L       1       121,000       135,400       -       2,244       Overpaid         FEUCHTENBERGER, ROLLIE       13       160,900       576,800       25,000       6,236       -         FILBEY, JOAN RIDENOUR       29       142,300       -       -       1,245       -         FILES, NANCYE M       3       117,100       398,800       25,000       4,295       Overpaid         FIRST BAPTIST CHURCH       1       120,200       309,800       20,000       3,588       -         FIRST NATIONAL BANK       1       258,900       808,800       -       9,342       -         FISCHELL, NICHOLAS A       4       73,000       245,100       25,000       4,642       -         FISCHELL, NICHOLAS A       4       73,000       245,000       25,000<				-			-
FERNBROOK BH LLC       2       818,600       619,200       -       12,581       -         FERNBROOK BH LLC       2       912,700       158,100       -       9,370       -         FERRIS, JOYCE M       2       238,900       521,800       25,000       6,437       -         FERRIS, RALPH L       1       121,000       135,400       -       2,244       Overpaid         FEUCHTENBERGER, ROLLIE       13       160,900       576,800       25,000       6,236       -         FILGE, HALEY ALEXANDRA       2       123,000       393,000       -       4,515       -         FILBEY, JOAN RIDENOUR       29       142,300       -       -       1,245       -         FILES, NANCYE M       3       117,100       398,800       25,000       4,295       Overpaid         FIRST BAPTIST CHURCH       2       255,000       532,200       787,200       -       -         FIRST BAPTIST CHURCH       1       120,200       309,800       20,000       3,588       -         FIRST NATIONAL BANK       1       258,900       808,800       -       9,342       -         FISICHELLI, NICHOLAS A       4       73,000       245,100 <t< td=""><td></td><td></td><td></td><td>23 100</td><td></td><td></td><td>-</td></t<>				23 100			-
FERNBROOK BH LLC         2         912,700         158,100         -         9,370         -           FERRIS, JOYCE M         2         238,900         521,800         25,000         6,437         -           FERRIS, RALPH L         1         121,000         135,400         -         2,244         Overpaid           FEUCHTENBERGER, ROLLIE         13         160,900         576,800         25,000         6,236         -           FILGE, HALEY ALEXANDRA         2         123,000         393,000         -         4,515         -           FILBEY, JOAN RIDENOUR         29         142,300         -         -         1,245         -           FILES, NANCYE M         3         117,100         398,800         25,000         4,295         Overpaid           FILPIAK, AUBRAE         1         85,000         279,800         -         3,192         -           FIRST BAPTIST CHURCH         2         255,000         532,200         787,200         -         -           FIRST NATIONAL BANK         1         258,900         808,000         -         9,342         -           FISCHELL, NICHOLAS A         4         73,000         245,100         25,000         2,650							-
FERRIS, JOYCE M         2         238,900         521,800         25,000         6,437         -           FERRIS, RALPH L         1         121,000         135,400         -         2,244         Overpaid           FEUCHTENBERGER, ROLLIE         13         160,900         576,800         25,000         6,236         -           FIEGE, HALEY ALEXANDRA         2         123,000         393,000         -         4,515         -           FILBEY, JOAN RIDENOUR         29         142,300         -         -         1,245         -           FILES, NANCYE M         3         117,100         398,800         25,000         4,295         Overpaid           FILPIAK, AUBRAE         1         85,000         279,800         -         3,192         -           FIRST BAPTIST CHURCH         2         255,000         532,200         787,200         -         -           FIRST BAPTIST CHURCH         1         120,200         309,800         20,000         3,588         -           FIRST NATIONAL BANK         1         258,900         808,800         -         9,342         -           FISCHELL, NICHOLAS A         4         73,000         245,100         25,000         4,642 <td></td> <td></td> <td></td> <td></td> <td></td> <td></td> <td>-</td>							-
FERRIS, RALPH L         1         121,000         135,400         -         2,244         Overpaid           FEUCHTENBERGER, ROLLIE         13         160,900         576,800         25,000         6,236         -           FIEGE, HALEY ALEXANDRA         2         123,000         393,000         -         4,515         -           FILBEY, JOAN RIDENOUR         29         142,300         -         -         1,245         -           FILES, NANCYE M         3         117,100         398,800         25,000         4,295         Overpaid           FILPIAK, AUBRAE         1         85,000         279,800         -         3,192         -           FIRST BAPTIST CHURCH         2         255,000         532,200         787,200         -         -           FIRST NATIONAL BANK         1         258,900         808,800         -         9,342         -           FISCHELLI, NICHOLAS A         4         73,000         245,100         25,000         4,642         -           FISCHELL, NICHOLAS A         4         73,000         245,100         25,000         4,642         -           FITZGERALD, JOHN         25         128,500         182,600         25,000         2,328<					25 000		
FEUCHTENBERGER, ROLLIE         13         160,900         576,800         25,000         6,236         -           FIEGE, HALEY ALEXANDRA         2         123,000         393,000         -         4,515         -           FILBEY, JOAN RIDENOUR         29         142,300         -         -         1,245         -           FILES, NANCYE M         3         117,100         398,800         25,000         4,295         Overpaid           FILPIAK, AUBRAE         1         85,000         279,800         -         3,192         -           FIRST BAPTIST CHURCH         2         255,000         532,200         787,200         -         -           FIRST BAPTIST CHURCH         1         120,200         309,800         20,000         3,588         -           FIRST NATIONAL BANK         1         258,900         808,800         -         9,342         -           FISCHELLI, NICHOLAS A         4         73,000         245,100         25,000         4,642         -           FITZGERALD, JOHN         25         128,500         162,600         25,000         4,153         Overpaid           FIVELAND, ANDREW         1         52,500         18,100         -         618 <td></td> <td></td> <td></td> <td></td> <td></td> <td></td> <td>Overpaid</td>							Overpaid
FIEGE, HALEY ALEXANDRA       2       123,000       393,000       -       4,515       -         FILBEY, JOAN RIDENOUR       29       142,300       -       -       1,245       -         FILES, NANCYE M       3       117,100       398,800       25,000       4,295       Overpaid         FILPIAK, AUBRAE       1       85,000       279,800       -       3,192       -         FIRST BAPTIST CHURCH       2       255,000       532,200       787,200       -       -         FIRST BAPTIST CHURCH       1       120,200       309,800       20,000       3,588       -         FIRST NATIONAL BANK       1       258,900       808,800       -       9,342       -         FISHER, JAMES       13       204,900       350,600       25,000       4,642       -         FISCHELLI, NICHOLAS A       4       73,000       245,100       25,000       4,153       Overpaid         FITZGERALD, JOHN       25       128,500       162,600       25,000       2,328       -         FIVELAND, ANDREW       1       52,500       18,100       -       618       -         FIVELAND, ANDREW K       52       311,400       25,000       25,00							-
FILBEY, JOAN RIDENOUR         29         142,300         -         -         1,245         -           FILES, NANCYE M         3         117,100         398,800         25,000         4,295         Overpaid           FILPIAK, AUBRAE         1         85,000         279,800         -         3,192         -           FIRST BAPTIST CHURCH         2         255,000         532,200         787,200         -         -           FIRST BAPTIST CHURCH         1         120,200         309,800         20,000         3,588         -           FIRST NATIONAL BANK         1         286,900         808,800         -         9,342         -           FISHER, JAMES         13         204,900         350,600         25,000         4,642         -           FISCHELLI, NICHOLAS A         4         73,000         245,100         25,000         4,642         -           FITZGERALD, JOHN         25         128,500         162,600         25,000         4,153         Overpaid           FIVELAND, ANDREW         1         52,500         18,100         -         618         -           FIVELAND, ANDREW K         52         311,400         25,100         25,000         4,709							-
FILES, NANCYE M         3         117,100         398,800         25,000         4,295         Overpaid           FILPIAK, AUBRAE         1         85,000         279,800         -         3,192         -           FIRST BAPTIST CHURCH         2         255,000         532,200         787,200         -         -           FIRST BAPTIST CHURCH         1         120,200         309,800         20,000         3,588         -           FIRST NATIONAL BANK         1         258,900         808,800         -         9,342         -           FISHER, JAMES         13         204,900         350,600         25,000         4,642         -           FISCHELLI, NICHOLAS A         4         73,000         245,100         25,000         4,642         -           FITZGERALD, JOHN         2         121,900         377,700         25,000         4,153         Overpaid           FIVELAND, ANDREW         1         52,500         18,100         -         618         -           FIVELAND, ANDREW         52         311,400         25,100         4,709         -         -           FLANDERS, MICHAEL D         1         38,500         105,700         -         1,262 <td< td=""><td></td><td></td><td></td><td>-</td><td>-</td><td></td><td>-</td></td<>				-	-		-
FILPIAK, AUBRAE       1       85,000       279,800       -       3,192       -         FIRST BAPTIST CHURCH       2       255,000       532,200       787,200       -       -       -         FIRST BAPTIST CHURCH       1       120,200       309,800       20,000       3,588       -         FIRST NATIONAL BANK       1       258,900       808,800       -       9,342       -         FISHER, JAMES       13       204,900       350,600       25,000       4,642       -         FISICHELLI, NICHOLAS A       4       73,000       245,100       25,000       4,642       -         FITZGERALD, JOHN       2       121,900       377,700       25,000       4,153       Overpaid         FIVELAND, ANDREW       1       52,500       18,100       -       618       -         FIVELAND, ANDREW K       52       311,400       25,1800       25,000       4,709       -         FLANDERS, MICHAEL D       1       38,500       105,700       -       1,262       -         FLEMING, LAYALE D       3       59,500       -       521       401         FLEMING, ROBERT J       8       258,000       440,000       25,000       <	,		,	398.800	25.000		Overpaid
FIRST BAPTIST CHURCH       2       255,000       532,200       787,200       -       -         FIRST BAPTIST CHURCH       1       120,200       309,800       20,000       3,588       -         FIRST BAPTIST CHURCH       1       120,200       309,800       20,000       3,588       -         FIRST NATIONAL BANK       1       258,900       808,800       -       9,342       -         FISHER, JAMES       13       204,900       350,600       25,000       4,642       -         FISICHELLI, NICHOLAS A       4       73,000       245,100       25,000       2,565       -         FITZGERALD, JOHN       25       128,500       162,600       25,000       2,328       -         FIVELAND, ANDREW       1       52,500       18,100       -       618       -         FIVELAND, ANDREW K       52       311,400       251,800       25,000       4,709       -         FLANDERS, MICHAEL D       1       38,500       105,700       -       1,262       -         FLEMING, ROBERT J       8       258,000       440,000       25,000       5,889       6,072         FLETCHER B PERKINS JR FAMILY       5       72,600       -							-
FIRST BAPTIST CHURCH         1         120,200         309,800         20,000         3,588         -           FIRST NATIONAL BANK         1         258,900         808,800         -         9,342         -           FISHER, JAMES         13         204,900         350,600         25,000         4,642         -           FISICHELLI, NICHOLAS A         4         73,000         245,100         25,000         2,565         -           FITCH, JANIS M         2         121,900         377,700         25,000         4,153         Overpaid           FITZGERALD, JOHN         25         128,500         162,600         25,000         2,328         -           FIVELAND, ANDREW         1         52,500         18,100         -         618         -           FIVELAND, ANDREW K         52         311,400         251,800         25,000         4,709         -           FLANDERS, MICHAEL D         1         38,500         105,700         -         1,262         -           FLEMING, ROBERT J         8         258,000         440,000         25,000         5,889         6,072           FLETCHER B PERKINS JR FAMILY         5         72,600         -         635         -		2			787,200	· -	-
FIRST NATIONAL BANK         1         258,900         808,800         -         9,342         -           FISHER, JAMES         13         204,900         350,600         25,000         4,642         -           FISICHELLI, NICHOLAS A         4         73,000         245,100         25,000         2,565         -           FITCH, JANIS M         2         121,900         377,700         25,000         4,153         Overpaid           FITZGERALD, JOHN         25         128,500         162,600         25,000         2,328         -           FIVELAND, ANDREW         1         52,500         18,100         -         618         -           FIVELAND, ANDREW K         52         311,400         251,800         25,000         4,709         -           FLANDERS, MICHAEL D         1         38,500         105,700         -         1,262         -           FLEMING, LAYALE D         3         59,500         -         -         521         401           FLEMING, ROBERT J         8         258,000         440,000         25,000         5,889         6,072           FLETCHER B PERKINS JR FAMILY         5         72,600         -         635         - <td></td> <td>1</td> <td></td> <td></td> <td></td> <td>3,588</td> <td>-</td>		1				3,588	-
FISHER, JAMES         13         204,900         350,600         25,000         4,642         -           FISICHELLI, NICHOLAS A         4         73,000         245,100         25,000         2,565         -           FITCH, JANIS M         2         121,900         377,700         25,000         4,153         Overpaid           FITZGERALD, JOHN         25         128,500         162,600         25,000         2,328         -           FIVELAND, ANDREW         1         52,500         18,100         -         618         -           FIVELAND, ANDREW K         52         311,400         251,800         25,000         4,709         -           FLANDERS, MICHAEL D         1         38,500         105,700         -         1,262         -           FLEMING, LAYALE D         3         59,500         -         -         521         401           FLEMING, ROBERT J         8         258,000         440,000         25,000         5,889         6,072           FLETCHER B PERKINS JR FAMILY         5         72,600         -         -         635         -	FIRST NATIONAL BANK	1		808,800	-		-
FISICHELLI, NICHOLAS A         4         73,000         245,100         25,000         2,565         -           FITCH, JANIS M         2         121,900         377,700         25,000         4,153         Overpaid           FITZGERALD, JOHN         25         128,500         162,600         25,000         2,328         -           FIVELAND, ANDREW         1         52,500         18,100         -         618         -           FIVELAND, ANDREW K         52         311,400         251,800         25,000         4,709         -           FLANDERS, MICHAEL D         1         38,500         105,700         -         1,262         -           FLEMING, LAYALE D         3         59,500         -         -         521         401           FLEMING, ROBERT J         8         258,000         440,000         25,000         5,889         6,072           FLETCHER B PERKINS JR FAMILY         5         72,600         -         -         635         -					25,000		-
FITCH, JANIS M         2         121,900         377,700         25,000         4,153         Overpaid           FITZGERALD, JOHN         25         128,500         162,600         25,000         2,328         -           FIVELAND, ANDREW         1         52,500         18,100         -         618         -           FIVELAND, ANDREW K         52         311,400         251,800         25,000         4,709         -           FLANDERS, MICHAEL D         1         38,500         105,700         -         1,262         -           FLEMING, LAYALE D         3         59,500         -         -         521         401           FLEMING, ROBERT J         8         258,000         440,000         25,000         5,889         6,072           FLETCHER B PERKINS JR FAMILY         5         72,600         -         -         635         -							-
FITZGERALD, JOHN         25         128,500         162,600         25,000         2,328         -           FIVELAND, ANDREW         1         52,500         18,100         -         618         -           FIVELAND, ANDREW K         52         311,400         251,800         25,000         4,709         -           FLANDERS, MICHAEL D         1         38,500         105,700         -         1,262         -           FLEMING, LAYALE D         3         59,500         -         -         521         401           FLEMING, ROBERT J         8         258,000         440,000         25,000         5,889         6,072           FLETCHER B PERKINS JR FAMILY         5         72,600         -         -         635         -		2					Overpaid
FIVELAND, ANDREW         1         52,500         18,100         -         618         -           FIVELAND, ANDREW K         52         311,400         251,800         25,000         4,709         -           FLANDERS, MICHAEL D         1         38,500         105,700         -         1,262         -           FLEMING, LAYALE D         3         59,500         -         -         521         401           FLEMING, ROBERT J         8         258,000         440,000         25,000         5,889         6,072           FLETCHER B PERKINS JR FAMILY         5         72,600         -         -         635         -							
FIVELAND, ANDREW K         52         311,400         251,800         25,000         4,709         -           FLANDERS, MICHAEL D         1         38,500         105,700         -         1,262         -           FLEMING, LAYALE D         3         59,500         -         -         521         401           FLEMING, ROBERT J         8         258,000         440,000         25,000         5,889         6,072           FLETCHER B PERKINS JR FAMILY         5         72,600         -         -         635         -					-		-
FLANDERS, MICHAEL D         1         38,500         105,700         -         1,262         -           FLEMING, LAYALE D         3         59,500         -         -         521         401           FLEMING, ROBERT J         8         258,000         440,000         25,000         5,889         6,072           FLETCHER B PERKINS JR FAMILY         5         72,600         -         -         635         -					25,000		-
FLEMING, LAYALE D         3         59,500         -         -         521         401           FLEMING, ROBERT J         8         258,000         440,000         25,000         5,889         6,072           FLETCHER B PERKINS JR FAMILY         5         72,600         -         -         635         -							-
FLEMING, ROBERT J         8         258,000         440,000         25,000         5,889         6,072           FLETCHER B PERKINS JR FAMILY         5         72,600         -         -         635         -							401
FLETCHER B PERKINS JR FAMILY         5         72,600         -         635         -					25,000		
				-	-		-

OWNER	ACRES	LAND VALUE	BUILDING	EXEMPT	ORIGINAL	CURRENT DUE
FLETCHER, NORMAN E	1	170,700	284,900	25,000	3,768	-
FLETCHER, PETER & JUDITH	7	181,600	885,600	-	9,338	-
IRREVOCABLE TRUST						
FLETCHER, WILLIAM E REVOCABLE	2	113,500	82,500	-	1,715	-
TRUST (1/2 INT)						
FLINN, RICHARD G	6	70,000	-	-	613	-
FLOOD, LAURENCE	1	525,200	331,600	-	7,497	-
FLOOD, LAURENCE	1	263,400	679,200	25,000	8,029	-
FLOOD, LAURENCE B	11	1,298,900	-	-	11,365	-
FLOOD, LAURENCE B	15	1,504,100	256,900	-	15,409	Overpaid
FLORES, RENA	4	47,000	10,100	25,000	281	723
FLORIAN, ANDREW	•	-	109,200	-	956	-
FLORIAN, DANA	3	736,400	125,700	-	7,543	-
FLORIAN, MARK	0	36,800	300	-	325	-
FLORIAN, MATHEW	-	-	256,200	-	2,242	-
FLORIAN, REX	3	231,200	287,900	25,000	4,323	-
	2	190,400	627,600	-	7,158	-
FLYNN, WILLIAM J	1	122,200	71,300	25,000	1,474	-
	22	274,500	420,400	25,000	5,862	-
FOREMAN, WILLIAM	5 10	97,000	105,700	-	1,774	-
FOREMAN, WILLIAM FORMAN-STILES, AMELIA O	10	106,300	128,000 163,900	25,000	1,831	-
FOSS, ELLEN P	1	38,000 96,200	236,200	25,000 25,000	1,548	-
FOSTER, PAUL M JR	50	18,000	230,200	- 25,000	2,690 158	
FOSTER, PAUL M JR	80	18,300	-	-	160	-
FOSTER, PAUL M JR	3	4,800	-		42	-
FOUR CHIMNEYS LLC	0	170,800	562,900	-	6,420	-
FOWLER, FRANK AND SONS, INC	28	90,500	-	-	792	-
FOX, N BENJAMIN	0	17,000	-	-	149	-
FRANCIS, MARY ANNE	3	91,000	165,400	25,000	2,025	453
FRANGOULIS, KAREN TRUSTEE	1	86,300	137,500	25,000	1,740	-
FRANKE, MARK P	34	296,300	137,500	-	3,796	-
FRANKE, MARK P	1	240,400	303,300	-	4,757	Overpaid
FRAZIER, MADISON L	3	74,000	248,400	25,000	2,602	
FREDERICK SNOW NICHOLAS, JR.	3	576,800	-	-	5,047	-
FREEMAN, DEBORA D	3	4,500	-	-	39	-
FREEMAN, RICHARD	4	966,600	928,300	25,000	16,362	-
FRENCH, ANNA M	1	73,600	25,200	25,000	646	1,302
FRENCH, BARBARA A	39	4,300	-	-	38	-
FRENCH, BARBARA A	445	62,600	-	-	548	-
FRENCH, BARBARA A	240	32,900	-	-	288	-
FREUDENRICH REVOCABLE TRUST	3	387,000	59,700	-	3,909	-
FRIEDMANN, LINDA	2	122,300	426,400	25,000	4,582	-
FRIEND, BASIL	3	4,500	-	-	39	-
FRIEND, JAMES B	1	180,300	207,100	25,000	3,171	-
FRIEND, JANE	8	1,178,000	190,800	-	11,977	-
FRIND, BIRGIT	28	68,300	65,300	-	1,169	-
FULLER, ANINA PORTER REVOCABLE	2	69,700	228,500	-	2,609	-
TRUST DATED 12/16/1998						
FULTON, DAVID	10	157,000	312,100	-	4,105	6,750
FURER, CHARLES	7	256,100	417,700	-	5,896	-
	1	240,400	250,900	25,000	4,080	-
	-	-	11,400	11,400	-	-
GAEBLER, THEODORE	1	104,500	95,200	-	1,747	-
GAGLIARDI, THOMAS	8	29,100	-	-	255	-
GAGNE, JAQUES	0	119,600	255,200	25,000	3,061	-

OWNER	ACRES	LAND VALUE	BUILDING	EXEMPT	ORIGINAL	CURRENT DUE
GAINES, VEENA	3	73,200	272,000	-	3,021	-
GALCHUS, BARBARA	2	128,500	-	-	1,124	Overpaid
GALLAGHER, JOHN	7	126,500	300,800	25,000	3,520	-
GALLANT-SIMPSON, CYNTHIA	2	111,500	140,400	25,000	1,985	-
GALLO HOUSE, LLC	1	110,000	215,100	-	2,845	-
GANDY, JOHN M	1	136,900	336,700	31,000	3,873	-
GANDY, JOHN M	15	109,300	-	-	956	-
GATCOMB, GEORGE A	1	85,000	121,000	31,000	1,531	-
GATCOMB, MICHAEL H	22	123,600	32,200	25,000	1,145	1,180
GATCOMB, MICHAEL H	5	54,500	-	-	477	492
GAVIGAN, OWEN	6	255,000	390,300	25,000	5,428	-
GEORGE STEVENS ACADEMY	0	152,100	813,100	965,200	-	-
GEORGE STEVENS ACADEMY	15	209,200	834,400	1,043,600	-	-
GEORGE STEVENS ACADEMY	40	1,109,000	-	1,109,000	-	-
GEORGE STEVENS ACADEMY	5	1,030,000	1,344,200	2,374,200	-	-
GEORGE STEVENS ACADEMY	0	171,100	-	-	1,497	-
GEORGE STEVENS ACADEMY	270	254,400	15,900	270,300	-	-
GEORGE STEVENS ACADEMY	1	139,700	50,200	189,900	-	-
GEORGE STEVENS ACADEMY	0	98,800	275,700	374,500	-	-
GERMAN, ALLEN R	3	142,000	310,300	25,000	3,739	-
GILCHRIST, KATHLEEN M	2	177,100	377,900	-	4,856	-
GILES EQUITY, LLC	0	131,100	91,500	-	1,948	-
GILES, ADAM S	1	85,900	329,800	-	3,637	-
GILLEN, DAKOTA	3	68,500	87,200	-	1,362	-
GILLETT, SARAH JANE TRUST	5 3	917,400	1,240,200		18,879	-
GILLETTE, SUZANNE M	3	74,600 222,100	242,200	25,000	2,553 5,550	-
GILLINS REALTY LLC GILLINS, MICHAEL D	2	124,300	412,200 252,900	-	,	-
GILLINS, MICHAEL D	2	124,300	252,900 594,200	-	3,301 6,437	-
GILLINS, MICHAEL D	18	84,000	- 594,200		735	
GILLMOR, ROBERT	1	215,100	709,300	25,000	7,870	
GILMORE, JULIA WALKER (TRUSTEE)	4	127,500	717,100	25,000	7,172	
GILMOUR, TODD A	1	96,200	223,200	-	2,795	-
GIROUX, JEANNE O	4	49,200	-	-	431	-
GIROUX, JEANNE O	7	100,900	238,000	25,000	2,747	-
GLEASON, CHRISTOPHER K	0	96,900	311,700		3,575	-
GLEASON, CHRISTOPHER K	0	212,900	236,600		3,933	-
GLOVER, GEORGE	6	365,000	339,200	31,000	5,891	-
GODFREY, LEONARD, INGLESIDE, SMG	0	1,400	1,500	-	25	26
GODFREY, MARIE	3	96,300	-	-	843	-
GODING, DAVID A	2	89,100	326,700		3,638	-
GOLDSCHMIDT, MATTHEW E	10	105,300	362,500	-	4,093	-
GOODBERLET, JAMES G	1	362,400	270,900	-	5,541	-
GOODE, LESLIE	0	85,000	162,200	25,000	1,944	-
GORDON, DIANE E	1	85,000	15,100	-	876	-
GORDON, HEATHER J	1	64,000	10,000	-	648	706
GORDON, IRVIN R	2	87,200	16,200	-	905	-
GORDON, IRVING	78	188,100	170,600	25,000	2,920	-
GORDON, IRVING	12	109,700	5,500	-	1,008	-
GORDON, IRVING R	1	31,200	-	-	273	-
GORDON, JOHN L	3	72,500	35,300	31,000	672	-
GORDON, TIMOTHY	1	85,000	10,000	25,000	613	-
GOTT, DOUG & SON, INC	280	164,300	-	-	1,438	-
GOTT, DOUG & SONS, INC	49	49,600	-	-	434	-
GOULD, REBECCA D	1	167,700	509,000	25,000	5,702	-
GOULD, SCOT S	2	66,400	60,400	-	1,110	1,144
GRANGER, DEVON M	0	93,100	145,900	25,000	1,873	-
GRANGER, MEGAN R	59	198,000	289,000	-	4,261	-

OWNER	ACRES	LAND VALUE	BUILDING	EXEMPT	ORIGINAL	CURRENT DUE
GRANGER, MICHAEL C	2	35,800	-	-	313	-
GRANGER, ROBERT CARR	50	56,300	-	-	493	-
GRANT WILLIAM R	2	71,000	109,400	-	1,579	-
GRANT, NATHAN C	2	44,500	-	-	389	-
GRANT, NATHAN H	1	68,500	82,600	25,000	1,103	-
GRANT, PATRICK	17	141,500	335,500	25,000	3,955	-
GRANT, PATRICK	-	-	3,600	3,600	-	-
GRANT, PATRICK	-	-	800	800	-	-
GRANT, ROBERT J	1	42,500	26,900	-	607	626
GRATZ, REBECCA S	-	150,000	172,600	-	2,823	-
GRAY FAMILY TRUST	3	36,500	-	-	319	-
GRAY, ADAM M	2	35,500	-	-	311	320
GRAY, ADAM T	1	288,000	42,700	-	2,894	-
GRAY, ADAM T	24	110,300	372,900	-	4,228	-
GRAY, ADAM T	4	42,700	-	-	374	-
GRAY, ANDREW P 50%	4	113,900	152,300	-	2,329	4,057
GRAY, ANNE E	24	11,900	-	-	104	-
GRAY, BEVERLY TRUST	5	236,700	1,200	-	2,082	4
GRAY, CHRISTOPHER	2	88,600	357,300	-	3,902	-
GRAY, CHRISTOPHER R	1	60,000	-	-	525	-
GRAY, CHRISTOPHER R	1	120,000	164,800	-	2,492	-
GRAY, DALE	6	99,700	302,100	25,000	3,297	-
GRAY, DANA	8	184,700	253,600	25,000	3,616	-
GRAY, DARRELL	40	18,000	-	-	158	-
GRAY, DARRELL & JEANETTE	1	106,800	316,900	25,000	3,489	-
GRAY, DAVID	3	631,700	502,600	-	9,925	-
GRAY, DEREK A	5	50,900	101,200	25,000	1,112	2,479
GRAY, DERICK	2	124,400	160,900	25,000	2,278	-
GRAY, DONALD J	2	113,000	23,800	-	1,197	-
GRAY, FRANCES	4	47,000	43,200	-	789	1,807
GRAY, FRANCES	4	47,000	43,200	-	316	1,807
GRAY, GREGORY	0	100,600	109,500	-	1,838	-
GRAY, HOWARD JR	11	56,700	-	-	496	-
GRAY, JEFFERY K	25	37,500	-	-	328	-
	3	73,100	245,300	25,000	2,567	-
	3	7,800	-	-	68	-
	8	101,500	137,400	25,000	1,872	-
GRAY, KYLE D	20	30,000	-	-	263	-
GRAY, KYLE D	57	11,200	-	-	98	-
GRAY, KYLE D	21	31,500	209,800	- 25,000	276	-
GRAY, LOIS D	3 2	142,100	,	,	2,860	846
GRAY, LORRAINE M	6	66,800	17,400	25,000	518 7 501	-
GRAY, MARK D GRAY, MICHAEL E	8	113,300	779,200	25,000	7,591 1,229	- 1,268
GRAY, MURRAY K (TRUSTEE)	3	92,000 101,500	48,500 332,400	25,000	3,578	1,200
GRAY, ROBERT L	12	65,600	- 332,400	25,000	574	-
GRAY, ROBERT L	6	83,500	_	-	731	-
GRAY, ROBERT W	1	123,100	- 277,100	31,000	3,231	
GRAY, RUTH A	115	17,300	-	-	151	
GRAY, RUTH A & DARRELL S	16	2,400	-	-	21	_
GRAY, RUTH A & DARRELL S (1/2 INT)	2		- 79,900		3,652	-
GRAY, SCOTT MAYNARD	2	337,500 66,100	473,700	- 25,000	4,505	-
GRAY, SCOTT/GRIFFIN, EDWARD	2	1,500	473,700	- 25,000	4,505	-
GRAY, STEPHEN W	1	55,400	145,800	25,000	1,542	-
GRAY, STUART R.	3	115,600	385,600	31,000	4,114	-
GRAY, TERRANCE	-	-	39,400	-	4,114	-
GRAY, TERRANCE H	50	148,100	131,300	-	2,445	-
	00	0,100			2,110	

OWNER	ACRES	LAND VALUE	BUILDING	EXEMPT	ORIGINAL	CURRENT DUE
GRAY, TINA M	5	97,400	124,000	-	1,937	-
GRAY, TINA M	1	35,000	63,900	-	865	-
GRAY, WILLIAM A	2	71,900	195,900	25,000	2,125	-
GRAY, WILLIAM W	2	66,300	71,100	25,000	984	822
GREENLAW, JANE E	2	137,900	201,000	-	2,965	-
GREENLAW, R L & SON	5	340,600	150,400	-	4,296	-
GREGORY W BUSH 2019 LIVING TRUST	2	280,200	434,500	-	6,254	-
GRESSITT, HUNT	14	112,600	321,100	25,000	3,576	-
GREY, JEREMY	1	60,100	134,000	-	1,698	-
GRIFFIN, EDWARD/GRAY, SCOTT	5	77,200	61,300	-	1,212	-
GRIMBALL, EDWARD B REVOCABLE	2	837,600	535,800	-	12,017	-
TRUST						
GRINDAL, JONATHAN T	4	75,800	311,300	25,000	3,168	-
GRINDAL, TIMOTHY	3	59,700	-	-	522	-
GRINDAL, TIMOTHY H	2	113,000	372,300	25,000	4,028	-
GRINDLE, BARBARA L	4	145,000	120,600	-	2,324	-
GRINDLE, BARBARA, ROGER,	122	225,800	39,800	-	2,324	-
MATTHEW, THOMAS, WADE						
GRINDLE, BARRY P, LIVING TRUST	68	161,200	297,900	-	4,017	-
GRINDLE, BONNIE	1	60,100	-	-	526	-
GRINDLE, BONNIE	10	11,300	-	-	99	-
GRINDLE, DARRIAN S	1	82,600	175,800	25,000	2,042	3,747
GRINDLE, DIANE G	4	94,300	206,800	31,000	2,363	-
GRINDLE, JACK L	1	31,800	294,700	25,000	2,638	-
GRINDLE, JACK, BARBARA, ROGER E,	1	20,300	-	-	178	-
THOMAS J, MATTHEW D.						
GRINDLE, JAMES	17	18,700	-	-	164	-
GRINDLE, JAMES	48	53,400	-	-	467	-
GRINDLE, JAMES, ROXANNA	22	207,500	134,100	31,000	2,718	-
GRINDLE, JAMES, ROXANNA	22	81,500	600	-	718	-
GRINDLE, JARROD C	60	64,300	-	-	563	-
GRINDLE, JARROD C	2	3,500	-	-	31	-
GRINDLE, KEVIN A	0	87,100	40,500	-	1,117	-
GRINDLE, MATTHEW D	3	73,900	3,700	-	679	-
GRINDLE, MAY C	30	182,000	38,700		1,931	-
GRINDLE, PERRY	20	121,300	311,000	25,000	3,564	-
GRINDLE, PERRY	25	128,800	149,900	-	2,439	-
GRINDLE, PERRY W	3	89,500	52,900	-	1,246	-
GRINDLE, PERRY W	2	139,200	214,500	-	3,095	-
GRINDLE, ROBERT	43	268,400	694,700	31,000	8,156	8,410
GRINDLE, ROGER	9	143,500	269,100	31,000	3,339	-
GRINDLE, ROY L	15	16,900	-	-	148	152
GRINDLE, RUSSELL E	1	79,300	273,700	25,000	2,870	-
GRINDLE, SHARON A	5	7,500	-	-	66	-
	2	139,000	236,600	25,000	3,068	-
GRINDLE, THOMAS	4	145,000	256,100	25,000	3,291	-
GRINDLE, VIVIAN L	7	3,000	-	-	26	27
	2	45,400	-	-	397	410
	2	87,100	100	-	763	787
GRINDLE, VIVIAN L	1	85,400	200,700	-	2,503	2,581
GRINDLE, VIVIAN L	-	-	20,900	-	183	189
GRINDLE, VIVIAN L	16	54,700	-	-	479	494
GRINDLE, VIVIAN L	10	26,300		-	230	237
	1 5	19,800	43,300	- 25 000	552 2 804	-
GRINDLE, YULIA T	5 1	95,800 85,000	259,900	25,000	2,894 825	-
	-	85,000	9,300	-	825	-
GRINNELL, DAVID L	-	-	9,800	9,800	-	-

OWNER	ACRES	LAND VALUE	BUILDING	EXEMPT	ORIGINAL	CURRENT DUE
GRINNELL, DAVID L	5	148,000	640,300	25,000	6,679	-
GRINNELL, DAVID L	-	-	16,200	16,200	-	-
GROSS, JAMES F	36	50,600	-	-	443	457
GROSS, JAMES F SR	45	50,600	-	-	443	5
GROVER, KAREN	1	109,400	275,200	-	3,365	-
GUILES, CATHARINE W	5	851,300	144,500	-	8,713	-
GULLIVER, JOHN	1	121,200	246,200	25,000	2,996	-
GULYA, DAVID	3	131,000	447,800	-	5,065	-
GULYA, DAVID N	10	106,000	250,000	-	3,115	-
	-	-	14,500	-	127	-
	2 4	126,200	325,200	-	3,950	-
	4	118,700 7,300	277,900	25,000	3,252	- 66
HAGGARTY, KATHRYN J	18	,	493,900	-	64 6,785	-
HAIGHT FARM FAMILY TRUST, THE HALCYON GRANGE	10	281,500 85,000	325,000	410,000	- 0,705	-
HALDANE, DAVID DOUGLAS	4	92,200	304,500	25,000	3,252	
HALE, BRITTANY L	- 2	88,000	96,400	- 25,000	1,614	-
HALKETT, THOMAS	1	84,900	126,800	-	1,852	-
HALKETT, THOMAS	1	55,000	-	-	481	496
HALL, ANNE	9	87,700	328,200	-	3,639	-
HALL, GENE	40	6,300	-	-	55	-
HALL, GENE	3	72,500	261,800	-	2,925	-
HALL, GENE	60	96,600	298,400	-	3,456	-
HAMILTON, SETH A	8	72,700	1,600	-	650	-
HAMMOND LUMBER COMPANY	2	346,000	1,285,700		14,277	-
HANASETH, RYAN	11	103,000	45,300	-	1,298	-
HANCOCK COUNTY HABITAT FOR	5	46,700	-	-	409	-
HUMANITY						
HANLEY, CHRISTOPHER	4	1,212,800	532,000	-	15,267	Overpaid
HANLEY, CLAIR	0	38,700	-	-	339	349
HANLEY, CLAIRE	1	325,800	416,100	25,000	6,273	-
HANLEY, PETER	1	3,000	-	-	26	27
HANNAFORD BROS. CO., LLC	4	1,230,800	2,059,000	-	28,786	-
HANSCOM, MERTON P JR	-	-	12,000	12,000	-	-
HANSCOM, MERTON P JR	1	72,000	324,800	25,000	3,253	-
HARBORVIEW APARTMENTS LLC	6	1,028,500	1,825,200	-	24,970	-
HARDY, MARGARET A	9	104,700	151,400	25,000	2,022	-
HARE, JOSEPH H	2	344,200	334,900	-	5,942	10
HARLESS, MEGAN LYNN	9	83,100	5,500	-	775	-
HARNETT, ELISE G	2	138,100	247,400	25,000	3,154	-
HARNETT, ELISE G	30	73,900	-	-	647	-
HARRIGAN, FREDERICK J	1	34,600	-	-	303	-
	1	81,500	255,700	25,000	2,732	-
	1	36,100	10,700	-	410	-
	5	54,500	-	-	477	-
HARRIS, PATRICK K	3	141,200	393,500 409,600	25,000	4,460	-
HARRISON, NICHOLAS ALEXANDER C HARROP, GEORGE H	2 2	139,600	409,600	25,000 -	4,587	-
HARROP, GEORGE H	2 8	168,300 303,000		-	1,473	-
HART, CHARLES C	6	235,300	356,500 492,400		5,771 6,367	
HARTMAN, JUD	0	360,000	334,400		6,076	
HARTMANN, WAYNE J	1	168,300	383,300	25,000	4,608	- 1
HASKELL, ALMONT	2	83,200	208,800	31,000	2,284	-
HASKELL, BARBARA	3	90,100	326,600	25,000	3,427	-
HASKELL, MATTHEW B	18	168,400	724,900	-	7,816	-
HASKELL, RYAN	24	127,000	221,300	25,000	2,829	2,917
HASKELL, RYAN A	3	47,200	,	-	413	426
	5	17,200			10	120

OWNER	ACRES	LAND VALUE	BUILDING	EXEMPT	ORIGINAL	CURRENT DUE
HASTINGS, CRAIG	34	121,000	418,700	25,000	4,504	-
HASTINGS, NANCY & CRAIG W (1/2	1	252,900	265,900	25,000	4,321	-
INT)						
HASTINGS, NANCY & RANDAL D	35	5,800	-	-	51	-
HASTINGS, RANDAL D	8	103,200	245,800	25,000	2,835	-
HASTINGS, RANDALL D	39	6,300	-	-	55	-
HATCH, BARBARA	16	115,000	116,800	25,000	1,810	-
HATCH, DARLENE N	20	121,000	315,000	25,000	3,596	-
HATFIELD, CHARAL	2	148,700	416,600	-	4,946	-
HATFIELD, NANCY	1	403,200	875,800	25,000	10,973	-
HATHEWAY, JOSEPH H	1	86,200	369,100	25,000	3,765	-
	36	101,800	-	-	891	-
HAWKINS/SHELDON LIVING TRUST	2	242,700	298,200	25,000	4,514	-
HAYLEY, AMANDA J	13	54,500	144,300	25,000	1,521	-
	1 7	240,100	238,500	25,000	3,969	-
HAYS, WENDY M	7	149,600	293,000	25,000	3,654	-
	0	153,700	492,600		5,655	- Overneid
HEATON, JASON	3	8,500	28,200	- 25,000	321 6 205	Overpaid
HEAVRIN, DAGAN HEILNER REALTY TRUST II	25	335,000	399,100 938,000	- 25,000	6,205	-
HEILNER, FRED	23	904,600 197,600	938,000 492,900	- 25,000	16,123 5,823	-
HEINICKE, ELISABETH	3	454,100	492,900 956,500	- 25,000	12,343	
HEINO, MICHAEL C	1	86,600	152,200	-	2,090	
HENDERSON, HANNA MCCRUM	2	931,700	1,377,600		20,206	
HENDERSON, JOSEPH	1	112,700	33,400		1,278	
HENDERSON, JOSEPH	2	8,200	- 00,400	-	72	
HENDERSON, JOSEPH R	14	126,200	-	-	1,104	-
HENDERSON, JOSEPH R	5	78,700	-	-	689	-
HENDERSON, JOSEPH R JR	-	175,000	231,900	25,000	3,342	-
HENDERSON, MARCIA P	41	1,242,400	49,500	-	11,304	-
HENSCHKE, ALAN W	2	122,400	329,300	25,000	3,734	-
HERRICK, CAROLINE	1	237,200			2,076	-
HERRICK, CAROLINE	2	88,000	-	-	770	-
HERRICK, CAROLINE	58	155,400	-	-	1,360	-
HERRICK, CAROLINE	8	832,200	431,300	25,000	10,837	-
HERRICK, GROVES E	75	71,300	-	-	624	-
HERRICK, JOHN	1	110,000	326,700	25,000	3,602	-
HERRICK, JOHN W. & ALICE	24	152,000	165,100	25,000	2,556	-
HERRINGTON, MATTHEW J	4	1,279,100	794,400	-	18,143	-
HERRMANN, ROBERT	1	341,300	455,800	-	6,975	-
HERRON, LEE	210	108,900	125,300	-	2,049	-
HEWES 3 INC.	5	132,600	1,268,300	-	12,258	-
HEWES, WILLIAM M	2	71,600	254,200	-	2,851	-
HEWES, WILLIAM MICHAEL	6	75,600	-	-	662	-
HEWINS DRIVE REALTY LLC	2	345,000	470,400	-	7,135	-
HEWINS DRIVE REALTY, LLC	2	138,100	635,200	-	6,766	-
HEWINS DRIVE REALTY, LLC	2	138,500	513,700	-	5,707	-
HEWITT, JOANNE -TRUSTEE	4	291,000	819,800	25,000	9,501	-
HIGGINS, STEPHEN	2	86,800	184,000	25,000	2,151	-
HIGH LOON QUALIFIED PERSONAL	7	1,001,500	687,200	-	14,776	-
RESIDENCE TRUST NUMBER ONE					_	
HIGH TIDE NOMINEE TRUST	7	925,000	1,752,700	-	23,430	-
HIKADE ENTERPRISES, LLC	0	186,200	221,800	-	3,570	-
	1	244,000	1,756,500	-	17,504	-
	4	57,400	188,300	-	2,150	-
HIKADE, TIMOTHY B	-	-	9,000	9,000	-	-
HILE, JOSEPH P	4	94,300	296,100	25,000	3,197	-

OWNER HILL, GLENN	ACRES	LAND VALUE 171,700	BUILDING 491,600	EXEMPT	ORIGINAL 5,804	CURRENT DUE
HILL, LAURA J., JOHNSON, MARION R.	3	1,170,100	1,101,700	-	19,878	-
HILL, RUTH ANN	50	217,000	287,300	25,000	4,194	-
HILL, SANDRA B IRREVOCABLE TRUST	40	59,900			524	-
HILL, SANDRA B IRREVOCABLE TRUST	1	240,700	262,700	-	4,405	-
UTA 6/28/2019						
HINCKLEY, DANIEL P	1	80,600	136,500	25,000	1,681	1,729
HIPSKY, SUSAN F	1	182,200	422,400	25,000	5,072	-
HODGDON, DEAN K	10	511,200	201,400	-	6,235	-
HODGDON, DEAN K	125	361,100	342,400	-	6,156	-
HODGDON, DEAN K	2	71,000	-	-	621	-
HODGDON, DEAN K	6	151,300	148,200	-	2,621	-
HODGDON, ESTHER C	0	17,500	5,900	-	205	-
HODGDON, RICHARD	2	139,000	43,400	25,000	1,377	-
HOFFMAN, KENNETH	1	85,800	142,200	-	1,995	-
HOFFMANN, KENNETH	4	42,300	-	-	370	382
HOLBROOK, SHERALYN	11	479,000	778,900	25,000	10,788	-
HOLDEN, DAVID G & PAMELA	2	1,190,000	105,800	-	11,338	-
HOLLYFIELD, MICHAEL S	8	239,600	350,600	25,000	4,946	-
HOLMES, STEPHANIE L	47	213,100	102,600	-	2,762	-
HOOGKAMP, KAIYA BUTLER TORREY	1	136,000	202,400	-	2,961	Overpaid
HOOKS, BRIAN	3	943,700	125,300	-	9,354	-
HOOPER SR, DALE	-	-	14,400	14,400	-	-
HOOPER, CARLTON	2	157,700	420,400	25,000	4,840	-
HOOPER, CARLTON L	1	77,700	97,100	-	1,530	-
HOOPER, CECIL	1	28,400	11,100	-	346	-
	1	47,600	-	-	417	-
HOOPER, DALE E SR	1	87,800	84,500	25,000	1,289	1,329
HOOPER, LEONARD W & MARY ANN	2	108,900	155,600	25,000	2,096	-
HOOPER, STANLEY D	2	44,900	150,400	-	393	-
HOOPER, STANLEY D	0	68,300	159,400	25,000	1,774	-
	12	13,500		-	118	-
HOPKINS, DENNIS M	25 92	36,800			322 814	-
HOPKINS, DENNIS M (1/3 INT. EACH) HOPKINS, DENNIS, PAUL	92 58	75,200 82,700	17,800 132,800	_	1,886	
HOPKINS, REBECCA A	1	136,000	269,000	25,000	3,325	Overpaid
HOPKINS, SUSAN C	3	38,600	- 203,000	- 25,000	338	-
HOPKINS, TAMBRA J.	1	75,300	46,100	-	1,062	-
HOPPIN MAINE REALITY TRUST	6	1,371,900	866,800	-	19,589	
HORTON, FORREST A	20	138,800	-	-	1,215	-
HORTON, JANE WARD LIVING TRUST,	40	80,000	-	-	700	-
C/O JANE W HORTON		00,000				
HORTON, JANE WARD LIVING TUST	105	119,000	-	-	1,041	-
HORTON, KERRY T	13	203,000	-	-	1,776	-
HORTON, RICHARD T	1	170,500	37,600	31,000	1,550	-
HORTON, TABOR ALEXANDER	15	90,800	392,200	25,000	4,008	-
HORTON, TIMOTHY A	2	346,500	141,700	31,000	4,001	-
HORTON, WALLACE	2	150,700	6,600	25,000	1,158	-
HORWITZ, ELEANOR 2010 TRUST	32	123,000	-	-	1,076	-
HOUGHTON, AMY F	0	201,100	227,500	25,000	3,532	-
HOULIHAN, TIMOTHY	1	92,400	194,500	-	2,510	-
HOUSE, BRETT J	73	111,700	278,100	-	3,411	Overpaid
HOWARD, DEBORAH	3	48,800	-	-	427	-
HOWARD, DEBORAH J	1	85,000	116,900	-	1,767	Overpaid
HOWARD, GORDON	49	109,800	243,100	25,000	2,869	-
HOWE, GEORGE M	3	140,500	548,000	-	6,024	-
HUBBARD, LEON W JR	15	68,100	-	-	596	-

OWNER	ACRES	LAND VALUE	BUILDING	EXEMPT	ORIGINAL	CURRENT DUE
HUDGINS, JOSEPH D	-	175,000	279,100	-	3,973	Overpaid
HUDSON, SUSAN REVOCABLE TRUST	1	275,000	281,300	31,000	4,596	-
HUMPHREY, MOLLY V	3	124,600	283,000	-	3,567	-
HUMPHREYS, R.R. MICHAEL	1	170,800	70,400	-	2,111	-
HURVITT, MARK	0	81,100	488,600	25,000	4,766	-
HURVITT, MARY ALICE	1	246,000	310,900	25,000	4,654	-
HUSS, PAUL D	2	175,100	680,100	25,000	7,264	-
HUTCHINS, ALLISON H.	1	75,300	30,100	-	922	-
HUTCHINS, DOUGLAS B	10	11,300	-	-	99	-
HUTCHINS-CONRAD, JESSICA K	4	75,900	278,100	-	3,098	-
HUTCHINSON, BYRON P	22	94,000	-	-	823	-
HUTCHINSON, JULIANNA EDITH	6	254,000	-	-	2,223	Overpaid
JOHNSON						
HUTCHISON, KEITH	10	156,600	455,900	25,000	5,141	-
HYDE, MATTHEW G	49	535,400	1,076,600	25,000	13,886	-
HYNDS, JONATHAN R	4	94,800	276,600	-	3,250	-
IKAT 2, LLC	3	650,000	180,800	-	7,270	-
INGALLS, DONNA	15	83,500	-	-	731	-
INGALLS, DONNA	0	162,700	141,900	25,000	2,447	-
INGALLS, DONNA A	2	85,500	16,300	-	891	-
INGRAHAM, WENDY E & MARGO A	1	248,800	59,500	-	2,698	-
RUDDY						
J. BENJAMIN WOOTTEN REVOCABLE	22	332,000	981,300	25,000	11,273	-
TRUST						
J. BENJAMIN WOOTTEN REVOCABLE	5	246,400	272,200	-	4,538	-
TRUST						
J.S.ALLEN & SONS, LLC	0	107,500	372,800	-	4,203	-
JACOBUS, DYLAN	5	187,500	650,800	-	7,335	-
JACOBY, FRANKLIN R	3	41,000	-	-	359	2
JACOBY, HEATHER	7	1,253,700	923,000	-	19,046	-
JACQUELYN S KNOWLTON LIVING	6	100,000	479,100	31,000	4,796	-
TRUST						
JAFFRAY, CURTIS	35	143,400	284,600	-	3,745	-
JAFFRAY, CURTIS A	1	159,100	160,400	-	2,796	-
JAFFRAY, JAMES F JR	4	145,000	409,700	25,000	4,635	-
JAFFRAY, JAMES F JR	-	-	6,800	6,800	-	-
JAFFRAY, LUCY	1	69,400	135,800	-	1,796	-
JAMES GILMORE TRUST	55	133,600	432,400	25,000	4,734	-
JCW, LLC	0	5,100	-	-	45	-
JE BUTLER LLC	4	522,800	-	-	4,575	-
JEANNE H. PARTRICK IRREVOCABLE	1	322,600	610,800	-	8,167	-
TRUST						
JEANNE H. PARTRICK IRREVOCABLE	1	171,300	585,200	-	6,619	-
TRUST						
JEFFREY, JOHN D	10	157,000	329,600	25,000	4,039	-
JENKINS, HALEY E	14	137,000	96,900	25,000	1,828	1,885
JENNINGS, RAYMOND S	16	900	-	-	8	Overpaid
JENNINGS, RAYMOND S	5	361,700	857,600	25,000	10,450	-
JESSICA ASSOC.	5	84,000	-	-	735	Overpaid
JEWETT, SETH A	20	2,900	-	-	25	. 26
JEWETT, TIMOTHY F	20	45,500	-	-	398	-
JIM POINT LIMITED PARTNERSHIP	113	1,344,800	261,900	-	14,059	-
JIM POINT LIMITED PARTNERSHIP	1,013	479,900	103,800	-	5,107	-
2/3INT						
JOAN HORRIGAN CAMP IRREVOCABLE	11	107,700	224,800	-	2,909	-
TRUST						

OWNER JOHN B WARREN & KATHRYN N	ACRES 0	LAND VALUE 186,200	BUILDING 172,200	EXEMPT	ORIGINAL 3,136	CURRENT DUE
WARREN TRUST	0	100,200	172,200		0,100	
JOHN B WARREN & KATHRYN N	1	215,300	755,400	-	8,494	-
WARREN TRUST		-,	,		-, -	
JOHN B WARREN & KATHRYN N	0	213,800	172,200	-	3,378	-
WARREN TRUST						
JOHN B WARREN & KATHRYN N	0	147,200	426,500	-	5,020	-
WARREN TRUST						
JOHN B WARREN & KATHRYN N	0	214,400	316,300	-	4,644	-
WARREN TRUST						
JOHN B WARREN & KATHRYN N	0	164,600	446,000	-	5,343	-
WARREN TRUST						
JOHN B WARREN & KATHRYN N	1	123,700	93,100	-	1,897	-
WARREN TRUST						
JOHN C SHERIDAN IV IRREVOCABLE	2	357,000	-	-	3,124	-
TRUST						
JOHN S. RICHARDSON PERSONAL	7	1,981,000	1,462,400	-	30,130	Overpaid
RESIDENCE TRUST						
JOHNSON, BENJAMIN F IV	6	125,500	404,900	-	4,641	-
JOHNSON, NICHOLE A	1	149,600	157,000	-	2,683	-
JOHNSON, STEVEN P	1	111,500	310,100	25,000	3,470	-
JOHNSON, WILLIAM	1	240,400	154,900	25,000	3,240	-
JOHNSON, WILLIAM	3	116,000	343,400	-	4,020	-
JONATHAN FISHER HOUSE	3	141,300	573,800	715,100	-	-
JONES, RONALD E	1	125,400	26,700	-	1,331	-
JONES, SAMANTHA	18	69,100	3,600	-	636	656
JONES, SAMANTHA	10	102,100	173,200	-	2,409	2,484
JONES, SAMANTHA	120	99,500	-	-	871	898
JOSEPHINE M. IRELAND TRUST	1	389,700	334,400	-	6,336	-
JOSEPHINE M. IRELAND TRUST	9	788,200	-	-	6,897	-
JREA, LLC	120	98,300	-	-	860	-
JREA, LLC	2	45,800	-	-	401	830
JREA, LLC	27	29,800	-	-	261	-
JREA, LLC	20	20,300	-	-	178	-
JT REALTY, LLC	0	212,300	139,100	-	3,075	-
JT REALTY, LLC	0	64,600	26,600	-	798	-
JURICK, MATTHEW J 10%	5	146,500	505,900	25,000	5,490	-
KAISER, FREDERICK E II	2	123,000	324,300	25,000	3,695	-
KANNRY, JAMES	7	1,322,500	1,297,200	-	22,922	-
KARDOS, JESSICA L	1	69,200	155,700	-	1,968	-
KARL, ISABEL	0	74,500	117,500	-	1,680	-
KAUFFMAN, WILLIAM Y	63	61,500	-	-	538	-
KBK REALTY TRUST	4	757,600	49,100	-	7,059	-
KBR, LLC	0	104,100	158,700	-	2,300	-
KEEFE, CALVIN E	2	7,500	-	-	66	-
KEEFE, CALVIN E	2	7,500	-	-	66	-
KEEFE, HOWARD M	2	228,100	391,600	25,000	5,204	9,632
KEIRSTEAD, STEVEN	-	-	8,000	8,000	-	-
KEIRSTEAD, STEVEN	4	150,200	332,000	25,000	4,001	-
KELLEY PETERSON ASSOCIATES	341	58,900	-	-	515	-
	250	129,900	436,300	-	4,954	-
KELLY, DAVID	1	68,000	90,000	-	1,383	-
KELLY, SHANNON L	1	2,800	-	- 25,000	25	-
KELLY, STEPHEN PAUL	1	168,700	296,400	25,000	3,851	-
KELLY, STEPHEN PAUL KENELM E.L. GUINNESS REVOCABLE	25 3	59,800 1 302 000	- 516,000	-	523 15 908	- 14,376
	3	1,302,000	510,000	-	15,908	14,370
TRUST						

OWNER	ACRES	LAND VALUE	BUILDING	EXEMPT	ORIGINAL	CURRENT DUE
KENNEDY, DEVIN	1	86,200	260,700	-	3,035	-
KENNEDY, DONNA L	1	532,200	786,100	31,000	11,264	-
KENNEDY, HOLLY B	9	201,000	348,100	-	4,805	-
KERCHNER, REBECCA JOHNSON	3	965,500	483,100	-	12,675	-
KERNAN, MARJORIE	0	170,100	382,900	-	4,839	-
KERNAN, MARJORIE B	3	1,036,000	591,600	25,000	14,023	-
KERWIN, SUSAN E	0	88,100	202,200	25,000	2,321	Overpaid
KHOURY, GAIL M. (TRUSTEE)	5	31,600	-	-	277	Overpaid
KING, AUBREY	2	214,300	154,200	25,000	3,006	-
KING, DONALD K	8	597,900	365,100	25,000	8,208	-
KINGSTON, DEBRA	14	81,400	35,300	25,000	802	-
KIRK, JOHN P	13	2,083,500	1,891,300	-	34,780	-
KISH, STEVEN	22	175,000	362,600	25,000	4,485	-
KISSEL, DAVID	1	60,100	132,900	25,000	1,470	-
KIZALE FAMILY TRUST (REVOCABLE)	24	83,000	-	-	726	-
KLAIN, RICHARD JR	15	16,300	-	-	143	-
KLEMENZ, JENNIFER J	2	84,800	19,000	25,000	690	5
KLINE WILLIAMSON, KIMBERLY	10	372,900	533,800	25,000	7,715	-
KLOSTER, SCOTT	3	267,000	578,800	-	7,401	-
KNECHT, BENJAMIN	22	25,300	-	-	221	-
	37	388,500	1,722,200	2,110,700	-	-
KNISLEY, CHRISTINE L	25	78,900	-	-	690	-
KOLENDA, MARIA A	1	68,900	170,700	25,000	1,878	-
KOLISCH, EDWARD PIERRE	87	101,300	486,800	25,000	4,927	-
KOLISCH, EDWARD PIERRE	27	65,100	23,000	-	771	-
KOLISCH, EDWARD PIERRE	-	-	14,300	14,300	-	-
KOLLEGEWIDGWOK SAILING & EDUCATION ASSOC	-	-	140,400	-	1,229	-
KOLLEGEWIDGWOK YACHT CLUB	8	1,897,400	326,800	-	19,462	-
KOWALSKI, CHRISTOPHER R	3	71,200	261,200	25,000	2,690	-
KRUGER, FRANK K	1	120,500	319,800	-	3,853	-
KRUGMAN, ARNOLD	5	428,600	185,600	-	5,374	-
KUHL, KAREN REVOCABLE TRUST	3	517,500	394,000	-	7,976	8,224
LABRANCHE, JOSEPH	13	18,800	-	-	165	Overpaid
LAFFERTY, CINDY A	6	100,000	250,300	25,000	2,846	-
LAFLAM, TIMOTHY A	0	79,100	199,000	25,000	2,215	-
LAFRENIERE, PETER J	0	96,800	399,900	25,000	4,127	-
LAKE D JEFFREY TRUST	7	236,000	350,100	-	5,128	-
LAKE D JEFFREY TRUST	3	136,000	-	-	1,190	-
LAMERSON ELLEN	1	110,400	211,800	25,000	2,601	-
LAMOTHE, PETER J	3	244,500	402,600	25,000	5,443	-
LANDESBERG, ERIC R.	0	107,500	137,300	-	2,142	-
LANGWAY, JESU	6	57,700	-	-	505	-
LAPIERE, L	-	-	7,700	-	67	-
LAPPAHANINK REALTY TRUST	2	1,141,700	1,044,200	-	19,127	-
LARDNER, SAMUEL WORTHLEY	4	220,200	322,300	-	4,747	Overpaid
LARGAY, F. THOMAS, SUE	3	373,900	141,500	-	4,510	-
LARRABEE, ANNA G	6	151,000	331,200	25,000	4,001	-
LARSON, JOSEPH	1	137,200	208,000	-	3,021	-
LATVENAS, JOSEPH L	5	294,200	241,300	25,000	4,467	-
	5	551,800	788,100	25,000	11,505	-
LAURA MITCHELL REVOCABLE TRUST	1	308,800	702,700	-	8,851	-
LAVALLEE, JENNIFER G	0	48,800	-	-	427	-
LAWRENCE, ARAN BELLA	3	126,300	395,300	25,000	4,345	-
LAWSON, HEIDI L	4	93,300	73,000	-	1,455	-
	4	186,500	357,300	25,000	4,540	-
LAWSON, MORGAN E	11	106,500	330,800	25,000	3,608	-

OWNER	ACRES	LAND VALUE	BUILDING	EXEMPT	ORIGINAL	CURRENT DUE
LAWTHER, JEROME E	3	90,700	243,100	25,000	2,702	-
LAWTON, NICOLE L	9	1,112,000	1,491,200	25,000	22,559	-
LEACH, ARI E	2	60,600	-	-	530	Overpaid
LEACH, DUNCAN N	5	76,000	324,700	25,000	3,287	-
LEACH, EDWARD	0	50,500	-	-	442	-
LEACH, EDWIN	44	181,700	92,600	-	2,400	-
LEACH, FERNALD R LIVING TRUST	29	197,200	-	-	1,726	-
LEACH, FERNALD R LIVING TRUST	4	254,400	172,100	25,000	3,513	-
LEACH, PAUL	4	146,200	607,300	25,000	6,374	-
LEACH, SCOTT A	13	44,100	-	-	386	1
LEACH, TIMOTHY R	19	19,600	5,400	-	219	-
LEACH, VAUGHN	10	66,200	34,900	-	885	-
LEACH, VAUGHN W	2	137,300	328,700	25,000	3,859	-
LEACH, VAUGHN W	3	10,900	-	-	95	-
LEACH, VAUGHN W	19	76,700	-	-	671	-
LEAVITT, DANNY L	1	99,000	102,800	25,000	1,547	-
LEBLANC, ROBERT P	6	573,200	482,300	-	9,236	-
LEDIEN, BENJAMIN	1	85,000	254,500	31,000	2,699	2,783
LEE, JOHN L	2	46,400	-	-	406	Overpaid
LEE, KATHERINE	1	276,400	377,100	-	5,718	-
LEE, WESLEY T	5	74,800	184,100	31,000	1,994	-
LEFKOWITZ, LAWRENCE	4	275,600	674,500	25,000	8,095	-
LEIGHTON FAMILY REVOCABLE TRUST	26	180,500	71,900	-	2,209	-
LEIGHTON, ELEANOR	7	135,800	145,000	31,000	2,186	-
LEIGHTON, RANDELL	10	131,300	140,800	25,000	2,162	-
LEIGHTON, SHELDON A	2	139,400	209,400	25,000	2,833	-
LEONARD, DANA J	3	180,000	301,800	-	4,216	-
LEONARD, SONJA L	0	144,300	416,900	-	4,911	9
LESKO, LISA TRUSTEE	23	492,000	469,900	25,000	8,198	-
LETHEM, JONATHAN A	7	251,000	193,500	-	3,889	-
LETHEM, JONATHAN A	4	123,300	-	-	1,079	-
LEWIS, PAUL	0	150,600	191,400	-	2,993	-
LEWIS, WARREN W & JUDEE REEL	4	93,300	220,900	25,000	2,531	-
LIVING TRUST OF LUBEC						
LIANG 2019 REVOCABLE TRUST UTD	5	336,800	145,000	-	4,216	-
5/21/2019						
LILLIJACK, LLC	17	379,000	-	-	3,316	3,413
LILLY, PAIGE S	2	88,200	171,100	25,000	2,050	-
LINCOLN, SHARON P	0	52,300	83,600	-	1,189	-
LINDSTROM, GREGORY	66	228,800	637,600	-	7,581	7,817
LINNELL, ERIC	1	100,600	251,400	25,000	2,861	2,950
LIONE, PETER A	1	85,000	238,600	25,000	2,613	Overpaid
LIPSTADT IRREVOCABLE TRUST 1/2INT	79	75,200	-	-	658	-
LIPSTADT IRREVOCABLE TRUST 1/2INT	50	7,500	-	-	66	-
LIPSTADT, AARON TRUSTEE 1/2 INT	2	57,300	7,300	-	565	-
LITWILLER, LESLEY	1	123,200	459,100	25,000	4,876	-
LIZA ENGLISH NEVIN REVOCABLE	2	508,300	-	-	4,448	-
TRUST						
LOFLIN, GLENN	3	92,200	262,100	-	3,100	-
LOGAN, REGINALD	124	152,900	-	-	1,338	-
LOGUE, EDWARD AND PAMELA M	5	318,500	128,800	-	3,914	-
LOGUE						
LONG, DAVID A & JANE E	1	240,400	207,900	-	3,923	-
LONG, JANET	3	994,400	230,100	-	10,714	-
LONG, JANET (1/2 INT)	16	129,000	-	-	1,129	-
LONG, KATHLEEN	11	157,800	217,100	25,000	3,062	-
LONG, MICHAEL	2	605,000	500,900	-	9,677	-

OWNER	ACRES	LAND VALUE	BUILDING	EXEMPT	ORIGINAL	CURRENT DUE
LONG, ROBERT	0	47,400	-	-	415	-
LONG, THOMAS V	4	27,800	-	-	243	-
LONGAKER, SUSAN R	4	360,700	268,000	-	5,501	-
LOOMIS, WILLIAM	1	85,100	123,200	25,000	1,604	-
LOPEZ, ANDREA M	1	340,200	685,600	-	8,976	Overpaid
LORD, MARY	3	116,000	71,200	25,000	1,419	Overpaid
LORIO, NOAH	116	111,300	183,400	25,000	2,360	-
LOUKES, SCOTT C	1	136,000	286,500	25,000	3,478	-
LOWELL, MARYANNA	2	121,800	304,100	-	3,727	-
LOWELL, MEGAN	1	488,000	152,700	-	5,606	-
LOWELL, MEGAN	0	67,100	-	-	587	-
LOWELL, MEGAN C	7	84,500	-	-	739	-
LOWELL, MEGAN C	30	93,500	-	-	818	-
LUCAS, JOHN D	5	95,500	295,600	-	3,422	-
LUKER, TIVON N	2	105,800	273,300	25,000	3,098	-
LUND, CATHARINE C	58	1,355,700	112,000	-	12,842	13,242
LUSKEY, ANN K REVOCABLE TRUST	5	576,900	305,000	-	7,717	-
LYMBURNER, DELMONT	10	37,300	-	-	326	1
LYNN, ARTHUR J	2	67,600	203,100	-	2,369	Overpaid
LYON, HEATHER CELESTE	49	215,200	183,800	25,000	3,273	-
LYON, MARK E	86	177,800	-	-	1,556	1,604
LYON, WENDY (T.I.C.)	5	1,144,100	1,614,000	-	24,133	-
LYONS, JOSEPH R	2	44,500	-	-	389	401
LYONS, LINDA	3	91,000	174,500	25,000	2,104	2,170
LYONS, ROBERT B	1	85,500	256,200	25,000	2,771	_,
M.E. ASTBURY & SON, INC	18	20,500		-	179	-
MAAS, ELIZABETH		640,400	282,600	-	8,076	-
MACCANNELL, JOHN S	7	136,400	374,500	25,000	4,252	-
MACDOWELL, WILLIAM	4	73,900	279,400	25,000	2,873	-
MACLEAN, ELAINE K LIVING	3	68,800	291,100	-	3,149	7
TRUSTDATED 6/2/2004	0	00,000	201,100		0,140	,
MACLEOD, DAVID	41	7,100	-	-	62	-
MACLEOD, LINDA (1/2 INT)	50	8,500	-	-	74	-
MACNAIR, JAMIE AUSTIN	10	63,700	-	-	557	-
MACOMBER, SEANNA MARIE	16	115,000	381,300	25,000	4,124	-
MACQUINN, HAROLD INC.	173	163,600	-	-	1,432	-
MACQUINN, REBECCA TRUSTEE	22	620,300	770,800	-	12,172	19
MADCAP PROPERTIES LIMITED	1	2,500	-		22	-
PARTNERSHIP		2,000				
MADCAP PROPERTIES LIMITED	202	85,500	19,000		914	-
PARTNERSHIP	LUL	00,000	10,000		014	
MADCAP PROPERTIES LIMITED	2	591,500	-	-	5,176	-
PARTNERSHIP	-	001,000			0,170	
MADCAP PROPERTIES LIMITED	74	14,100	-		123	0
PARTNERSHIP	14	14,100			120	Ŭ
MADCAP PROPERTIES LIMITED	2	713,000	593,400		11,431	-
PARTNERSHIP	-	710,000	000,100		11,401	
MADCAP PROPERTIES LIMITED	4	1,492,900	1,023,200		22,016	-
PARTNERSHIP	-	1,432,300	1,020,200		22,010	
MADDEN, DEREK A	70	67,100	-		587	_
MADDEN, DEREK A	25	4,100	-	-	36	-
MADDEN, DEREK A	30	4,100	-		392	-
MADISON, SUSAN L, LEACH, EDWIN M	12	13,500	-		118	-
JR (TRUSTEES)	12	10,000	-	-	110	-
MADISON, SUSAN L., LEACH, EDWIN	137	137,500		-	1,203	-
M.JR. (TRUSTEES)	107	107,500			1,200	

OWNER	ACRES	LAND VALUE	BUILDING	EXEMPT	ORIGINAL	CURRENT DUE
MADISON, SUSAN L., LEACH, EDWIN	15	80,100		-	701	-
M.,JR. (TRUSTEES)						
MAHONY, MARK JOSEPH	1	204,000	-	-	1,785	3,945
MAIDEN, MARGARET	1	444,600	471,900	25,000	7,801	-
MAIDEN, MARGARET D	3	124,500	175,400	-	2,624	-
MAINE COAST HERITAGE TRUST	1	245,000	-	245,000	-	Overpaid
MAINE COAST HERITAGE TRUST	2	112,000	-	112,000	-	Overpaid
MAINE COAST HERITAGE TRUST	7	119,000	-	119,000	-	
MAINE COAST HERITAGE TRUST	7	119,000	-	119,000	-	-
MAINE COAST HERITAGE TRUST	2	234,500	-	234,500	-	-
MAINE MILLING, LLC.	2	58,900	24,400	-	729	8
MAINE SCAPE, INC.	5	361,500	402,900	-	6,689	-
MAINE TREE HOUSE, LLC	2	247,400	610,100	-	7,503	-
MALHOTRA, PAMELA ANN	2	171,200	598,200	-	6,732	-
MALINOWSKI, MARTHA G, TRUSTEE	1	197,500	615,800	-	7,116	-
MALLOW, DONALD	2	376,600	579,000	-	8,362	-
MALM, BARBARA	2	58,500	-	-	512	-
MALM, BARBARA	2	175,000	290,900	25,000	3,858	-
MALM, CARL R	10	464,300	-	-	4,063	-
MANDERSON, JOHN P	67	117,400	-	-	1,027	-
MANGANARO, ELLEN MORRIS	9	987,500	847,600	-	16,057	-
MANION FAMILY TRUST	6	362,500	433,300	-	6,963	-
MANION, PHILIP C	2	89,200	506,600	-	5,213	12,571
MANN, M JANE ALLEN	53	7,900	-	-	69	-
MANN, M JANE ALLEN	4	700	-	-	6	6
MANN, M JANE ALLEN	99	18,700	-	-	164	-
MANYAK, MICHELLE A	1	111,100	95,100	25,000	1,586	-
MANYAK, RAYMOND	9	131,700	173,000	31,000	2,395	-
MANZELLA, DAVID F	1	42,100	-	-	368	-
MAREK, STEPHEN P	1	109,700	-	-	960	-
MAREK, STEPHEN P	1	181,800	668,700	25,000	7,223	-
MARGARET GOOSTRAY TRUST	5	551,300	98,300		5,684	-
MARIE, ALEX	57	583,600	29,500	-	5,365	-
MARINE ENVIRONMENTAL RESEARCH	0	190,100	365,800	555,900	-	-
INST	-	,		,		
MARKEY, EDWARD	23	315,500	321,500	25,000	5,355	-
MARKOS, JAMES L JR	-	150,000	227,500	25,000	3,084	-
MARKOSIAN, PAUL	0	67,500	22,500		788	-
MARKS, CARRIE A	2	122,700	178,800	25,000	2,419	1,468
MARKS, CHRISTOPHER	10	514,000	503,900	-	8,907	-
MARKS, REBECCA	2	36,000	-	-	315	-
MARKS, ROGER	5	409,600	426,200	25,000	7,095	-
MARSCHHAUSEN, DIRK	2	113,300	423,900		4,701	-
MARSH, JAMES III	2	139,000	111,000	-	2,188	-
MARSH, JAMES III	2	280,000	317,300	25,000	5,008	-
MARSHALL, GEOFFREY W	- 1	85,000	116,400		1,762	-
MARSHALL, GEOFFREY W	2	111,600	244,000	-	3,112	-
MARSHUETZ, RICHARD J	2	346,500	473,300	31,000	6,902	-
MARSHUETZ, RICHARD J	2	456,600	-	-	3,995	-
MARTIN, DELLA	6	100,600	257,500	25,000	2,915	-
MARTIN, MICHAEL H	2	89,200	7,700		848	-
MARTIN, MICHAEL H	2	89,200	16,700		927	Overpaid
MARTIN, MICHAELTI MARTIN, SHANNON E	1	136,300	468,900	25,000	5,077	-
MARTIN, SHANNON E	-	-	468,900 6,600	6,600	- 5,077	-
MARTIN, SHANNON E MARTIN, WHITNEY ANNE	- 12	108,300	371,400	25,000	- 3,979	-
MARTINEZ, JESSICA	6		571,400	- 25,000		-
MARTINEZ, JESSICA MATAYO GROUP INVESTMENTS, LLC		49,200	171 500	-	431	444
WATATO GOULT INVESTIVIENTS, LLC	1	86,200	171,500	-	2,255	105

OWNER	ACRES	LAND VALUE	BUILDING	EXEMPT	ORIGINAL	CURRENT DUE
MATAYO GROUP INVESTMENTS, LLC	0	116,900	134,600	-	2,201	Overpaid
MATTSON PROPERTY MANAGMENT LLC	2	58,500	-	-	512	-
MATTSON, BROCK	3	51,700	-	-	452	-
MATTSON, BRUCE	61	207,700	439,400	25,000	5,443	-
MATTSON, BRUCE W	3	65,400	-	-	572	-
MATTSON, LEAH	6	74,000	-	-	648	-
MATTSON, MATTHEW M	30	161,400	332,000	25,000	4,099	-
MAXIM, VICTORIA L	11	107,500	355,000	25,000	3,828	-
MAXWELL PROPERTY MANAGEMENT,	2	209,800	1,386,800	-	13,970	6,346
LLC						
MAY, JAMES W. JR. & LINDA C.	23	2,002,000	1,671,500	-	32,143	32,981
(TRUSTEES)						
MCALONIE, MEGAN M	18	183,800	282,700	25,000	3,863	-
MCB PARTNERSHIP	30	46,800	-	-	410	-
MCCARTY, KEVIN	24	177,900	351,100	-	4,629	-
MCCLURE, KATHLEEN	50	75,000	-	-	656	-
MCCLURE, KATHLEEN	61	258,700	390,000	25,000	5,457	-
MCCORMICK, ROBERT	1	45,300	119,800	25,000	1,226	-
MCCRUM, ARRLINGTON B III TRUST	6	1,470,600	1,295,200	-	24,201	-
(1/2 INT)						
MCCURDY, ALEXANDER III	5	276,900	242,800	-	4,547	-
MCFARLAND, JASON R	5	46,000	-	-	403	-
MCFARLAND, MICHAEL M	3	59,800	-	-	523	-
MCFARLAND, MICHAEL M	3	115,100	208,100	25,000	2,609	-
MCFARLAND, ROSANNA	2	69,500	319,100	25,000	3,182	3,280
MCFARLAND, STEPHEN B	11	6,400	-	-	56	-
MCGAHA, MARK C	2	113,700	329,100	-	3,875	-
MCGRAW, ANN	4	77,200	331,500	25,000	3,357	-
MCGRAW, JOEL	14	1,400	-	-	12	-
MCGRAW, JUSTINE C	3	90,100	376,300	25,000	3,862	-
MCGRAW, KATHERINE	17	217,000	212,100	25,000	3,536	4,810
MCGREGOR, TONI E	10	52,400	2,500	-	480	-
MCGUIRE, STEPHANIE E	1	38,500	174,200	25,000	1,642	-
MCINTIRE, CHAD	1	68,000	197,200	25,000	2,102	-
MCKAY, RICHARD	2	88,000	177,600	25,000	2,105	-
MCMAHON, WENDY	2	112,300	351,600	25,000	3,840	-
MCMANUS-RACKLIFF, JANICE M	8	103,300	153,100	31,000	1,972	-
MCMILLAN, JON T	6	300,400	436,700	25,000	6,231	-
MCNAMARA, ROBERTA H	2	122,800	364,000	25,000	4,041	-
MCNEARY, MATTHEW W	6	125,000	171,400	-	2,594	-
MCNEARY, RICHARD L II	2	460,700	177,500	-	5,584	-
MCNEIL, JAMIE	1	96,400	316,600	-	3,614	-
MCTIGHE, ESME	40	12,300	-	-	108	-
MCVAUGH, MICHAEL	1	170,900	598,100	-	6,729	-
MCVAY, BRYAN	3	78,400	362,000	-	3,854	-
MCVAY, RAYMOND E. & JESSICA	38	71,900	-	-	629	-
MCVEY, MARGARET	1	59,000	-	-	516	-
MCVEY, MARGARET E	2	186,200	319,500	25,000	4,206	-
MEANS, RALSTON H III	2	86,500	225,100	25,000	2,508	-
MEANS, RALSTON H III	3	35,600	- -	- 25.000	312	-
	12	76,000	258,000	25,000	2,704	-
	5	191,700	412,400	25,000	5,067	-
MERRILL & HINCKLEY	-	-	714,400	-	6,251	-
MESSENGER, ROBERT G METAMORPHIC ARTS LLC	8	252,400	673,800	25,000	7,886	-
	69 2	96,700 71,000	- 319,800	-	846 3 420	-
METAMORPHIC ARTS LLC Meuer, David John	25	71,000			3,420	-
INCUCI, DAVIU JUIII	э	62,400	225,700	25,000	2,302	-

OWNER	ACRES	LAND VALUE	BUILDING	EXEMPT	ORIGINAL	CURRENT DUE
Meuer, David John	-	-	3,600	3,600	-	-
MEYER, JILL	33	30,200	-	-	264	272
MICHAEL L. RUDOLPH LIVING TRUST	1	170,300	450,700	-	5,434	-
MICHALSKY, BARBARA	-	175,000	293,600	-	4,100	-
MICHIE, EVAN A	10	57,800	-	-	506	-
MICHIE, SAMUEL H	8	56,100	-	-	491	-
MILINOVICH, MICHAEL	5	50,600	196,100	25,000	1,940	-
MILLER, DAVID S	10	1,126,400	1,815,200	25,000	25,520	-
MILLER, JAYE E	2	88,000	21,700	25,000	741	-
MILLER, JOHN R	10	39,000	15,300	25,000	256	-
MILLER, LAURENE	1	195,700	320,300	25,000	4,296	-
MILLER, NANCY LEE	2	676,100	1,286,100	-	17,169	-
MILLER, RICHARD T	4	186,300	360,300	-	4,783	-
MILLER-LITTLE, SAMUEL G	7	928,000	572,200	-	13,127	-
MILLIKEN, JOHN	-	-	2,900	2,900	-	-
MILLIKEN, JOHN F JR	150	493,700	499,000	25,000	8,467	Overpaid
MILLIKEN, KAREN C P	1	45,100	-	-	395	-
MILLIKEN, LUCRETIA	1	75,700	157,500	25,000	1,822	-
MILLIKEN, NINA	1	80,800	23,100	-	909	-
MILLIKEN, NINA	2	53,100	-	-	465	-
MILLS, MONTE D	4	352,500	280,900	-	5,542	-
MILLS, SUSAN G	11	262,500	280,600	25,000	4,533	-
MILTNER, BRADLEY S	15	113,700	272,000	25,000	3,156	-
MILTNER, BRADLEY S	13	19,500	-	-	171	-
MILTNER, BRADLEY S	0	4,000	-	-	35	-
MITCHELL, FRANCESCA	1	168,700	329,300	25,000	4,139	-
MITCHELL, FRANCESCA	23	399,800	383,500	-	6,854	-
MITCHELL, FRANCESCA, HENRY & PAUL	26	371,000	-	-	3,246	-
MITCHELL, JILLIAN E	4	64,900	-	-	568	Overpaid
MITCHELL, LORENZO	16	212,800	1,699,400	-	16,732	-
MITCHELL, ROBERT P	1	182,000	-	-	1,593	0
Mixer, Stephen & Stuart	2	88,000	68,600	25,000	1,152	-
MOEYKENS, SHANE	31	95,200	-	-	833	-
MONAHAN, RICHARD P	6	98,500	133,100	-	2,027	-
MONROE, JAMES	28	133,000	259,900	25,000	3,219	-
MONROE, JAMES	14	69,500	-	-	608	-
MONROE, JONATHAN E	19	120,200	101,500	-	1,940	-
MONTGOMERY, ERIN	7	48,200	72,800	25,000	840	-
MOON, JANE	5	187,500	168,300	25,000	2,895	-
MOON, JANE	0	77,500	-	-	678	-
MOORE, DOUGLAS J. & CONNIE J.	22	71,500	16,300	25,000	550	-
MOORE, LAURA K	-	-	10,400	10,400	-	-
MOORE, LAURA K	2	88,900	355,600	25,000	3,671	-
MOORS, KATHERINE	1	85,000	193,200	25,000	2,216	-
MOR, CAROLYN GREENE	8	103,000	292,300	25,000	3,240	-
MORAN, DENNIS	0	170,000	180,000	25,000	2,844	-
MOREY, TROY V	42	173,600	380,700	-	4,850	-
MORGENTHALER-NANSON, PAMELA	1	156,700	419,700	-	5,044	-
MORRIS, CHRISTOPHER A	2	111,200	120,100	25,000	1,805	-
MORRIS, PADRAIG PEARSE	8	665,400	14,700	-	5,951	-
MORRISON, ANGUS D	13	103,800	161,600	-	2,322	-
MORRISON, JOHN G	13	1,800	-	-	16	Overpaid
MORRISON, LINDA K	2	939,200	1,148,900	-	18,271	-
MORSE, CLINTON S	12	806,100	595,100		12,261	-
MOTE, ALMA J	1	119,300	254,000	25,000	3,048	-
MOULTON, A.R.III	48	780,300	753,900	25,000	13,206	-
MOULTON, LYNDA W	3	141,600	355,000	25,000	4,127	0

IMTE FAMILY LIMITED PARTNERSHIP         10         1,340,000         1,331,500         -         23,376         -           MULLEN, WULLAN AF         20         120,400         386,400         25,000         4,181         -           MUREY, LOUISE TRUSTEE OF THE         3         481,200         25,700         -         4,485         -           MURPHY, CAROL         99         97,300         33,800         25,000         828         -           MURPHY, CAROL         99         97,300         34,800         25,000         828         -           MURPHY, CANDL         99         97,300         124,800         25,000         8,328         -           MURPHY, JERNAN JAMES         7         84,100         378,600         25,000         8,328         -           MURRAY, JENNAN JAMES         7         84,100         35,00         -         7,83         -           MURRAY, JANES W         5         97,000         160,500         25,000         1,833         -           MURRAY, JANES W         5         97,000         -         892         -         -           NURRAY, JANES W         5         97,000         -         892         -         -		ACRES	LAND VALUE		EXEMPT		CURRENT DUE
MULLIAM E         20         120,400         382,400         25,000         4,181         -           MURFEY,LOUISE TRUSTEE OF THE         3         4481,200         25,000         -         4,435         -           MURINIK, MICHAEL G         29         399,400         455,000         -         -         1,433         -           MURPHY, CAROL         89         97,300         38,800         25,000         1,814         -           MURPHY, JEPREY R.OC/TRUSTEE         20         148,100         77,800         25,000         1,814         -           MURPHY, RONALD B IV         1         85,200         1124,800         25,000         1,814         -           MURRAY, HENDAN LAMAES         7         84,700         35,000         -         1,807         -           MURRAY, HENRY E         6         98,800         14,500         -         1,807         -           MURRAY, MENRS W         5         97,000         -         83         -         -           MURRAY, JENEALTY TRUST         67         10,400         -         -         83         -           MURRAY, JENEALTY TRUST         65         9,500         -         -         83         -							-
NUMERY, LOUISE TRUSTEE OF THE         3         441200         25,700         -         4,485         -           MURINK, MICHAELG         2         399,400         458,000         -         7,485         3,603           MURIPHY, CAROL         89         97,300         33,800         25,000         1,814         -           MURIPHY, DENNIS         6         175,800         126,800         25,000         1,814         -           MURIPHY, JORYA         0         107,500         124,800         25,000         1,814         -           MURIPHY, JORYALDB IV         1         85,200         211,700         -         2,984         -           MURRAY, BRENDAN JANES         7         84,700         35,500         -         772         -           MURRAY, BRENDAN JANES         7         10,400         -         1,807         -         1,807         -           MURRAY, JANES W         5         57,000         120,500         2,5000         2,034         -           NURRAY, FINENYE         6         99,100         7,000         -         98         -           NURRAY, KINENALDI YTRUST         65         147,100         -         3760         -         3				,			
NURINK, MICHAEL G         2         399.400         450,000         -         7.485         3.603           MURPHY, CAROL         89         97,300         33,800         25,000         928         -           MURPHY, JEPREY R.C.TRUSTEE         20         48,100         -         -         421         -           MURPHY, JORI ALISON         4         94,100         379,600         25,000         1,84         -           MURPHY, LORI ALISON         4         94,000         3,500         -         772         -           MURPHY, NONALD B IV         1         85,200         160,500         2,5000         1,893         -           MURRAY, JAMES W         5         97,000         160,500         -         1,607         -           MURRAY, JAMES W         5         97,000         -         93         -         -           MURRAY, JAMES W         5         97,000         -         93         -         -           ND. MADDEN REALTY TRUST         65         9,900         -         -         83         -           NASON, DAWN B         2         137,500         24,100         -         2,903         2,994           NASON, DAWN B							
NUBRY, CAROL         89         97.300         33.800         25.000         928         .           MURPHY, DENNS         6         175.800         .         .         .         .421         .           MURPHY, JOEVA         0         107.500         124.800         25.000         1.814         .           MURPHY, JOLVA         0         107.500         378.600         25.000         1.814         .           MURPAY, BRENDAN JAMES         7         84.700         35.00         .         .772         .           MURRAY, BRENDAN JAMES         7         84.700         145.500         25.000         1.833         .           MURRAY, BRENDAN JAMES         5         97.000         16.500         25.000         1.833         .           MURTH, MARIA S CHISHOLM, HOMER-         1         19.200         1.4500         .         1.607         .           N.D. MADDEN REALTY TRUST         65         9.500         7.0         9.283         .         .           NASON, DAWN B         2         137.500         219.300         2.5000         2.607         .           NASON, DAWN B         2         137.500         2.1030         2.5003        170							
NURPHY, DENNIS         6         175,800         -         -         1,538         -           MURPHY, JORTAU, JEFFREY R CO-TRUSTEE         20         44,100         -         -         421         -           MURPHY, JORTALISON         4         94,100         379,600         25,000         3,926         -           MURPAY, BANDAD B IV         1         85,200         211,700         -         2,508         -           MURRAY, HENYE         6         98,800         142,500         25,000         1,893         -           MURRAY, HARYE         6         98,800         14,500         -         1,607         -           MURRAY, MARES W         5         97,000         -         92         -         -           NURRAY, MARES W         5         97,000         -         983         -         -           NURRAY, MARES W         5         97,000         -         920         2,994         -           NASON, DAWN B         2         137,500         24,000         -         2,903         -           NASON, DEAN G         1         136,000         12,9300         2,5000         3,374         -           NASON, DEAN G							5,005
NURPHY, JEFFREY R CO-TRUSTEE         20         48,100         -         -         421         -           MURPHY, JODY A         0         107,500         124,800         25,000         1,814         -           MURPHY, RONALD B IV         1         85,200         211,700         -         2,598         -           MURPAY, BENDAN JAMES         7         84,700         35,300         -         772         -           MURPAY, HENRY E         6         98,800         142,500         25,000         1,893         -           MURPAY, MENDAN JAMES         7         84,700         3,500         -         892         -           MURPAY, MERAL CHISHOLM, HOMER-         4         199,200         14,500         -         892         -           ND. MADDEN REALTY TRUST         67         10,400         -         91         -         -         882         -           NASCIN, DAWN B         2         137,500         219,300         25,000         3,447         -           NASCIN, DAWN B         2         137,500         246,100         -         2,930         -           NASCIN, DAWN B         2         144,500         -         -         3,74							
MURPHY, JODY A         0         107,500         124,800         25,000         1,314         -           MURPHY, RORIALDS IV         1         85,000         21,700         -         2,598         -           MURRAY, BRENDAN JAMES         7         84,700         3,500         -         772         -           MURRAY, BRENDAN JAMES         7         84,700         160,500         25,000         1,833         -           MURRAY, JARES W         5         97,000         160,500         25,000         1,833         -           MURRAY, MARIA & CHISHOLM, HOMER-         1         19,000         -         822         -           ND. MADDEN REALTY TRUST         67         10,400         -         -         83         -           NASCN, DAWN B         2         137,000         17,000         -         2,803         2,994           NASON, DAWN B         2         137,000         21,800         -         1,700         -           NASON, DAWN B         2         137,000         24,6100         -         2,803         -           NASON, DAWN B         2         147,100         271,800         2,800         3,627         -           NASON, DAWN B<							-
MURPHY, LORI ALISON         4         94,100         379,600         25,000         3,926         -           MURPHY, RONALD B IV         1         85,200         211,700         -         2,568         -           MURPAY, BENDAN JAMES         7         84,700         3,500         -         772         -           MURRAY, HENRY E         6         98,800         142,500         25,000         1,803         -           MURRAY, HENRY E         6         98,800         142,500         2,600         1,807         -           TRUSTEES         -         882         -         -         882         -           ND. MADDEN REALTY TRUST         65         9,500         -         -         882         -           NASON, DAWN B         2         137,500         219,300         25,000         2,403         2,994           NASON, DAWN B         2         137,500         249,400         -         3,447         -           NASON, DEAN G         1         43,000         169,700         2,500         3,447         -           NASON, DEAN G         1         106,000         24,800         2,903         -         -         -         -         -							
MURPHY, RONALD B IV         1         85,200         211,700         -         2,598         -           MURRAY, BRENDAN JAMES         7         84,700         3,600         -         7772         -           MURRAY, IMENY E         6         98,000         142,500         25,000         2,334         -           MURH, MARIA & CHISHOLM, HOMEP.         4         169,200         14,500         25,000         2,334         -           MUTH, MARIA & CHISHOLM, HOMEP.         1         169,200         -         892         -           ND. MADDEN REALTY TRUST         67         10,400         -         91         -           NALEWAJEK, KIMBERLY         6         99,100         7,000         -         283         -           NASON, DYLAN         3         90,500         103,800         -         1,700         -           NASON, DYLAN         3         90,500         103,800         -         1,700         -           NASON, DEAN G         1         43,500         24,6100         -         2,903         -           NASON, DEAN G         1         43,000         -         1,700         -         1,700           NASON, DEAN G         1							
MURRAY, BRENDAN JAMES         7         84,700         3,500         -         772         -           MURRAY, JANES W         6         98,800         142,500         25,000         18,03         -           MURRAY, JANES W         5         97,000         16,050         25,000         2,034         -           MUTH, MARIA & CHISHOLM, HOMER-         4         169,200         14,500         -         16,07           NUSEROWITZ, MOSHE         126         101,900         -         -         83         -           NJ, MADDEN REALTY TRUST         65         9,500         2,5000         2,933         2,994           NASON, DAWN B         2         137,500         219,300         25,000         3,447         -           NASON, DAWN B         2         147,100         271,800         25,000         3,374         -           NASON, DEAN G         1         143,000         -         -         3,76         -           NASON, DEAN G         1         166,600         615,800         25,000         3,374         -           NASON, DEAN G         73         145,900         25,000         3,687         -           NELS, ELZABETH A         4							
MURRAY, HENRY E         6         98,800         142,500         25,000         1,893            MURRAY, JAMES W         5         97,000         160,500         25,000         2,034            TRUSTEES         1         126         101,900         -         -         882         -           N.D. MADDEN REALTY TRUST         67         10,400         -         -         93         -           N.D. MADDEN REALTY TRUST         65         9,500         -         83         -           NALEWAJEK, KIMBERLY         6         99,100         7,000         2,903         2,994           NASON, DAWN B         2         137,500         219,300         25,000         2,933         -           NASON, DEAN G         1         45,000         -         -         376         -           NASON, DEAN G         1         145,000         -         -         376         -           NASON, DEAN G         1         145,000         271,800         3,374         -         -           NELSCH, CHRISTOPHER LEE         1         116,600         615,800         25,000         3,987         -           NELSCH, CHRISTOPHER LEE         1 <td></td> <td></td> <td></td> <td></td> <td>_</td> <td></td> <td>_</td>					_		_
MURRAY, JAMES W         5         97,000         160,500         25,000         2,034         -           MUTH, MARIA & CHISHOLM, HOMER- TRUSTEES         4         199,200         14,500         -         160,77         -           MYEROWITZ, MOSHE         126         101,900         -         -         892         -           ND. MADDEN REALTY TRUST         67         10,400         -         -         83         -           NALEWAJEK, KIMBERLY         6         99,100         7,000         2,928         -         -           NASON, DAWN B         2         137,500         219,300         25,000         2,933         2,994           NASON, DEAN G         1         43,000         -         -         376         -           NASSON, DEAN G         1         43,000         160,500         25,000         3,374         -           NASSON, DEAN G         1         166,600         615,800         25,000         3,374         -           NELS, ELIZABETH A         4         93,100         189,700         25,000         3,374         -           NELS, ELIZABETH A         1         110,400         25,000         3,374         -           NELS, E	*				25 000		
MUTH, MARIA & CHISHOLM, HOMER- TRUSTEES         4         169,200         14,500         -         1,607         -           NUCROWITZ, MOSHE         126         101,900         -         -         832         -           N.D. MADDEN REALTY TRUST         65         9,500         -         -         83         -           N.D. MADDEN REALTY TRUST         65         9,500         7.00         -         928         -           NASON, DAWN B         2         137,500         219,300         25,000         3,447         -           NASON, DIAWN B         2         137,500         246,100         -         2,933         -           NASON, DEAN G         1         43,000         -         -         3,76         -           NASON, DEAN G         1         166,600         615,800         25,000         3,374         -           NELESKI, LUZABETH A         4         93,100         -         1,277         -           NELESKI, LUZABETH A         4         93,100         -         1,1713         -           NELESKI, NANE M         0         148,600         279,800         -         1,717         -           NELESKI, NANE M         0         <							
TRUSTEES       NYEROWITZ, MOSHE       126       101,900       -       -       892       -         ND. MADDEN REALTY TRUST       65       9,500       -       -       83       -         NALEWAJEK, KIMBENLY       65       9,500       -       -       83       -         NASON, DAWN B       2       137,500       219,300       25,000       2,903       2,994         NASON, DYLAN       3       90,500       103,800       -       1,700       -         NASON, DAWN B       2       137,500       221,000       25,000       3,447       -         NASSON, DEAN G       1       43,000       -       -       376       -         NASSON, DEAN G       1       136,700       246,100       -       2,903       -         NASSON, DEAN G       1       166,600       615,800       25,000       3,74       -         NELS, ELIZABETH A       4       93,100       189,700       25,000       2,266       -         NELS, ELIZABETH A       4       93,100       189,700       25,000       3,749       -         NELS, ELIZABETH A       1       100,000       228,600       6,000       3,887       -							_
MYEROWITZ, MOSHE         126         101,900         -         -         892         -           N.D. MADDEN REALTY TRUST         67         10,400         -         -         83         -           NALEWAJEK, KIMBERLY         6         99,100         7,000         -         928         -           NASON, DAWN B         2         137,500         219,300         25,000         3,447         -           NASON, STEPHEN SIDNEY         5         147,100         271,800         25,000         3,344         -           NASSON, DEAN G         1         85,700         246,100         -         2,903         -           NASSON, DEAN G         1         136,300         274,300         25,000         3,374         -           NASSON, DEAN G         1         146,600         615,800         25,000         3,097         -           NELESKI, END B         73         145,900         -         1,277         -           NELSKI, END B         73         145,900         -         1,277         -           NELSKI, MAME         0         148,600         29,800         6,000         3,887         -           NELSKI, LINDR         2         88,00 <td></td> <td>-</td> <td>103,200</td> <td>14,000</td> <td></td> <td>1,007</td> <td></td>		-	103,200	14,000		1,007	
N.D. MADDEN REALTY TRUST         67         10,400         -         -         91         -           N.D. MADDEN REALTY TRUST         65         9,500         7.000         -         928         -           NASON, DAWN B         2         137,500         219,300         25,000         2,933         2,994           NASON, DYLAN         3         90,500         103,800         -         1,700         -           NASON, DEAN G         1         443,000         -         -         376         -           NASON, DEAN G         1         136,300         274,300         25,000         6,627         -           NASON, HUGH         1         136,500         225,000         6,250         25,000         2,256         -           NELSE, LIZABETH A         4         93,100         189,700         25,000         3,374         -           NELSON, CHRISTOPHER LEE         1         110,400         28,600         6,000         3,887         -           NELSON, CHRISTOPHER LEE         1         110,400         29,800         6,000         3,846         -           NEUHAUSER, ELINOR         2         88,300         317,000         -         1,311         -		126	101.900	-	-	892	-
N.D. MADDEN REALTY TRUST         65         9,500         -         -         83         -           NALEWAJEK, KIMBERLY         6         99,100         7,000         -         928         -           NASON, DAWNB         2         137,500         219,300         25,000         2,994           NASON, DYLAN         3         90,500         103,800         -         1,700         -           NASON, DEAN G         1         43,000         -         -         376         -           NASON, DEAN G         1         85,700         246,100         -         2,903         -           NASON, DEAN G         1         186,800         274,300         25,000         3,374         -           NELS, ELIZABETH A         4         93,100         189,700         2,5000         2,256         -           NELS, ELIZABETH A         4         93,100         189,700         2,800         3,749         -           NELS, ELIZABETH A         1         120,600         22,500         3,749         -           NELS, ELIZABETH A         4         93,100         40,500         11,713         -           NELS, ELIZABETH A         0         148,600         2				-	-		-
NALEWAJEK, KIMBERLY         6         99,100         7,000         -         928         -           NASON, DAWN B         2         137,500         219,300         25,000         2,903         2,994           NASON, DYLAN         3         30,500         103,800         -         1,700         -           NASON, STEPHEN SIDNEY         5         147,100         27,1800         25,000         3,447         -           NASON, DEAN G         1         45,700         246,100         -         2,903         -           NAZOR, HUGH         1         166,600         615,800         25,000         3,374         -           NELSE, ELIZABETH A         4         93,100         189,700         25,000         3,097         -           NELSON, CHISTOPHER LEE         1         110,400         286,500         25,000         3,097         -           NELSON, CHISTOPHER LEE         1         110,400         286,500         2,000         3,847         -           NELSON, CHISTOPHER LEE         1         110,400         289,500         -         1,713         -           NEUHAUSER, ELINOR         2         88,300         317,000         -         3,749         -				-	-		-
NASON, DAWN B         2         137,500         219,300         25,000         2,903         2,994           NASON, DYLAN         3         90,500         103,800         -         1,700         -           NASON, STEPHEN SIDNEY         5         147,100         271,800         25,000         3,447         -           NASSON, DEAN G         1         45,700         246,100         -         2,903         -           NASON, HUGH         1         166,600         615,800         25,000         6,627         -           NELS, ELIZABETH A         4         93,100         189,700         25,000         3,847         -           NELSON, CHRISTOPHER LEE         1         110,400         268,500         25,000         3,887         -           NESBITT, JANE M         0         148,600         279,800         -         3,749         -           NEWETH, MICHAEL         1         120,600         391,500         -         11,713         -           NEUHAUSER, ELINOR         2         8,700         317,000         3,749         -         -           NEUHAUSER, STEVEN & ANN         10         1,519,000         317,000         3,749         -         - <td></td> <td></td> <td></td> <td>7 000</td> <td>-</td> <td></td> <td>-</td>				7 000	-		-
NASON, DYLAN         3         90,500         103,800         -         1,700         -           NASON, STEPHEN SIDNEY         5         147,100         271,800         25,000         3,447         -           NASSON, DEAN G         1         48,000         -         -         376         -           NASON, DEAN G         1         48,700         246,100         -         2,903         -           NASON, DEAN G         1         166,600         615,800         25,000         3,374         -           NEILS, ELIZABETH A         4         33,100         189,700         25,000         6,627         -           NELESKI, ENID B         73         145,900         -         -         1,277         -           NELSKI, KIND B         73         145,900         -         3,497         -           NELSKI, KIND B         1         10,000         29,600         6,000         3,687         -           NESBITT, JANE M         0         148,600         -         11,713         -         -           NEUHAUSER, ELINOR         2         89,000         31,500         -         16,717         -           NEUHAUSER, STEVEN & ANN         10					25.000		2,994
NASON, STEPHEN SIDNEY         5         147,100         271,800         25,000         3,447         -           NASSON, DEAN G         1         43,000         -         -         376         -           NASSON, DEAN G         1         85,700         246,100         -         2,903         -           NAZOR, HUGH         1         186,800         274,300         25,000         3,374         -           NELSE, ELIZABETH A         4         93,100         189,700         25,000         2,256         -           NELSON, CHRISTOPHER LEE         1         110,400         288,500         25,000         3,097         -           NELSON, CHRISTOPHER LEE         1         1120,600         329,600         6,000         3,847         -           NESHTT, JANE M         0         148,600         279,800         -         3,749         -           NEHAUSER, HUNOR         2         83,300         317,000         -         3,749         -           NEUHAUSER, HANS         2         1,179,500         95,700         -         11,158         -           NEUHAUSER, SELVEN & ANN         10         1,519,000         391,500         -         16,717         - <td></td> <td></td> <td></td> <td></td> <td></td> <td></td> <td>_,000.</td>							_,000.
NASSON, DEAN G         1         43,000         -         -         376         -           NASSON, DEAN G         1         85,700         246,100         -         2,903         -           NAZOR, HUGH         1         136,300         274,300         25,000         3,374         -           NEBLET, FETER P (TRUSTEE)         1         166,600         25,000         2,256         -           NELSS, ELIZABETH A         4         93,100         189,700         25,000         3,097         -           NELSON, CHRISTOPHER LEE         1         110,400         289,600         6,000         3,749         -           NEMETH, MICHAEL         1         120,600         279,800         -         3,749         -           NEWHAWM         0         148,600         279,800         -         3,749         -           NEUHAUSER, HAINS         2         88,300         317,000         -         3,546         -           NEUHAUSER, HAINS         2         1179,500         91,500         -         16,717         -           NEVELLS, CLIFTON E         2         89,000         110,200         25,000         1,516         1,563           NEVELS, CLIFTON E<					25 000		-
NASSON, DEAN G         1         85,700         246,100         -         2,903         -           NAZOR, HUGH         1         136,300         274,300         25,000         3,374         -           NEBLETT, PETER P (TRUSTEE)         1         166,600         615,800         25,000         6,627         -           NELESKI, ENID B         73         145,900         -         -         1,277         -           NELSON, CHRISTOPHER LEE         1         110,400         268,500         25,000         3,097         -           NESBITT, JANE M         0         148,600         279,800         -         3,749         -           NETHERTON, HW III         5         898,100         440,500         -         11,713         -           NEUHAUSER, ELINOR         2         88,300         317,000         -         16,717         -           NEUHAUSER, STEVEN & ANN         10         1,519,000         391,500         -         16,717         -           NEVELLS, CLIFTON E         2         89,100         11,900         -         884         911           NEVELLS, CLIFTON JR         1         69,100         35,1700         -         3,682         - <td></td> <td></td> <td></td> <td></td> <td></td> <td></td> <td>-</td>							-
NAZOR, HUGH         1         136,300         274,300         25,000         3,374         -           NEBLETT, PETER P (TRUSTEE)         1         166,600         615,800         25,000         2,256         -           NELSS, ELIZABETH A         4         93,100         189,700         25,000         2,256         -           NELSON, CHRISTOPHER LEE         1         110,400         286,500         25,000         3,887         -           NESSIN, CHRISTOPHER LEE         1         112,0600         329,600         6,000         3,887         -           NEMETH, MICHAEL         1         120,600         329,600         6,000         3,887         -           NEUHAUSER, FLINOR         2         88,300         317,000         -         3,546         -           NEUHAUSER, HANS         2         1,179,500         95,700         -         11,158         -           NEUHAUSER, STEVEN & ANN         10         1,519,000         391,500         -         16,717         -           NEVELLS, CLIFTON E         2         85,400         73,600         -         1,381         5,543           NEVELLS, CLIFTON E         1         89,100         11,900         -         8,682 </td <td>,</td> <td></td> <td></td> <td>246.100</td> <td>-</td> <td></td> <td>-</td>	,			246.100	-		-
NEBLETT, PETER P (TRUSTEE)         1         166.600         615.800         25.000         6.627         -           NELLS, ELIZABETH A         4         93.100         189.700         25.000         2.256         -           NELSEN, ENID B         73         145.900         -         -         1.277         -           NELSON, CHRISTOPHER LEE         1         110.400         268.500         6.000         3.887         -           NEMETH, MICHAEL         1         120.00         329.600         6.000         3.847         -           NESBITT, JANE M         0         148.600         279.800         -         3.749         -           NEUHAUSER, FLINOR         2         88.300         317.000         -         11.713         -           NEUHAUSER, STEVEN & ANN         10         1.519.000         391.500         -         16.717         -           NEVELLS, CLIFTON E         2         89.100         11.900         -         1884         911           NEVELLS, CLIFTON E         2         89.000         11.000         25.000         1.516         1.563           NEVELLS, CORY TRAVIS         5         98.200         232.900         -         2.897         <							-
NEILS, ELIZABETH A         4         93,100         189,700         25,000         2,256         -           NELESKI, ENID B         73         145,900         -         -         1,277         -           NELESKI, ENID B         73         145,900         -         -         1,277         -           NEMETH, MICHAEL         1         120,600         329,600         6,000         3,887         -           NESBITT, JANE M         0         148,600         279,800         -         11,713         -           NETHERTON, HW III         5         898,100         440,500         -         11,713         -           NEUHAUSER, ELINOR         2         88,300         317,000         -         3,546         -           NEUHAUSER, STEVEN & ANN         10         1,519,000         391,500         -         16,717         -           NEVELLS, CLIFTON E         2         89,400         11,000         -         884         911           NEVELLS, CLIFTON E         2         89,000         110,200         25,000         1,553           NEVELLS, CLIFTON JR         2         88,000         110,200         2,067         -           NEVELLS, DAVID <t< td=""><td></td><td></td><td></td><td></td><td></td><td></td><td>-</td></t<>							-
NELESKI, ENID B         73         145,900         -         -         1,277         -           NELSON, CHRISTOPHER LEE         1         110,400         268,500         25,000         3,097         -           NEMETH, MICHAEL         1         120,600         329,600         6,000         3,887         -           NESBITT, JANE M         0         1448,600         279,800         -         3,749         -           NETHERTON, HW III         5         898,100         440,500         -         11,713         -           NEUHAUSER, ELINOR         2         88,300         317,000         -         3,546         -           NEUHAUSER, STEVEN & ANN         10         1,519,000         391,500         -         16,717         -           NEVELLS, CLIFTON E         2         89,100         11,900         -         3682         -           NEVELLS, CLIFTON E         2         88,000         110,200         25,000         1,516         1,563           NEVELLS, CLIFTON JR         1         87,500         145,600         2,607         -           NEVELLS, DAVID         5         97,000         47,300         2,607         -           NEVELLS, DAVID							-
NELSON, CHRISTOPHER LEE         1         110,400         268,500         25,000         3,097         -           NEMETH, MICHAEL         1         120,600         329,600         6,000         3,887         -           NESBITT, JANE M         0         144,600         279,800         -         3,749         -           NETHERTON, HW III         5         898,100         440,500         -         11,713         -           NEUHAUSER, ELINOR         2         88,300         317,000         -         3,546         -           NEUHAUSER, STEVEN & ANN         10         1,179,500         391,500         -         16,717         -           NEVELLS, CLIFTON E         2         89,100         11,900         -         884         911           NEVELLS, CLIFTON E JR         1         69,100         351,700         -         3,682         -           NEVELLS, DALE F SR         1         87,500         146,600         25,000         1,821         -           NEVELLS, DAVID         5         97,000         47,300         25,000         1,821         -           NEVELLS, DAVID         1         85,000         151,200         -         2,067         - </td <td></td> <td></td> <td></td> <td></td> <td></td> <td></td> <td>-</td>							-
NEMETH, MICHAEL         1         120,600         329,600         6,000         3,887         -           NESBITT, JANE M         0         148,600         279,800         -         3,749         -           NETHERTON, HW III         5         888,100         440,500         -         11,713         -           NEUHAUSER, ELINOR         2         88,300         317,000         -         3,546         -           NEUHAUSER, STEVEN & ANN         10         1,519,000         391,500         -         16,717         -           NEVELLS, CLIFTON E         2         89,100         11,900         -         884         911           NEVELLS, CLIFTON E JR         1         69,100         351,700         -         3,682         -           NEVELLS, CLIFTON JR         2         88,000         110,900         25,000         1,516         1,563           NEVELLS, CLIFTON JR         2         88,000         110,200         25,000         1,821         -           NEVELLS, DAVID         5         97,000         47,300         25,000         1,844         -           NEVELLS, DAVID         1         85,000         151,200         -         2,067         - </td <td>,</td> <td></td> <td></td> <td>268,500</td> <td>25,000</td> <td></td> <td>-</td>	,			268,500	25,000		-
NESBITT, JANE M         0         148,600         279,800         -         3,749         -           NETHERTON, HW III         5         898,100         440,500         -         11,713         -           NEUHAUSER, ELINOR         2         88,300         317,000         -         3,546         -           NEUHAUSER, HANS         2         1,179,500         95,700         -         11,158         -           NEVELLS, ANGELA         2         85,400         73,600         -         1,391         5,543           NEVELLS, CLIFTON E         2         89,100         119,00         -         884         911           NEVELLS, CLIFTON B JR         1         69,100         351,700         -         3,682         -           NEVELLS, CLIFTON JR         2         88,000         110,200         25,000         1,516         1,563           NEVELLS, CORY TRAVIS         5         98,200         223,900         -         2,897         -           NEVELLS, DAUID         5         97,000         47,300         25,000         1,044         -           NEVELLS, DAVID         1         85,000         151,200         -         2,067         -		1					-
NETHERTON, HW III         5         898,100         440,500         -         11,713         -           NEUHAUSER, ELINOR         2         88,300         317,000         -         3,546         -           NEUHAUSER, ELINOR         2         11,79,500         95,700         -         11,158         -           NEUHAUSER, STEVEN & ANN         10         1,519,000         391,500         -         16,717         -           NEVELLS, ANGELA         2         85,400         73,600         -         1,391         5,543           NEVELLS, CLIFTON E JR         2         89,100         110,200         25,000         1,516         1,563           NEVELLS, CLIFTON JR         2         88,000         110,200         25,000         1,516         1,563           NEVELLS, CLIFTON JR         2         88,000         110,200         25,000         1,821         -           NEVELLS, DAVID         5         97,000         47,300         25,000         1,821         -           NEVELLS, DAVID         1         85,000         151,200         -         2,067         -           NEVELLS, REGINALD         -         -         400         -         4         227 </td <td></td> <td>0</td> <td></td> <td></td> <td></td> <td></td> <td>-</td>		0					-
NEUHAUSER, ELINOR         2         88,300         317,000         -         3,546         -           NEUHAUSER, HANS         2         1,179,500         95,700         -         11,158         -           NEUHAUSER, STEVEN & ANN         10         1,519,000         391,500         -         16,717         -           NEVELLS, ANGELA         2         85,400         73,600         -         1,391         5,543           NEVELLS, CLIFTON E         2         89,100         11,900         -         884         911           NEVELLS, CLIFTON E         2         89,000         110,200         25,000         1,516         1,563           NEVELLS, CLIFTON JR         2         88,000         110,200         25,000         1,821         -           NEVELLS, CORY TRAVIS         5         98,000         25,000         1,821         -           NEVELLS, DAVID         5         97,000         47,300         25,000         1,821         -           NEVELLS, DAVID         1         85,000         151,200         -         2,067         -           NEVELLS, FRED ELI         1         88,500         71,500         -         963         2           NE					-		-
NEUHAUSER, HANS         2         1,179,500         95,700         -         11,158         -           NEUHAUSER, STEVEN & ANN         10         1,519,000         391,500         -         16,717         -           NEVELLS, ANGELA         2         85,400         73,600         -         1,391         5,543           NEVELLS, CLIFTON E         2         89,100         11,900         -         884         911           NEVELLS, CLIFTON E JR         1         69,100         351,700         -         3,682         -           NEVELLS, CLIFTON JR         2         88,000         110,200         25,000         1,516         1,563           NEVELLS, CORY TRAVIS         5         98,200         232,900         -         2,897         -           NEVELLS, DAUE F SR         1         87,500         145,600         25,000         1,821         -           NEVELLS, DAVID         5         97,000         47,300         25,000         1,044         -           NEVELLS, DAVID         1         85,000         151,200         -         2,067         -           NEVELLS, FRED ELI         -         -         12,500         -         109         -					-		-
NEUHAUSER, STEVEN & ANN         10         1,519,000         391,500         -         16,717         -           NEVELLS, ANGELA         2         85,400         73,600         -         1,391         5,543           NEVELLS, CLIFTON E         2         89,100         11,900         -         884         911           NEVELLS, CLIFTON E JR         1         69,100         351,700         -         3,682         -           NEVELLS, CLIFTON JR         2         88,000         110,200         25,000         1,516         1,563           NEVELLS, CORY TRAVIS         5         98,200         232,900         -         2,897         -           NEVELLS, DAUE F SR         1         87,500         145,600         25,000         1,821         -           NEVELLS, DAVID         5         97,000         47,300         25,000         1,841         -           NEVELLS, DAVID         1         85,000         151,200         -         2,067         -           NEVELLS, FRED ELI         1         38,500         71,500         -         109         -           NEVILS, FREGINALD         -         12,500         6         101,122         -         -		2			-		-
NEVELLS, ANGELA         2         85,400         73,600         -         1,391         5,543           NEVELLS, CLIFTON E         2         89,100         11,900         -         884         911           NEVELLS, CLIFTON E JR         1         69,100         351,700         -         3,682         -           NEVELLS, CLIFTON JR         2         88,000         110,200         25,000         1,516         1,563           NEVELLS, CORY TRAVIS         5         98,200         232,900         -         2,897         -           NEVELLS, DALE F SR         1         87,500         145,600         25,000         1,821         -           NEVELLS, DAVID         5         97,000         47,300         25,000         1,044         -           NEVELLS, DAVID         1         85,000         151,200         -         2,067         -           NEVELLS, FRED ELI         1         38,500         71,500         -         963         2           NEVELLS, FREGINALD         -         -         12,500         -         109         -           NEVIN, ANNE C         13         2,056,300         1,843,400         -         34,122         -		10		391,500	-	16,717	-
NEVELLS, CLIFTON E         2         89,100         11,900         -         884         911           NEVELLS, CLIFTON E JR         1         69,100         351,700         -         3,682         -           NEVELLS, CLIFTON JR         2         88,000         110,200         25,000         1,516         1,563           NEVELLS, CORY TRAVIS         5         98,200         232,900         -         2,897         -           NEVELLS, DALE F SR         1         87,500         145,600         25,000         1,821         -           NEVELLS, DAVID         5         97,000         47,300         25,000         1,044         -           NEVELLS, DAVID         1         85,000         151,200         -         2,067         -           NEVELLS, DAVID         1         85,000         71,500         -         963         2           NEVELLS, REGINALD         -         -         12,500         -         109         -           NEVILLS, REGINALD         -         -         12,500         -         11,122         -           NEVIN, ANNE C, NEVIN,ELIZABETH J.         13         2,056,300         1,843,400         -         34,122         -      <		2			-		5,543
NEVELLS, CLIFTON JR         2         88,000         110,200         25,000         1,516         1,563           NEVELLS, CORY TRAVIS         5         98,200         232,900         -         2,897         -           NEVELLS, DALE F SR         1         87,500         145,600         25,000         1,821         -           NEVELLS, DAVID         5         97,000         47,300         25,000         1,044         -           NEVELLS, DAVID         1         85,000         151,200         -         2,067         -           NEVELLS, FRED ELI         1         38,500         71,500         -         963         2           NEVELLS, REGINALD         -         -         400         -         4         227           NEVELLS, REGINALD         -         -         109         -         109         -           NEVIN, ANNE C., NEVIN, ELIZABETH J.         13         2,056,300         1,843,400         -         34,122         -           NEVIN, ANNE C., NEVIN, ELIZABETH J.         13         2,056,300         1,843,400         -         34,122         -           NEVIN, ANNE C., NEVIN, ELIZABETH J.         12         1,236,300         440,900         25,000         7	NEVELLS, CLIFTON E	2	89,100	11,900	-		
NEVELLS, CORY TRAVIS         5         98,200         232,900         -         2,897         -           NEVELLS, DALE F SR         1         87,500         145,600         25,000         1,821         -           NEVELLS, DAVID         5         97,000         47,300         25,000         1,044         -           NEVELLS, DAVID         1         85,000         151,200         -         2,067         -           NEVELLS, FRED ELI         1         38,500         71,500         -         963         2           NEVELLS, JENNIFER L         -         -         400         -         4         227           NEVELLS, REGINALD         -         -         12,500         -         11,122         -           NEVIN, ANNE C, NEVIN, ELIZABETH J.         13         2,056,300         1,843,400         -         34,122         -           NEVIN, CATHERINE         13         2,056,300         1,843,400         -         11,132         -           NEVIN, JENNIFER MITCHELL         12         1,236,300         440,900         25,000         7,513         -           NEWKIN, K, ARTHUR D         15         164,400         719,200         25,000         7,513         - </td <td>NEVELLS, CLIFTON E JR</td> <td>1</td> <td>69,100</td> <td>351,700</td> <td>-</td> <td>3,682</td> <td>-</td>	NEVELLS, CLIFTON E JR	1	69,100	351,700	-	3,682	-
NEVELLS, CORY TRAVIS         5         98,200         232,900         -         2,897         -           NEVELLS, DALE F SR         1         87,500         145,600         25,000         1,821         -           NEVELLS, DAVID         5         97,000         47,300         25,000         1,044         -           NEVELLS, DAVID         1         85,000         151,200         -         2,067         -           NEVELLS, DAVID         1         38,500         71,500         -         963         2           NEVELLS, FRED ELI         1         38,500         71,500         -         4         227           NEVELLS, REGINALD         -         -         400         -         4         227           NEVIN, ANNE C., NEVIN, ELIZABETH J.         13         2,056,300         1,843,400         -         34,122         -           NEVIN, ANNE C., NEVIN, ELIZABETH J.         13         2,056,300         1,843,400         -         34,122         -           NEVIN, ANNE C., NEVIN, ELIZABETH J.         13         2,056,300         1,843,400         -         34,122         -           NEVIN, NEVE, NATHERINE         1         1,236,300         440,900         25,000	NEVELLS, CLIFTON JR	2	88,000	110,200	25,000	1,516	1,563
NEVELLS, DAVID         5         97,000         47,300         25,000         1,044         -           NEVELLS, DAVID         1         85,000         151,200         -         2,067         -           NEVELLS, FRED ELI         1         38,500         71,500         -         963         2           NEVELLS, FRED ELI         -         -         400         -         4         227           NEVELLS, REGINALD         -         -         109         -         109         -           NEVIN, ANNE C         1         619,600         651,500         -         11,122         -           NEVIN, ANNE C., NEVIN, ELIZABETH J.         13         2,056,300         1,843,400         -         34,122         -           NEVIN, CATHERINE         4         94,300         42,000         -         1,193         -           NEWIN, JENNIFER MITCHELL         12         1,286,300         440,900         25,000         7,513         -           NEWKIRK, ARTHUR D         15         164,400         719,200         25,000         7,513         -           NEWTON, VICTORIA         1         341,500         176,500         -         4,337         -	NEVELLS, CORY TRAVIS	5			-		-
NEVELLS, DAVID         1         85,000         151,200         -         2,067         -           NEVELLS, FRED ELI         1         38,500         71,500         -         963         2           NEVELLS, FRED ELI         -         -         400         -         4         227           NEVELLS, JENNIFER L         -         -         400         -         4         227           NEVELLS, REGINALD         -         -         12,500         -         109         -           NEVIN, ANNE C         1         619,600         651,500         -         11,122         -           NEVIN, ANNE C., NEVIN, ELIZABETH J.         13         2,056,300         1,843,400         -         34,122         -           NEVIN, CATHERINE         4         94,300         42,000         -         1,193         -           NEWIN, JENNIFER MITCHELL         12         1,236,300         440,900         25,000         7,513         -           NEWKIRK, ARTHUR D         15         164,400         719,200         25,000         7,513         -           NEWTON, VICTORIA         1         341,500         176,500         -         4,337         -	NEVELLS, DALE F SR	1	87,500	145,600	25,000	1,821	-
NEVELLS, DAVID         1         85,000         151,200         -         2,067         -           NEVELLS, FRED ELI         1         38,500         71,500         -         963         2           NEVELLS, FRED ELI         -         -         400         -         4         227           NEVELLS, JENNIFER L         -         -         400         -         4         227           NEVELLS, REGINALD         -         -         12,500         -         109         -           NEVIN, ANNE C         1         619,600         651,500         -         11,122         -           NEVIN, ANNE C., NEVIN, ELIZABETH J.         13         2,056,300         1,843,400         -         34,122         -           NEVIN, CATHERINE         4         94,300         42,000         -         1,193         -           NEVIN, JENNIFER MITCHELL         12         1,236,300         440,900         25,000         7,513         -           NEWKIRK, ARTHUR D         15         164,400         719,200         25,000         7,513         -           NEWTON, VICTORIA         11         341,500         176,500         -         4,337         - <td< td=""><td>NEVELLS, DAVID</td><td>5</td><td>97,000</td><td>47,300</td><td>25,000</td><td>1,044</td><td>-</td></td<>	NEVELLS, DAVID	5	97,000	47,300	25,000	1,044	-
NEVELLS, JENNIFER L         -         -         400         -         4         227           NEVELLS, REGINALD         -         -         12,500         -         109         -           NEVIN, ANNE C         1         619,600         651,500         -         11,122         -           NEVIN, ANNE C         .         13         2,056,300         1,843,400         -         34,122         -           NEVIN, CATHERINE         4         94,300         42,000         -         1,193         -           NEVIN, JENNIFER MITCHELL         12         1,286,300         440,900         25,000         14,457         Overpaid           NEWKIRK, ARTHUR D         15         164,400         719,200         25,000         7,513         -           NEWTON, VICTORIA         115         217,600         278,100         -         4,337         -           NEWTON, VICTORIA         1         341,500         176,500         -         4,533         -           NEWTON, VICTORIA         1         772,700         1,247,100         -         17,673         -           NEWTS PATH FAMILY REAL ESTATE         3         345,000         158,900         -         4,409 <t< td=""><td>NEVELLS, DAVID</td><td>1</td><td>85,000</td><td></td><td>-</td><td>2,067</td><td>-</td></t<>	NEVELLS, DAVID	1	85,000		-	2,067	-
NEVELLS, REGINALD         -         -         12,500         -         109         -           NEVIN, ANNE C         1         619,600         651,500         -         11,122         -           NEVIN, ANNE C., NEVIN, ELIZABETH J.         13         2,056,300         1,843,400         -         34,122         -           NEVIN, CATHERINE         4         94,300         42,000         -         1,193         -           NEVIN, JENNIFER MITCHELL         12         1,236,300         440,900         25,000         1,4457         Overpaid           NEWKIRK, ARTHUR D         15         164,400         719,200         25,000         7,513         -           NEWMAN, MARC A         115         217,600         278,100         -         4,337         -           NEWTON, VICTORIA         1         341,500         176,500         -         4,533         -           NEWTON, VICTORIA         1         772,700         1,247,100         -         17,673         -           NEWTS PATH FAMILY REAL ESTATE         3         345,000         158,900         -         4,409         -	NEVELLS, FRED ELI	1	38,500	71,500	-		2
NEVIN, ANNE C         1         619,600         651,500         -         11,122         -           NEVIN, ANNE C., NEVIN, ELIZABETH J.         13         2,056,300         1,843,400         -         34,122         -           NEVIN, CATHERINE         4         94,300         42,000         -         1,193         -           NEVIN, JENNIFER MITCHELL         12         1,236,300         440,900         25,000         14,457         Overpaid           NEWKIRK, ARTHUR D         15         164,400         719,200         25,000         7,513         -           NEWMAN, MARC A         115         217,600         278,100         -         4,337         -           NEWTON, VICTORIA         1         341,500         176,500         -         4,533         -           NEWTON, VICTORIA         1         772,700         1,247,100         -         17,673         -           NEWTS PATH FAMILY REAL ESTATE         3         345,000         158,900         -         4,409         -	NEVELLS, JENNIFER L	-	-	400	-	4	227
NEVIN, ANNE C., NEVIN, ELIZABETH J.         13         2,056,300         1,843,400         -         34,122         -           NEVIN, CATHERINE         4         94,300         42,000         -         1,193         -           NEVIN, JENNIFER MITCHELL         12         1,236,300         440,900         25,000         14,457         Overpaid           NEWKIRK, ARTHUR D         15         164,400         719,200         25,000         7,513         -           NEWMAN, MARC A         115         217,600         278,100         -         4,337         -           NEWTON, VICTORIA         1         341,500         176,500         -         4,533         -           NEWTON, VICTORIA         1         772,700         1,247,100         -         17,673         -           NEWTS PATH FAMILY REAL ESTATE         3         345,000         158,900         -         4,409         -	NEVELLS, REGINALD	-	-	12,500	-	109	-
NEVIN, ANNE C., NEVIN, ELIZABETH J.         13         2,056,300         1,843,400         -         34,122         -           NEVIN, CATHERINE         4         94,300         42,000         -         1,193         -           NEVIN, JENNIFER MITCHELL         12         1,236,300         440,900         25,000         14,457         Overpaid           NEWKIRK, ARTHUR D         15         164,400         719,200         25,000         7,513         -           NEWMAN, MARC A         115         217,600         278,100         -         4,337         -           NEWTON, VICTORIA         1         341,500         176,500         -         4,533         -           NEWTON, VICTORIA         1         772,700         1,247,100         -         17,673         -           NEWTS PATH FAMILY REAL ESTATE         3         345,000         158,900         -         4,409         -	NEVIN, ANNE C	1	619,600	651,500	-	11,122	-
NEVIN, JENNIFER MITCHELL         12         1,236,300         440,900         25,000         14,457         Overpaid           NEWKIRK, ARTHUR D         15         164,400         719,200         25,000         7,513         -           NEWMAN, MARC A         115         217,600         278,100         -         4,337         -           NEWTON, VICTORIA         1         341,500         176,500         -         4,533         -           NEWTON, VICTORIA         1         772,700         1,247,100         -         17,673         -           NEWTS PATH FAMILY REAL ESTATE         3         345,000         158,900         -         4,409         -	NEVIN, ANNE C., NEVIN, ELIZABETH J.	13	2,056,300	1,843,400	-		-
NEVIN, JENNIFER MITCHELL         12         1,236,300         440,900         25,000         14,457         Overpaid           NEWKIRK, ARTHUR D         15         164,400         719,200         25,000         7,513         -           NEWMAN, MARC A         115         217,600         278,100         -         4,337         -           NEWTON, VICTORIA         1         341,500         176,500         -         4,533         -           NEWTON, VICTORIA         1         772,700         1,247,100         -         17,673         -           NEWTS PATH FAMILY REAL ESTATE         3         345,000         158,900         -         4,409         -					-		-
NEWKIRK, ARTHUR D         15         164,400         719,200         25,000         7,513         -           NEWMAN, MARC A         115         217,600         278,100         -         4,337         -           NEWTON, VICTORIA         1         341,500         176,500         -         4,533         -           NEWTON, VICTORIA         1         772,700         1,247,100         -         17,673         -           NEWTS PATH FAMILY REAL ESTATE         3         345,000         158,900         -         4,409         -	NEVIN, JENNIFER MITCHELL	12			25,000		Overpaid
NEWMAN, MARC A         115         217,600         278,100         -         4,337         -           NEWTON, VICTORIA         1         341,500         176,500         -         4,533         -           NEWTON, VICTORIA         1         772,700         1,247,100         -         17,673         -           NEWTS PATH FAMILY REAL ESTATE         3         345,000         158,900         -         4,409         -							-
NEWTON, VICTORIA         1         341,500         176,500         -         4,533         -           NEWTON, VICTORIA         1         772,700         1,247,100         -         17,673         -           NEWTS PATH FAMILY REAL ESTATE         3         345,000         158,900         -         4,409         -							-
NEWTON, VICTORIA         1         772,700         1,247,100         -         17,673         -           NEWTS PATH FAMILY REAL ESTATE         3         345,000         158,900         -         4,409         -	NEWTON, VICTORIA	1			-		-
NEWTS PATH FAMILY REAL ESTATE 3 345,000 158,900 - 4,409 -		1					-
					-		-
	TRUST						

OWNER	ACRES	LAND VALUE	BUILDING	EXEMPT	ORIGINAL	CURRENT DUE
NICHOLAS, EDWARD P	2	927,500	910,900	-	16,086	-
NICHOLAS, EDWARD P	-	-	18,000	18,000	-	-
NICHOLAS, EDWARD P	3	135,400	187,000	-	2,821	-
NICHOLAS, GERRIT J	3	263,200	-	-	2,303	-
NICHOLAS, GERRIT TRUSTEE	2	862,800	630,300	-	13,065	Overpaid
NICHOLS, ANDREW	9	100,300	303,600	25,000	3,315	-
NICHOLS, TESSA ANN	1	88,200	107,100	25,000	1,490	2,675
NICHOLS, THOMAS B, CHARLES T	100	24,600	-	-	215	-
NICHOLSON, ELIZABETH	-	-	201,800	-	1,766	-
NIEHOFF, CHRISTOPHER W	40	215,900	553,800	25,000	6,516	-
NIEHOFF-GURWIN, ELSA W	19	374,200	477,800	-	7,455	-
NIGHTINGALE, RACHEL	2	87,100	610,200	-	6,101	-
NORRIS, ANDREW	4	157,200	-	-	1,376	-
NORRIS, ANDREW A	21	80,000	-	-	700	-
NORRIS, ANDREW A	2	36,100	-	-	316	-
NORRIS, ANDREW A	27	183,200	211,700	-	3,455	-
NORRIS, ANDREW AJ	16	464,100	1,544,700	-	17,577	-
NORTH OF THE APPLE, LLC	0	134,400	333,500	-	4,094	-
NORTH STAR PACKET, LLC	2	122,100	230,300	-	3,084	-
NORTHERN LIGHT HEALTH	2	589,400	315,600	905,000	-	-
NORTHERN NEW ENGLAND	0	74,500	140,600	-	1,882	-
TELEPHONE						
NORUMBEGA ENTERPRISES, LLC	0	61,000	46,400	-	940	-
NORWOOD, ADAM	115	165,000	-	-	1,444	-
NORWOOD, ADAM J	1	396,000	359,800	25,000	6,395	-
NORWOOD, ADAM J II	4	39,500	-	-	346	356
NUNN, ANDREA	4	138,100	299,800	25,000	3,613	-
NUNN, ANDREA	-	-	264,900	-	2,318	-
NUTT, AARON S	1	170,100	390,300	-	4,904	125
NYGAARD, DEBRA	1	286,500	144,600	-	3,772	-
NYSTROM, ERIC L	5	79,100	280,600	-	3,147	-
OBRIEN, PETER	1	182,000	381,300	31,000	4,658	-
O'CONNOR, BURR H.	152	24,800	-	-	217	-
O'CONNOR, BURR H.	44	6,100	-	-	53	-
OCONNOR, JANE	1	320,500	319,000	-	5,596	-
OCONNOR, ROBIN C	0	18,600	-	-	163	-
OCONNOR, ROBIN C	55	320,000	417,300	-	6,451	-
ODELL, TERENCE K	1	85,000	181,100	25,000	2,110	-
O'HARA, JOHN F	12	143,500	375,500	25,000	4,323	-
OLIVETT, JEANNE G	3	21,500	23,500	25,000	175	-
OLUND, FRANK III	4	47,200	277,800	-	2,844	-
OLUND, RAYMOND D	7	151,800	266,300	-	3,658	-
	1	73,100	78,100	-	1,323	-
ORZECH, CHARLES D	1	116,200	158,500	-	2,404	-
OSBORN, HARRY M	3	90,600	70,100	25,000	1,187	-
OSBORNE, ELIZABETH	1	210,400	432,400	-	5,625	5,799
OWEN, FRANCIS D TRUST AGREEMENT	-	-	71,500	-	626	-
OWEN, FRANCIS D TRUST AGREEMENT OWEN, FRANCIS D. TRUST	1 6	137,300	93,000 617,000	-	2,015	-
AGREEMENT (1/2INT)	0	174,000	017,000	-	6,921	-
	44	66 000			579	505
	44 27	66,000 70,500	-		578 617	595 542
OWNER UNKNOWN PACKARD, CHRISTOPHER	21	70,500 452,300	- 484,400	- 25,000	617 7,977	542
PACKARD, CHRISTOPHER A	25	452,300 65,600	484,400 276,400	- 25,000	2,993	-
PAGE, CHRISTOPHER	1	168,700	467,100	25,000	2,993 5,345	-
PAGE, CLIFTON	16	900		-0,000	5,545	- 8
PAGE, CLIFTON PAGE, CLIFTON	3	436,500	- 907,600	- 25,000	ہ 11,542	6,858
THE, OLI TON	5	-100,000	307,000	20,000	11,042	0,000

OWNER	ACRES	LAND VALUE	BUILDING	EXEMPT	ORIGINAL	CURRENT DUE
PAGE, DIANA	1	120,700	394,700	25,000	4,291	-
PAINE, DONALD C	19	102,500	314,800	25,000	3,433	-
PAINE, DONALD C	7	49,800	-	-	436	-
PALADINO, JOHN	1	34,800	58,500	-	816	-
PALADINO, JOHN	100	86,300	-	-	755	-
PALERMO, GEORGE	6	659,500	294,600	-	8,348	-
PALERMO, GEORGE L	1	183,300	769,500	25,000	8,118	-
PALMER, GAYLE	0	57,200	45,100	-	895	Overpaid
PALMER, GAYLE E	5	318,500	800	-	2,794	-
PANEPINTO, JENNIFER C	4	179,000	-	-	1,566	-
PAPPAS, CHRISTOPHER D. Trustee	1	520,300	-	-	4,553	-
PAPPAS, SUSAN G. Trustee	2	774,300	1,663,000	-	21,326	-
PARKER POINT GOLF CLUB	0	335,400	24,100	-	3,146	-
PARKER POINT GOLF CLUB	9	2,656,200	-	-	23,242	-
PARKER POINT GOLF CLUB	79	1,047,300	728,800	-	15,541	-
PARKER POINT HOLDINGS, LLC	3	721,000	700,800	-	12,441	-
PARKER POINT ROAD, LLC	8	1,863,000	1,185,400	-	26,674	-
PARKER RIDGE COTTAGE	-	-	6,130,000	575,000	48,606	-
ASSOCIATION						
PARKER, BENJAMIN	14	15,800	10,000	-	226	-
PARROTT, DANIEL	1	21,400	15,900	-	326	-
PARROTT, DANIEL S	3	181,500	423,200	25,000	5,072	-
PARTRIDGE HOLDINGS INC	0	190,100	479,200	-	5,856	-
PASTERNACK, DANIEL J	1	96,400	229,600	25,000	2,634	-
PATA & CO, LLC	2	72,100	220,900	-	2,564	-
PATRICIA J CURTIS REVOCBALE TRUST	1	251,900	139,300	-	3,423	-
PATTEN, DIANA JANE	1	57,800	136,500	25,000	1,481	-
PATTEN, KIMBERLY S	3	135,200	262,300	25,000	3,259	-
PATTEN, MARVIN C	1	31,300	13,500	-	392	-
PATTERSON, SUSIE	58	61,100	-	-	535	535
PAULA DEITZ MORGAN REVOCABLE	11	89,800	-	-	786	-
TRUST						
PAULA DEITZ MORGAN REVOCABLE	13	92,900	-	-	813	-
TRUST						
PAULA DEITZ MORGAN REVOCABLE	61	145,000	-	-	1,269	-
TRUST						
PAULAS, JAMES	1	110,800	286,200	25,000	3,255	-
PAYNE, MARIBETH A	1	102,700	312,700	-	3,635	-
PEABODY, DAVID & VIRGINIA Trustees	1	595,000	70,600	-	5,824	-
PEABODY, DAVID & VIRGINIA Trustees	15	318,000	266,100	-	5,111	-
PEASLEE, STEVEN	1	78,600	187,800	31,000	2,060	-
PEBWORTH, SARAH	0	117,800	212,900	-	2,894	-
PELLETIER, CAROL	1	72,600	185,400	25,000	2,039	Overpaid
PEMBERTON, GRETCHEN A	2	111,000	158,500	-	2,358	-
PEMBERTON, PHYLLIS L IRREVOCABLE	22	80,800	-	-	707	-
TRUST		400.000	000 700	01 000	0.050	
PEMBERTON, PHYLLIS L IRREVOCABLE	8	128,300	228,700	31,000	2,853	-
	07	000 000			0.000	
PEMBERTON, PHYLLIS L IRREVOCABLE	27	232,000	-	-	2,030	-
		60.000	17 100		745	
PENINSULA CONSERVATION	1	68,000	17,100	-	745	-
	~	0.000			00	
PENINSULA FARMS, LLC	9	3,000	-	-	26	-
PENINSULA FARMS, LLC	25	6,600	-	-	58	-
	1	85,600	231,500	317,100	-	-
PEPER, TIMOTHY W	2	174,000	292,400	25,000	3,862	-
PEPPER, CINDY E	3	180,200	348,500	25,000	4,407	-

OWNER	ACRES	LAND VALUE	BUILDING	EXEMPT	ORIGINAL	CURRENT DUE
PERIWINKLE GROUP, LLC	3	1,274,400	3,800	-	11,184	-
PERKINS, ANNE	2	87,300	364,200	25,000	3,732	-
PERKINS, DONNIE L	7	58,600	-	-	513	-
PERKINS, DONNIE L	2	86,500	192,400	25,000	2,222	-
PERKINS, DONNIE L	37	18,800	64,800	-	732	-
PERKINS, JOSEPH	2	111,500	314,700	25,000	3,511	-
PERKINS, JOSEPH	2	36,700	-	-	321	-
PERKINS, JOSEPH T	2	37,700	-	-	330	-
Perkins, Lawris	10	106,000	206,400	-	2,734	-
PERKINS, LAWRIS A	26	87,500	-	-	766	-
PERKINS, THOMAS	20	72,700	-	-	636	656
PERKINS, TIMOTHY	4	4,500	-	-	39	114
PERKINSON, PAUL B	2	245,400	303,400	-	4,802	-
PERT, CORRINNE C	34	99,500	-	-	871	-
PERT, DANIEL	2	87,100	147,200	25,000	1,831	-
PERT, DANIEL D	25	28,100	-	-	246	-
PERT, DANIEL, CORINNE & MERLE	150	41,800	•	-	366	-
PERT, MERLE A JR	6	100,000	208,100	25,000	2,477	-
PERT, MERLE JR	15	16,900	-	-	148	-
PETRY, HEYWOOD MEGSON	4	186,000	471,200	25,000	5,532	-
PETTENGILL, RODNEY	2	33,400	-	-	292	-
PETTENGILL, RODNEY	3	4,800	-	-	42	-
PETTIGREW, NEAL	2	138,100	361,900	25,000	4,156	-
PETTIGREW, NEAL	2	71,000	-	-	621	Overpaid
PFISTER, SHERRY A	5	762,200	517,100	25,000	10,975	-
		-	7,200	7,200	-	-
	5	190,800	437,900	25,000	5,282	5,447
PIAZZA, LAWRENCE & ANNE,	5	1,419,000	1,609,700	25,000	26,282	-
(TRUSTEES) PICKARD, ALISHA	1	96 200	245 900		2 006	-
	3	86,300	245,800	25 000	2,906	-
PIERCE, WILLIAM E PILLSBURY, GEORGE (HEIRS)	15	353,300 16,900	536,500	25,000	7,567 148	- 151
PINEAU, RONALD	6		222,000	25,000	3,073	-
PIPER, KEVIN	5	154,200 43,000	4,000	25,000	193	-
PLATNER, BRONSON	1	45,000	159,200	- 25,000	2,145	-
PLESSNER, NAOMI CLARK	1	100,400	105,700		1,803	4
PLOUFFE, NANCY M	0	85,000	36,900	25,000	848	-
POCOCK, JOHN STEVEN	5	53,300	-	-	466	-
POIRIER, PATRICIA	1	89,200	220,600	25,000	2,492	-
POLAND, KEVIN & VIRGINIA A.	3	663,900	524,600	31,000	10,128	-
(TRUSTEES)	-	,		- ,	,	
POLITE, MARK B. (TRUSTEE)	8	89,500	3,600	-	815	-
POLITTE, MARK D	1	786,300	819,500	-	14,051	-
POLLARD, JUSTICE B	10	27,800	-	-	243	251
POLLARD, VICKI	9	371,300	366,800	25,000	6,240	-
POND HOUSE TRAIL DEVELOP ASSOC	3	5,000	-	-	44	-
POND HOUSE TRAIL DEVELOPMENT	3	5,100	-	-	45	-
ASSOC.						
POOLE, ROSEMARY	3	89,500	94,000	25,000	1,387	-
PORTLYN HOLDINGS, LLC	11	624,900	673,900	-	11,365	-
PORTO, KRISTINA CAITLYN	1	40,600	500	-	360	-
PORTO, KRISTINA CAITLYN	3	102,400	525,900	25,000	5,279	-
POUZOL, KAREN S	1	629,400	626,000	-	10,985	-
POUZOL, PHILIP R	2	45,500	40,400	-	752	-
POWELL, JOHN & WENDY, TRUSTEES	19	790,300	127,700	-	8,033	-
POWERS, EBEN D	2	87,700	54,400	-	1,243	-
PREMIUM CHOICE BROADBAND	-	-	8,600	-	75	-

OWNER	ACRES	LAND VALUE	BUILDING	EXEMPT	ORIGINAL	CURRENT DUE
PRICE, PERRY ALLEN	19	154,800	504,000	-	5,765	-
PRINKEY, DALE	1	170,000	107,000	-	2,424	-
PRIOR, CORNELIUS B JR	4	1,056,500	890,100	-	17,033	36,007
PRIOR-CROFOOT, JANICE W	2	368,500	222,400	31,000	4,899	-
PROUTY, FLORENCE B	116	269,700	710,400	25,000	8,357	-
PUGLIESE, TIMOTHY	1	56,900	9,400	-	580	1,255
PULGRANO, MATTHEW D	2	17,300	9,500	-	235	-
PURVIS, MARK I	1	69,300	285,800	25,000	2,888	-
PURVIS, NIGEL H	0	109,600	24,900	-	1,177	1,213
PURVIS, NIGEL H	12	461,000	1,469,800	-	16,895	-
Pusey, Heather D	5	82,900	69,900	25,000	1,118	-
QUARRY HOUSE, LLC	27	183,100	249,200	-	3,783	-
QUINBY, KIPP M	1	133,900	86,100	25,000	1,706	-
QUIRON, CHERYLEE A	2	69,700	172,000	25,000	1,896	-
R. WYATT SANDERS TRUST	2	87,700	305,700	-	3,442	-
R.M. HILLYER LIVING TRUST	6	1,368,400	78,400	-	12,660	13,053
RACKLIFFE, DAVID	10	140,400	262,700	25,000	3,308	-
RACKLIFFE, SUSAN (TIC)	4	129,900	237,100	25,000	2,993	-
RADCLIFF, ALYSSA	12	247,000	337,700	-	5,116	-
RAGOT, JEAN-NOEL	3	131,700	320,700	-	3,959	-
RAITEN, CHARLES WILLIAM	1	85,000	325,100	25,000	3,370	-
RAITEN, DOLLYANNE	8	103,000	252,300	-	3,109	-
RAITEN, DOLLYANNE	2	88,800	41,100	-	1,137	-
RAMEE, SUSAN	4	93,100	177,300	-	2,366	1
RAMOS, RYAN	2	87,800	184,300	-	2,381	-
RAMSDELL, ALLEN W	10	157,000	108,000	-	2,319	-
RAMSDELL, ALLEN W	11	158,500	261,000	25,000	3,452	-
RAND, WILLIAM B	4	94,000	444,200	-	4,709	Overpaid
RANDALL, RACHEL LYN	2	89,400	34,500	25,000	865	· -
RANDALL, STEPHEN	1	85,000	138,100	6,000	1,900	1,959
RANKIN, EDWARD J	3	92,200	299,900	25,000	3,212	-
RAPP, NATHAN	4	94,000	317,100	-	3,597	-
RAPPAPORT, STEPHEN	0	170,000	194,300	25,000	2,969	-
RAPPAPORT, STEPHEN	1	36,100	-	-	316	-
RARED BLUE HILL, LLC	2	346,500	1,252,100	-	13,988	-
RAVIZZA, THOMAS	5	39,400	-	-	345	-
RAWCLIFFE, JUDITH D	15	95,800	203,900	-	2,622	Overpaid
RAYNES, JOSEPH	4	66,200	97,000	-	1,428	
RAYNES, JOSEPH	12	139,600	160,900	25,000	2,411	853
RC LEACH FAMILY TRUST	1	65,400	-	-	572	-
REAM, ERIKA A	1	62,500	107,100	-	1,484	-
REDMAN, RANDY	4	91,800	256,500	25,000	2,829	-
REDMAN, STEPHEN	1	85,000	156,300	25,000	1,893	-
REED, JULIE C	3	141,700	346,700	25,000	4,055	-
REED, LEWIS C	3	48,400	-	-	424	-
REED, LEWIS C	4	94,100	205,900	-	2,625	-
REES, ELIZABETH	3	117,700	294,000	-	3,602	-
REID, REGINA	3	116,300	314,800	-	3,772	-
REMILLARD, BRENDA R	2	85,400	39,300	25,000	872	1,567
REUTER, CATHERINE M	2	522,800	534,200	25,000	9,030	-
RHODES, GEORGIA W	6	48,200	-	-	422	-
RHODES, STEPHEN G	53	76,200	-	-	667	-
RICE, JEFFREY L	2	430,000	183,100	-	5,365	-
RICHARD, ALLISON & TARJAN, JAN	35	90,400	-	-	791	-
RICHARDS, CHRISTINE M	12	66,500	-	-	582	Overpaid
RICHARDSON, JOHN E	1	180,300	232,100	-	3,609	-
RICHARDSON, MARGARET E	1	700,000	236,400	-	8,194	-

OWNER	ACRES	LAND VALUE	BUILDING	EXEMPT	ORIGINAL	CURRENT DUE
RICHARDSON, MEREDITH	0	164,300	831,700	25,000	8,496	-
RICHARDSON, SUSAN SHERMAN	1	122,700	286,500	-	3,581	-
(TRUSTEE)						
RICHARDSON, THOMAS F	2	1,081,300	2,708,700	-	33,163	-
RICHARDSON, THOMAS F	3	215,300	-	-	1,884	-
RICHTER, BRUCE W	2	237,500	713,500	-	8,321	-
RICKER, PENNY	43	71,100	20,900	-	805	-
RICKER, PENNY 1/2 INT	5	140,200	257,600	25,000	3,262	-
	2	70,500	40,700	-	973	1,003
	11 6	261,900	402,000	25,000	5,590	- 505
RILEY, JANET K RILEY, KAYLA A	3	194,700 88,600	283,700 97,700	25,000	3,967	505
ROBERTSON, BARRY	13	77,100	97,700	-	1,630 675	-
ROBERTSON, BARRY F	1	122,500	196,600	6,000	2,740	-
ROBERTSON, BETH ANN	6	9,300	-	-	2,740	-
ROBERTSON, BETH ANN	4	50,500	-	-	442	-
ROBERTSON, CHRIS D	0	93,100	215,000	25,000	2,477	-
ROBERTSON, CORY	0	152,100	130,600	25,000	2,255	-
ROBERTSON, DENNIS	1	180,100	36,200	-	1,893	-
ROBERTSON, DENNIS	. 1	117,800	252,600	25,000	3,022	-
ROBINSON, KATHRYN	1	182,000	315,000	-	4,349	-
ROBINSON, MARY REDNER	3	264,200	555,000	-	7,168	-
ROCKY COAST REAL ESTATE	2	153,500	280,200	-	3,795	-
GROUP,LLC	-	100,000	200,200		0,700	
ROCKY COAST REAL ESTATE	-	-	21,600	-	189	Overpaid
GROUP,LLC			,			
RODEGAST, PETER	80	76,300	40,000	-	1,018	-
RODES, THOMAS O	4	144,600	279,800	-	3,714	12
RODES, THOMAS O	2	133,000	98,200	-	2,023	-
RODGERS, FREDANEL S	5	839,400	797,100	-	14,319	-
ROE, LEE W	1	122,700	287,800	31,000	3,321	-
ROELOFS, RICHARD	3	244,500	391,000	25,000	5,342	-
ROLFE, ROBERT A	80	167,500	74,400	25,000	1,898	-
ROLLINS, PATRICIA L	1	138,900	38,700	-	1,554	-
ROSEMEIER, SCOTT	4	72,600	207,800	25,000	2,235	-
ROSS, KEVIN R	1	136,800	163,900	25,000	2,412	-
ROSS, MARYANNE	1	38,000	321,800	25,000	2,930	-
ROUNTREE, JUDITH N. TRUSTEE OF	32	365,000	679,700	25,000	8,922	9,200
ROUSSEAU, BARBARA J. REVOCABLE	0	68,000	102,100	-	1,488	-
TRUST (1/2 INT)						
ROWELL, KATHRYN P. & MARSH M. III	75	156,000	-	-	1,365	Overpaid
ROY-GERMAN, GARY L	2	87,800	430,000	-	4,531	-
ROYSTER, VIRGINIA	3	96,500	-	-	844	-
ROYSTER, VIRGINIA P	5	1,426,800	491,800	25,000	16,569	-
RSQ, LLC	4	1,547,000	1,224,600	-	24,252	-
RTWB, LLC	62	63,500	-	-	556	-
RUDLOE, ISAAC	1	240,400	384,000	25,000	5,245	-
RUDOLPH, NANCY &	0	112,500	91,500	-	1,785	-
RUNNELLS, GARY G JR.	5	50,600	497,100	25,000	4,574	-
RUSSELL, KENNETH R	3	53,400	-	-	467	-
RUSSELL, KENNETH R	4	118,000	552,900	-	5,870	-
RUSSELL, KENNETH R	4	64,800	-	-	567	-
RYAN, ANNA MAY LEIGHTON	3	89,500	108,100	25,000	1,510	-
RYAN, CASEY	2	72,200	206,400	-	2,438	4,776
RYAN, CONSTANCE L	6	151,500	126,700	25,000	2,216	-
RYAN, DANIEL T	1	65,800	189,300	25,000	2,013	-
RYAN, GERRY L	5	80,000	37,700	25,000	811	836

OWNER	ACRES	LAND VALUE	BUILDING	EXEMPT	ORIGINAL	CURRENT I	DUE
RYNBRANDT, JENNIFER	0	47,300	65,500	-	987		
SADLIER, HUGH	1	240,900	266,400	25,000	4,220		-
SALT POND ROAD DEVELOPMENT, LLC	32	14,400	-	-	126	Overpaid	
SALTONSTALL, ROBIN ROSE	4	185,000	196,800		3,341		-
SANDERS, BRYNN	7	80,900	42,600	-	1,081		-
SANDLIN, JOSEPH ALLAN	4	107,500	-	-	941	Overpaid	
SANDLIN, JOSEPH ALLAN	6	235,000	394,200		5,506		-
SANDRA T. FREY REVOCABLE TRUST	5	279,700	284,100	-	4,933		-
SANDS, CHRISTOPHER H	7	112,600	-	-	985		-
SARAH TOBEY KING REVOCABLE	1	166,200	516,500	25,000	5,755		-
TRUST							
SAUNDERS, BRADLEY	40	5,600	-		49		51
SAUNDERS, BRADLEY	23	3,100	-	-	27		28
SAUNDERS, BRADLEY J	90	17,300	-	-	151		156
SAUNDERS, CHRISTOPHER L	1	61,600	99,300	-	1,408		-
SAUNDERS, WALTER J JR	2	88,000	240,800	25,000	2,658		-
SAUNDERS, WILBUR E	5	649,300	29,400	-	5,939		-
SAURUGGER, PETER N	8	97,900	43,200	-	1,235	Overpaid	
SAVALCHAK, MARTIN J	1	181,900	393,900	25,000	4,820		-
SAVIDGE, G PAUL	17	19,100	-	-	167		-
SAWYER, DANA W. & STEPHANI M.	5	156,000	51,300	-	1,814		-
(TRUSTEES)							
SAWYER, RICHARD M	17	151,500	164,900	-	2,769		-
SCARANO, MARK A	20	24,000	-	-	210		-
SCHEFF, JEFFREY S	2	140,400	472,600	25,000	5,145		-
SCHELLHASE, ELISE	5	60,100	290,500	25,000	2,849		-
SCHEUTZOW, DONNA M	6	100,600	166,100	31,000	2,062		-
SCHIDZICK-BRUNELLE, ELIZABETH J	1	68,600	201,600	-	2,364		-
SCHILDROTH, CORY J	3	142,000	294,800	-	3,822		-
SCHLUETER, JOHN REVOCABLE LIVING	6	460,600	87,000	-	4,792	Overpaid	
TRUST							
SCHMIDT, KIM A CASE REVOCABLE	5	80,000	-	-	700		-
TRUST							
SCHNEIDER, DAVID	2	128,900	244,600	-	3,268		-
SCHNEIDER, DAVID M	3	180,300	925,500	-	9,676		-
SCHNEIDER, SARAH C	5	97,500	62,000	-	1,396		-
SCHNEIDER, SUSAN	15	62,500	-	-	547		-
SCHNIERLEIN, JOSEPH E. &	20	22,500	-	-	197		-
SCHOFIELD, DAVID	1	100,900	251,700	25,000	2,867		-
SCHRADER, DEBRA	6	193,000	275,900	25,000	3,884		-
SCHUBECK, WILLIAM	23	184,500	-	-	1,614		-
SCHUMANN, ROMAN	1	241,400	411,000	-	5,709		-
SCHUNEMANN, CHRISTINA	1	113,800	350,200	-	4,060		-
SCHUNEMANN, CHRISTINA	3	75,400	-	-	660		-
SCOTT, MICHAEL	5	97,300	576,200	25,000	5,674		-
SCOTT, MICHAEL S	17	56,200	-	-	492		-
SEALANDER, ELSIE A	3	115,400	393,100	25,000	4,231		-
SEASIDE CEMETERY	11	1,296,500	-	1,296,500	-		-
SECLUDED ESCAPES, LLC	106	150,600	-	-	1,318		-
SEEGER, RICHARD	3	127,200	92,800	-	1,925		-
SEEGER, RICHARD EJR	0	402,500	508,200	25,000	7,750	<b>•</b> • •	-
SEELEY, TIMOTHY J	11	142,400	369,900	25,000	4,264	Overpaid	
SEIDLE, DORIS A (TRUSTEE)	3	176,800	338,700	-	4,511		-
SEMLER, CHRISTOPHER STRONG	1	1,000,000	395,900	-	12,214		-
SEMLER, LUCIE H	1	240,400	285,800	25,000	4,386	Quaraid	-
SEMLER, PARKER	8	368,900	372,600	-	6,488	Overpaid	

OWNER	ACRES	LAND VALUE	BUILDING	EXEMPT	ORIGINAL	CURRENT DUE
SEMLER, R PARKER, CHRISHTOPHER S,	1	312,400	176,300	-	4,276	7,813
& MICHAEL (TIC) SEMLER, R PARKER, CHRISHTOPHER S,	2	88,000	-		770	1,923
& MICHAEL (TIC)	-	00,000				1,020
SEMLER, R. PARKER	22	261,100	-	-	2,285	-
SERENITEA LANE, LLC	7	97,300	110,600	-	1,819	-
SEVEN ACRES LLC	9	2,004,300	1,893,600	-	34,107	-
SEVEN CHIMNEYS LLC	6	527,800	2,879,800	-	29,817	-
SEVEN CHIMNEYS LLC	5	527,000	296,800	-	7,208	-
	7 1	451,000	-	-	3,946	-
SEVEN CHIMNEYS LLC SEVEN CHIMNEYS LLC	4	21,400 316,500	11,700	-	290 2,769	- Overpaid
SEVEN CHIMINE IS LEC	4	247,500	366,400	25,000	5,153	overpaiu -
SHACKETT, LOUISE G	4	120,300	137,500	25,000	2,037	2,100
SHAKTI REALTY TRUST	4	242,500	840,200	-	9,474	_,
SHAW, CURTIS S	6	1,250,000	2,676,300	-	34,355	-
SHAW, STUART B	2	309,600	288,000	-	5,229	-
SHAY, MATTHEW J	5	31,600	1,000	-	285	-
SHEAHAN, MICHAEL D	2	95,000	167,600	-	2,298	-
SHEEHAN, SCOTT D	3	10,000	22,600	-	285	-
SHELBY H. SILVERNAIL 2014	4	1,718,500	1,956,300	-	32,155	-
DECLARATION TRUST						
SHELTON, GREGORY S	20	316,800	-	-	2,772	-
SHENK, JANET L	2 2	107,800	225,300		2,915	-
SHEPHERD, MARTHA W SHERIDAN BILLINGS, LLC.	17	114,200 219,100	144,300 32,200	-	2,262 2,199	-
SHIELDS, JENI L	2	46,300	- 32,200		405	
SHIPMAN, JACOBSON M	20	104,100	180,500	25,000	2,272	-
SHOEMAKER, DAVID G	9	102,300	354,400		3,996	-
SHOOK, ELIZABETH F	5	97,000	546,500	-	5,631	-
SIBBALD, DIANA	0	78,100	164,700	-	2,125	-
SICHTERMAN, NICHOLAS	1	120,700	355,400	25,000	3,947	-
SICHTERMAN, NICHOLAS	1	180,300	212,300	-	3,435	-
SIEKKINEN, GEORGE O JR	5	61,500	-	-	538	-
SILVERMAN, SUSAN B	1	230,100	195,400	-	3,723	Overpaid
SIMON, WILLIAM	13	357,800	632,500	25,000	8,446	-
SIMS, MARK E SISTERS SALSA INC.	0 1	451,100 85,900	1,003,300 207,100	-	12,726 2,564	- 2,644
SKIDMORE, SUZANNE	12	134,500	442,000		2,304 5,044	2,044
SKILLIN, TIMOTHY (TRUSTEE)	1	407,500	145,400	-	4,838	4,988
SLAGLE, JEANINE K	8	82,000	167,900	25,000	1,968	-
SLAVEN KIMBERLY	20	16,000	-	-	140	-
SLAVEN, HARLEY	0	120,600	125,500	-	2,153	-
SLAVEN, HARLEY E	5	15,600	-	-	137	-
SLAVEN, HARLEY ELLIS	4	8,100	18,900	-	236	-
SLAVEN, HARLEY ELLIS	4	223,500	321,700	-	4,771	-
SLAVEN, KIMBERLY	9	321,300	315,400	-	5,571	-
SLAVEN, RALPH E JR	51	149,900	-	-	1,312	-
SLAVEN, RALPH E JR	3 4	75,200	-	-	658	-
SLAVEN, RALPH E JR	4	40,900	-	-	358 37	-
SLAVEN, RALPH JR SLAVEN, RALPH JR	- 1	- 162,700	4,200 391,600	- 25,000	4,631	-
SLAVEN, HALFT JR SLAVEN, TERESA	4	117,800	151,400	25,000	2,137	-
SLAVEN, TOREY	1	85,000	54,000	-	1,216	-
SMALL, PHILIP	14	15,800	-	-	138	-
SMALL, PHILIP G	1	77,100	193,200	25,000	2,146	-
SMILEY, NISA R	1	93,000	180,400	-	2,392	-

OWNER	ACRES	LAND VALUE	BUILDING	EXEMPT	ORIGINAL	CURRENT DUE
SMITH, COLBY P	50	109,500	15,100	25,000	872	-
SMITH, FOSTER B	4	94,200	191,200	25,000	2,279	-
SMITH, GLADYS	1	74,400	85,900	-	1,403	-
SMITH, JERIN A	3	115,100	17,700	25,000	943	-
SMITH, JESSICA	-	-	13,900	-	122	-
SMITH, JR., BRIAN D	3	135,000	248,300	25,000	3,135	2,257
SMITH, LAWRENCE L	2	87,000	387,300	-	4,150	-
SMITH, LORETTA J	3	114,500	113,500	-	1,995	-
SMITH, MARY B	0	79,100	198,700	-	2,431	-
SMITH, RHONDA L	3	91,000	123,500	-	1,877	-
SMITH, RUSSELL I	2	74,000	96,200	25,000	1,271	-
SMITH, THEODORE C	-	-	83,500	-	731	-
SMITH, THEODORE C	13	83,500	-	-	731	-
SMITH, THOMAS	1	120,100	211,200	25,000	2,680	-
SMITH, THOMAS C	2	88,300	165,200	-	2,218	-
SMITHGALL, JAMES T	18	177,200	-	-	1,551	-
SMITHGALL, JAMES T	4	993,000	1,043,600	-	17,820	-
SMITHGALL, JAMES T	18	176,300	-	-	1,543	-
SMYTHE, T.H. BUTLER, II, TRUSTEE	-	-	6,800	6,800	-	-
SMYTHE, T.H. BUTLER, II, TRUSTEE	5	148,900	324,900	31,000	3,875	-
SNOW, ANNA	1	60,800	190,700	25,000	1,982	-
SNOW, BARBARA W	13	135,800	398,100	25,000	4,453	-
SNOW, BARBARA W	5	67,000	-	-	586	-
SNOW, CHRISTIE M	2	68,200	112,000	-	1,577	-
SNOW, FAITH	1	85,600	179,800	25,000	2,104	-
SNOW, JANIS LEACH	14	1,400	-	-	12	-
SNOW, JEFFREY L	1	60,100	165,800	•	1,977	-
SNOW, JOSHUA ERIC	2	137,500	414,700	25,000	4,613	-
SNOW, LESLIE REVOCABLE TRUST	21	102,100	-	-	893	-
SNOW, MICHAEL	37	41,600	-	-	364	-
SNOW, MICHAEL	2	46,400	-	-	406	-
SNOW, MICHAEL	30	107,600	139,600	-	2,163	-
SNOW, MICHAEL	2	52,500	-	-	459	-
SNOW, MICHAEL W	12 4	4,500	-	-	10 926	-
SNOW, MICHAEL W		145,000	1,117,300	25,000	10,826	-
SNOW, NANCY	1 12	136,000	140,400	-	2,419	-
SNOW, STEPHEN SNOW, STEPHEN	1	87,300 13,700	222,500	25,000	2,492 120	
SNOW, THOMAS L	2	45,700		-	400	-
SNOW, MOMAS L SNOWDEAL, JASON	3	43,700	263,400	25,000	3,175	8,819
SNYDER, WESLEY A	3	89,500	200,400	-	2,538	-
SO. BLUE HILL LADIES PUBLIC	0	43,000	306,300	349,300	2,500	-
SOCKEYE SALMON, LLC	21	564,100	698,700	-	11,050	-
SOMERS-ARTHUR, JULIA	5	97,000	199,600	-	2,595	-
SOPER, BRIAN	0	86,000	193,900	25,000	2,230	-
SORIANO, JOSE	2	1,231,200	927,800	-	18,891	-
SORICH, DAVID W	2	174,800	517,800	-	6,060	-
SOUKUP, MICHAEL A	10	8,400	-	-	74	-
SOUKUP, MICHAEL A	58	330,800	724,400	25,000	9,014	-
SOUTH BLUE HILL BAPTIST CHURCH	2	278,000	244,600	522,600	-	-
SOUTHARD, JOHN	-	150,000	276,500	-	3,732	-
SPAMPANATO, TERRENCE M	7	50,500	-	-	442	456
SPANGLER, WILLIAM	33	166,000	396,400	25,000	4,702	8,521
SPRAGUE, ELIZABETH M	2	71,000	131,200	25,000	1,551	-
SPRAGUE, NANCY L	2	680,500	700,500	25,000	11,865	-
SPRINGER, LAWRENCE E	9	1,214,500	2,440,800	-	31,984	-
SPRINGER, MORGAN	2	137,500	313,500	-	3,946	Overpaid

OWNER	ACRES	LAND VALUE		EXEMPT		CURRENT DUE
SQUIRES, SUSAN	27	52,200	-	-	457	-
STANBURY JR, JOHN	22	67,800	-	-	593	-
STANLEY, BRITTANY L	1	81,900	232,100	25,000	2,529	-
STANTON, AMANDA CLUETT	2	406,200	551,600	-	8,381	-
STARK, ALEXANDRA R	4	39,300	-	-	344	-
STARK, ALEXANDRA R	10	65,900	-	-	577	-
STARK, ALEXANDRA S	9	652,000	249,000	-	7,884	-
STARRATT, KATRIN R	1	68,000	269,900	25,000	2,738	-
STATE OF MAINE	1	69,100	-	69,100	-	-
STATE OF MAINE, IFW	4	58,500	-	58,500	-	-
STEARNS, DAVID W	3	114,500	319,500	25,000	3,579	-
STEELE, JULIE	2 4	85,700	27,800	25,000	10 200	-
STEIN, THOMAS R QPRT U/A/D	4	813,100	1,402,900	-	19,390	-
10/20/06	10	07.000			006	044
STEPHENS, CHARLES J	13	27,000	-	-	236	244
STEPHENS, CHARLES J	50 3	114,600	464,100	25,000	4,845 353	- 364
STEPHENS, CHARLES J	5	40,300	15 900		-	- 504
STEPHENS, ROBERT W	-		15,800	15,800		-
STEPHENS, ROBERT W	20 2	393,000	396,800	25,000	6,692	-
STERN, LINDA	2	133,300	413,000	-	4,780 73	-
STEVENS 2021 SPOUSAL TRUST	4	8,300	206 700			-
STEVENS 2021 SPOUSAL TRUST	4	1,222,500	306,700	-	13,381	-
STEVENS 2021 SPOUSAL TRUST STILLS POINT REALTY LLC	29	1,404,000	2,032,000	-	30,065	-
STILLS FOINT REALTY LLC STINSON, JAMES M	29	1,445,900	3,597,700	-	44,132 659	-
,	5	60,100	15,200			-
STOERRLE, ROBERT A STOOKEY, NOEL	3	148,000 1,241,000	453,100 1,084,100	25,000 25,000	5,041 20,126	-
STOOKEY, NOEL	-	-	7,000	7,000	- 20,120	-
STOOKEY, NOEL			4,300	4,300		-
STOOKEY, NOEL P	59	11,700	4,000	4,000	102	-
STORCK, RICHARD R TRUST DTD	8	1,131,600	642,800		15,526	
3/6/06	0	1,131,000	042,000	-	15,520	-
STORMS, WILLIAM	3	73,100	149,800	-	1,950	_
STOVER, DOUGLAS E	5	78,600	33,300	25,000	760	-
STOVER, EDWARD E	5	50,600	173,000	25,000	1,738	-
STOVER, JENNIFER P	4	50,600	-	-	443	-
STOVER, MARY E	0	30,600	29,100	-	522	1,593
STRASENBURGH, LYNNE B	0	128,700	278,600	25,000	3,345	-
STREHAN, CHRISTOPHER J	19	119,500	208,900	25,000	2,655	-
STRONG, ANDRE	0	85,500	169,000	-	2,227	-
STRUEVER, NANCY TRUSTEE	75	224,000	383,100	-	5,312	-
STRUEVER, NANCY TRUSTEE	32	129,300	81,500	-	1,845	-
STRUVE, NANCY L	1	240,900	237,200	-	4,183	-
STRUVE, NANCY L	2	411,400	-	-	3,600	-
STWERTKA, ALEXANDER	1	110,300	122,600	-	2,038	-
SUCSY, CORRINE B (LIFE ESTATE)	123	236,100	267,800	31,000	4,138	-
SUCSY, CORRINE B (LIFE ESTATE)	2	70,400	245,700	-	2,766	-
SUEBETSAL, LLC	569	37,900	-	-	332	-
SUEBETSAL, LLC	20	700	-	-	6	-
SULLIVAN, KAREN	3	27,000	-	-	236	-
SULLIVAN, KAREN	2	23,600	-	-	207	-
SULLIVAN, KAREN	2	33,500	-	-	293	-
SULLIVAN, KAREN	2	45,900	-	-	402	414
SULLIVAN, LAUREN	2	138,400	99,700	-	2,083	-
SULLIVAN, MARY	6	255,000	342,600	-	5,229	-
SULLIVAN, PAUL D., KNOWLES, JILLSON	11	55,100	-		482	-
SULLIVAN, ROBERT M	-	-	9,700	9,700	-	-

OWNER	ACRES	LAND VALUE	BUILDING	EXEMPT	ORIGINAL	CURRENT DUE
SULLIVAN, ROBERT M	111	106,600	328,500	25,000	3,588	-
SULLIVAN, ROBERT M	26	4,300	-	-	38	-
SULLIVAN, THEODORE	1	252,200	188,800	25,000	3,640	-
SUNDE, ELIZABETH STOOKEY,	5	134,400	-	-	1,176	-
STOOKEY KATHERINE			=			
SUSAN S. TAYLOR, TRUSTEE OF THE	2	577,000	1,470,100	-	17,912	-
SUSAN STANLEY TAYLOR REVOCABLE						
		0.40 500	400 500		7.004	
SWEENEY, THOMAS W	1	340,500	466,500	-	7,061	-
SWEET, DENIS M SWEET, LAURIE R	5 5	251,700	370,900	25,000	5,229	-
SWIFT, JAMES A	1	149,800 240,400	374,000	25,000	4,583 5,355	-
TAHERI, PAUL	3	763,100	396,600 1,501,800	- 25,000	19,818	-
TALBOT, JESSICA ANN	1	100,400	216,500	25,000	2,554	-
TALL TIMBERS REAL ESTATE PSHIP	100	2,730,000	394,400	-	27,339	6
TAPLEY, JEAN E	4	144,100	159,000	25,000	2,433	-
TAPLEY, KATE J	8	239,000	258,600		4,354	-
TAPLEY, ROBERT M	1	255,000	274,300	25,000	4,413	-
TAPLIN, COURTNEY N	2	86,500	278,300	25,000	2,973	-
TAPLIN, MARK	88	196,000	346,700	25,000	4,530	-
TAPLIN, MARK	40	32,000	-	-	280	-
TAPLIN, MARK	7	7,900	-	-	69	-
TAPLIN, MARK A	1	31,600	83,700	-	1,009	-
TARBELL, JOSEPH A	5	46,900	-	-	410	-
TARJAN, JAN R	17	62,600	-	-	548	-
TARLOW, LINDA J	3	91,600	236,000	25,000	2,648	-
TARR, TRACY, MICHAEL, DAVID, HOLLY	2	137,500	151,300	-	2,527	-
TAYLOR, PHYLLIS D	6	814,800	1,001,500	25,000	15,674	-
TEIXIDO, ELISE M	3	95,300	-	-	834	-
TEIXIDO, NINA	12	405,700	541,900	-	8,292	-
	39	77,700	-	77,700	-	-
	0 2	195,300	182,300	-	3,304	6,994
THE BLUE HILL REALTY TRUST	2	1,014,600	2,242,900		28,503	-
THE HANCOCK FAMILY TRUST THE HAYES MAINE FAMILY TRUST	57	240,400 46,200	285,200	-	4,599 404	-
THE HAYES MAINE FAMILY TRUST	12	77,400	37,700		1,007	-
THE HAYES MAINE FAMILY TRUST	25	4,100	-	_	36	-
THE JENNIFER & ROBERT PANEPINTO	33	419,000	393,800	-	7,112	-
TRUST		,	000,000		.,	
THE LAWRENCE FAMILY FOUNDATION	3	267,000	5,584,900	5,851,900	-	-
THE MANOR HOUSE, LLC	2	536,300	878,400	25,000	12,160	-
THE MANOR HOUSE, LLC	1	182,600	-	-	1,598	1,647
THE MERRIMAN FAMILY REVOCABLE	1	120,200	289,100	31,000	3,310	-
TRUST OF 2013						
THE PENDLETON HOUSE	0	170,200	572,800	-	6,501	2
THE RESTATED SHERWIN 2000 TRUST	12	134,600	494,800	-	5,507	-
THE RICKER HOMESTEAD TRUST 1/2	5	140,200	190,800	-	2,896	-
INT						
THE SAUNDERS REAL ESTATE TRUST,	3	9,500	-	-	83	-
DTD JANUARY 17, 2020						
THE SAUNDERS REAL ESTATE TRUST,	6	18,400	-	-	161	-
DTD JANUARY 17, 2020						
THE SEAN ST. L.L. GUINNESS REVOC.	1	775,100	785,900	-	13,659	-
		117 500	000 000	05 000	0.405	
THERIOT, SUSAN B	4	117,500	296,600	25,000 25,000	3,405	-
THOMAS, DARRYL J THOMAS, MARK	4	123,700 93,400	624,300 331,500	20,000	6,326 3,718	-
	4	55,400	551,500	-	3,710	-

OWNER	ACRES	LAND VALUE	BUILDING	EXEMPT	ORIGINAL	CURRENT DUE
THOMAS, STEVEN R	7	100,900	373,300	-	4,149	-
THOMPSON, CHRISTINE	1	54,900	42,500	-	852	Overpaid
THOMPSON, SHARON M	1	243,000	231,400	25,000	3,932	-
THORS, REGINALD F	5	961,500	721,900	-	14,730	-
THORS, REGINALD F	-	-	15,200	15,200	-	-
THORS, REGINALD F. & ELIZABETH	2	172,000	-	-	1,505	776
CLUETT 1/2 INT						
THORSEN, DWIGHT HILLIS, III	2	14,900	-	-	130	-
THULIN, JESSE C	1	110,000	258,400	25,000	3,005	-
TILLOTSON, MAURA	4	94,300	21,400	-	1,012	-
TILTON, DAVID S	0 11	120,000	68,700	-	1,651	-
TIMOTHY W MUNROE REVOCABLE	11	131,800	198,400	-	2,889	-
TITCOMB PROPERTIES LLC	0	93,100	255,500	-	3,050	
TITCOMB PROPERTIES, LLC	5	261,400	583,500	-	7,393	
TITCOMB PROPERTIES, LLC	-	-	8,100	8,100	-	-
TITCOMB, TERRI W LIVING TRUST	1	348,200	177,000	25,000	4,377	-
TOOLEY, ANDREW T	1	96,400	254,000		3,066	-
TORREY, CHRISTOPHER	2	86,700	312,200	25,000	3,272	-
TORREY, GEORGE W III	2	139,000	231,900	-	3,245	-
TORREY, LAWRENCE	1	120,000	177,000	31,000	2,328	-
TOWN OF BLUE HILL	0	14,300	-	14,300	-	-
TOWN OF BLUE HILL	11	341,500	-	341,500	-	-
TOWN OF BLUE HILL	0	34,900	-	34,900	-	-
TOWN OF BLUE HILL	95	150,500	218,200	368,700	-	-
TOWN OF BLUE HILL	1	346,500	42,500	389,000	-	-
TOWN OF BLUE HILL	0	8,800	-	8,800	-	-
TOWN OF BLUE HILL	-	-	81,300	81,300	-	-
TOWN OF BLUE HILL	175	544,000	-	544,000	-	-
TOWN OF BLUE HILL	0	4,700	-	4,700	-	-
TOWN OF BLUE HILL	5	185,000	-	185,000	-	-
TOWN OF BLUE HILL	5	146,000	-	146,000	-	-
TOWN OF BLUE HILL TOWN OF BLUE HILL	9 11	730,100	-	730,100	-	-
TOWN OF BLUE HILL	11	83,000	- 23,600	83,000 23,600	-	-
TOWN OF BLUE HILL	- 2	- 945,000	- 23,000	945,000		-
TOWN OF BLUE HILL	2	2,267,300	440,100	2,707,400		-
TOWN OF BLUE HILL	0	201,100	1,241,500	1,442,600	-	-
TOWN OF BLUE HILL (WWTP)	-	-	1,916,300	1,916,300	-	-
Town of Blue Hill TAP	15	16,900	-	-	148	-
Town of Blue Hill TAP	1	3,000	-	-	26	-
TOWN OF BLUE HILL (SALT/SAND	1	60,000	129,900	189,900	-	-
SHED)						
TOWN OF BLUE HILL ATHLETIC FIELD	21	173,500	55,800	229,300	-	-
TOWN OF BLUE HILL TAP	-	-	50,700	50,700	-	-
Town of Blue Hill TAP	85	77,400	-	-	677	-
TOWNSEND, MARK J	1	121,400	208,700	-	2,888	-
TOZIER, RAYMOND	7	84,500	381,200	25,000	3,856	-
TRACY, FRANCESCA	1	110,000	272,700	25,000	3,130	-
TRAUB, ANDREW W	58	201,800	356,600	25,000	4,667	-
TRAUB, RICHARD L	•	-	24,800	24,800	-	-
TRAUB, RICHARD L	2	175,000	544,100	-	6,292	-
	1	245,200	521,500	766,700	-	-
TREITLER, H MAX	0	170,500	309,200	-	4,197	-
	5 3	31,000	1,500	-	284 1,020	-
TREITLER, HENRICK MAX TRELEASE, TIMOTHY M	3 9	43,300 104,500	73,300 258,600	-	3,177	-
THELEAGE, HIMOTHIE WI	9	104,000	200,000	-	3,177	-

OWNER	ACRES	LAND VALUE		EXEMPT		CURRENT DUE
TRIBBETT, KAREN G	83	133,700	399,900	25,000	4,450	-
TRIBBETT, KAREN G	115	64,000	21,700	-	750	-
TRUEHEART, HARRY P III	2	936,300	695,200	-	14,276	Overpaid
TUFTS, SCOTT	6 1	134,100	396,200	25,000	4,421	-
TUNNEY, AMY E TURKE, PHILLIP	0	63,000 107,500	135,900 86,800	25,000 31,000	1,522 1,429	-
TURNER, DEBORAH W & WINSTON M	0	150,000	180,400	- 31,000	2,891	
REVOCABLE TRUST DATED 12/19/2022		100,000	100,400		2,001	
TWIN BROOKS, LLC	87	893,100	890,600	-	15,607	-
TWO07 LLC	0	85,000	152,500	-	2,078	-
TYLER RENTAL, LLC	4	129,100	157,000	-	2,503	-
TYLER, BETTY	45	159,100	436,300	25,000	4,991	-
TYLER, JEREMY T	3	126,600	559,600	25,000	5,786	-
TYLER, JERUSHA R	0	39,800	114,600	25,000	1,132	1,167
TYLER, JOYCE	2	18,500	-	-	162	-
TYLER, KEAVENY	5	95,700	450,900	25,000	4,564	-
TYLER, KEAVENY	15	30,800	-	-	270	-
TYLER, KEAVENY; TYLER, KYLE	58	130,200	-	-	1,139	-
TYLER, KYLE	0	10,300	41,500	-	453	-
TYLER, KYLE	3	116,000	230,300	25,000	2,811	-
TYLER, KYLE H	1	117,000	282,400	-	3,495	-
ULUMURI, LLC	1	104,200	159,200	-	2,305	-
	1	115,900	-	115,900	-	-
	0 75	215,000	432,700	-	5,667	-
	4	71,300	-	-	624 438	-
VALANDRO, PAUL VALENTIN SANTANA TRUST	4	50,000 117,800	- 333,100		436 3,945	-
VALENTIN SANTANA MOST	3	116,900	376,900	25,000	4,102	-
VAN DUYN, CAROLY A	1	42,500	11,900	- 25,000	4,102	-
VAN HOFF, KEMPTON B	30	68,400	-	-	599	-
VANSTONE, ERICA	1	30,100	-	-	263	272
VEAZIE, DOUGLAS	1	64,900	144,700	25,000	1,615	-
VEAZIE, DOUGLAS J	4	72,400	45,500	25,000	813	-
VEAZIE, DOUGLAS R JR	81	275,800	340,600	25,000	5,175	-
VEAZIE, JOHN F	1	63,400	64,800	25,000	903	-
VEAZIE, THOMAS	1	29,200	1,500	-	269	277
VEAZIE, THOMAS	95	313,500	214,800	-	4,623	4,766
VEAZIE, THOMAS	12	134,000	254,100	25,000	3,177	3,276
VER LEE, PETER	-	175,000	279,100	-	3,973	Overpaid
VERSANT POWER	15	70,900	-	-	620	-
VERSANT POWER	0	7,831,200	-	-	68,523	-
VIKING, INC	108	165,800	-	-	1,451	-
VIKING, INC	4	430,400	945,600	-	12,040	-
VIKING, INC	11	24,200	-	-	212	-
VILLAGE IMPROVEMENT ASSOCIATION	0	152,100	338,700	490,800	-	-
		110 000	070.000	05 000	0 100	Overneid
VINALL, HARRY VINER, JACE R	1	110,600	278,000	25,000	3,182 2,219	Overpaid Overpaid
VIOLETTE, ALEXANDER J	29	110,000 92,000	143,600		805	Overpaid
VOGT, KENNETH W	- 29	150,000	231,900	25,000	3,123	-
VOLLENDORF, ANDREA P	2	71,900	216,900	-	2,527	-
VU, TOTAM Q	10	239,800	350,200	25,000	4,944	-
VU, TOTAM Q	16	18,000	-	-	158	-
W. TABB MOORE & ROSALINE N.	7	2,094,800	1,356,300	-	30,197	-
MOORE FAMILY REAL ESTATE TRUST	-	, - ,	,,		.,	
WAIT, SIERRA K	3	126,400	408,100	25,000	4,458	-
WALDEN, JONATHAN W	13	343,200	1,158,600	25,000	12,922	-

OWNER	ACRES	LAND VALUE	BUILDING	EXEMPT	ORIGINAL	CURRENT DUE
WALKER, ANNE M. & WALKER, JOHN M.	2	68,400	124,300	25,000	1,467	-
(1/2 INT)						
WALKER, ROBERT S	58	221,700	394,400	25,000	5,172	-
WALLS, KATRINA G	3	91,900	193,400	-	2,496	-
WALLS, TIMOTHY R	2	87,300	72,300	25,000	1,178	-
WALSH, SEAN C	5	115,400	378,700	25,000	4,105	-
WALTON, JAMES V	18	113,500	51,700	25,000	1,227	-
WANNING FAMILY LIMITED	5	901,000	437,800	-	11,715	-
PARTNERSHIP						
WANNING, CHRISTINE E	1	129,700	194,900	25,000	2,622	-
WARD, BARBARA	1	85,000	231,000	31,000	2,494	-
WARDAMASKY, DAVID J	1	68,000	156,700	25,000	1,747	-
WARNER, ALAN	151	121,700	204,200	-	2,852	-
WATERLIGHT, LLC	3	574,400	107,200	-	5,964	-
WATTERS, FREDERICK	4	94,000	350,100	25,000	3,667	-
WEBB, JAMES E	2	31,800	-	-	278	274
WEBB, WILLIAM S	6	1,311,800	1,332,200	25,000	22,916	-
WEBBER COVE BOATYARD INC.	5	149,200	249,200	-	3,486	-
WEBBER, DWAYNE	6	56,600	-	-	495	-
WEBBER, DWAYNE	6	56,900	-	-	498	-
WEBBER, DWAYNE S	17	217,000	1,107,500	25,000	11,371	-
WEBBER, EILEEN FLORENCE LEACH	20	30,000	-	-	263	-
Trustee						
WEBBER, EILEEN FLORENCE LEACH	1	241,900	322,800	-	4,941	-
Trustee						
WEBSTER, ANDREW	12	159,400	338,100	-	4,353	4,489
WEBSTER, PAUL P	7	101,200	305,000	25,000	3,336	-
WEED, LINDA T	1	81,500	174,100	25,000	2,018	-
WEEKS, KEN	37	362,000	104,100	25,000	3,860	-
WEIDENFELLER, BETH ANNE	1	85,900	202,100	-	2,520	-
WEINBERG, KENNETH	1	242,900	355,600	31,000	4,966	Overpaid
WEISS, CATHERINE S	10	1,017,500	33,700	-	9,198	-
WEISS, MARTIN	6	891,900	353,800	25,000	10,681	-
WELLMAN, GABRIELLE	1	107,200	205,000	25,000	2,513	-
WELLS, JEAN E	2	87,400	30,800	25,000	816	841
WERNER, PETER A A	3	114,800	577,600	31,000	5,787	-
WERTH CAROLINE, GODFREY,	0	700	-	-	6	-
	4	100 500	000 000	05 000	0.740	
WERTH, CAROLINE G WERTH, CAROLINE G	1	169,500	282,900	25,000	3,740	-
*		98,500	-		862	-
	1 10	968,000	691,500 -	-	14,521	-
WERTH, CAROLINE GODFREY WESSEL, ANITA C	10	118,800 75,000	-	-	1,040 656	-
WESSEL, JEFFERY	98	255,700	225,500	25,000	3,992	
WESSEL, JEFFREY	30 7	152,100	58,700	- 25,000	1,845	-
Wessel, Jesse P	48	162,400	247,800	25,000	3,371	
WESSEL, NORRIS D JR	40 5	55,800	247,000	23,000	488	-
WESSEL, NORRIS D SR	2	101,300	257,800	25,000	2,923	
WESSEL, NORRIS JR	5	359,500	316,100	25,000	5,693	-
WESSEL, TERRANCE	2	101,300	202,400	25,000	2,439	
WESSEL, TERRANCE	3	59,000	77,600	-	1,195	-
WESSEL, TERRANCE	1	124,600	174,300		2,615	-
WESSEL, TERRANCE A	40	92,700	-		2,015	-
WESSELS, THOMAS K	40	166,700	- 335,400		4,393	-
WESTCOTT, HELEN O	1	242,900	377,500		4,393 5,429	- 12
WESTON, SARAH CARTER	2	101,500	222,100	25,000	2,613	-
WEISTON, SANAH CANTEN WETLANDS FOUNDATION	179	103,600	-		907	-
	179	100,000	-	-	307	-

OWNER	ACRES	LAND VALUE	BUILDING	EXEMPT	ORIGINAL	CURRENT DUE
WETLANDS FOUNDATION	64	78,600	-	-	688	-
WHEELER, PENELOPE H	5	54,500	4,400	-	515	531
WHETSTONE, JOHN PHILIP	7	96,700	21,800	-	1,037	1,069
WHITE, ALICE	1	60,800	-	-	532	1,494
WHITE, BRODY	1	60,100	211,500	25,000	2,158	-
WHITE, CALEB J	2	112,500	192,100	-	2,665	-
WHITE, JASON M	20	120,800	404,700	-	4,598	-
WHITE, LAURIE C	1	118,800	166,300	25,000	2,276	-
WHITE, OWEN M	32	76,100	-	-	666	12
WHITING, MARY	-	-	2,800	2,800	-	-
WHITING, MARY	2	172,500	332,000	25,000	4,196	4,326
WHITNEY, ELIZABETH	0	425,800	97,600	-	4,580	-
WHITNEY'S ELECTRIC, INC	1	35,200	-	-	308	-
WHITTLESEY, RICHARD A	1	274,300	362,000	25,000	5,349	-
WHYTE, NORMAN	4	75,800	248,500	25,000	2,619	-
WIGFIELD, CHRISTOPHER	1	169,200	591,000	-	6,652	-
WIGGIN, THEODORE KELLER	3	284,100	284,300	-	4,974	5,128
WIGGS, DEBORAH	11	132,500	240,800	25,000	3,048	-
WIGGS, DEBORAH J	3	115,900	38,000	-	1,347	-
WIGGS, DEBORAH J	2	112,100	86,500	-	1,738	-
WIGHT, RICHARD DONALD	10	144,500	149,100	-	2,569	-
WIGHT, SANDRA	-	-	50,300	-	440	-
Wight, Zachary R	98	194,600	241,200	-	3,813	-
WILBER, KEVIN	5	95,500	240,100	25,000	2,718	-
WILDER FAMILY GST EXEMPT TRUST	1	672,200	265,300	-	8,203	-
WILDER, AMOS TAPPAN TRUST -2001	11	1,135,000	298,200	-	12,541	-
dated 6/5/2001						
WILHELM WALTON, LESLIE L	2	87,300	104,400	25,000	1,459	-
WILLIAM PHILLIPS BICKLEY & ANNE	21	290,800	364,700	-	5,736	-
SLOAN OLDACH TRUST	0	40 500	100 100		4.050	
WILLIAMS, GREGORY	3	42,500	180,400	-	1,950	-
WILLIAMS, LINDA B	63	289,400	-	-	2,532	-
WILLIAMS, TANIS	1	85,100	197,100	25,000	2,251	-
WILLIAMS, TIMOTHY	2 3	1,393,200	972,200	-	20,697	-
	25	108,600	1,000	-	959	-
WILLIAMSON, AUGUSTUS E	23	184,500		-	1,614	-
WILLIAMSON, AUGUSTUS E WILLIAMSON, CRAIG	4	1,150,900 23,300	205,100		11,865 520	-
WILLIS, RICHARD C	4	100,700	36,100 235,900		2,945	- 0
WILLIS, SARA	2	138,400	191,900	25,000	2,945	0
WILLIANN, ELEANOR	46	7,400	-	- 25,000	2,071	_
WILLMANN, JEFFREY	40 60	136,000	296,400	25,000	3,565	-
WILMERDING, PATRICK R(1/2 INT)	17	50,900	-	-	445	459
WILSON, MARTIN A	44	171,700	375,600		4,789	-
WIND, ANNA R	1	882,000	217,100	-	9,617	-
WINSTON ESTATES, LLC	2	86,800	294,000	-	3,332	3,436
WINTERS, PENNY	- 1	41,700	-	-	365	-
WINTERS, PENNY M.	4	93,300	86,700	25,000	1,356	-
WINTERS, SHANE	1	68,000	12,800	25,000	488	-
WINTHROP, JOAN TRACKSTON	2	175,000	247,400	25,000	3,477	-
WISEMAN, RICK	2	111,500	220,700	31,000	2,636	2,717
WITHAM, ARLENE W	6	191,300	254,300	-	3,899	_, ,
WOERNER, CHRISTOPHER R	0	138,300	52,900		1,673	-
WOISARD, J KENNETH	1	241,700	273,800	25,000	4,292	-
WOLF, MICHAEL	4	495,300	658,900	25,000	9,881	-
WOLF, STEPHEN M	5	1,315,300	857,400	-	19,011	-
WOLFE, MELANIE	3	116,000	140,300	25,000	2,024	-
		, -			,	

OWNER	ACRES	LAND VALUE	BUILDING	EXEMPT	ORIGINAL	CURRENT DUE
WOOD, DAVID L	0	5,900	-	-	52	-
WOOD, DENNIS	29	43,500	-	-	381	-
WOOD, RAYMOND W	0	114,000	168,500	25,000	2,253	2,323
WOOD, TODD M	1	85,300	163,000	-	2,173	-
WOODARD, JEAN M	1	132,600	-	-	1,160	-
WOODRUFF, DIANE P	1	136,600	315,700	25,000	3,739	-
WOODS POINT NOMINEE TRUST	2	816,800	441,100	-	11,007	-
WOODS POINT, LLC	2	927,500	474,400	-	12,267	-
WOODWARD, REBEKAH I	13	108,900	340,600	25,000	3,714	-
WOOG, AMANDA R	70	50,600	-	-	443	-
WOOG, AMANDA R	30	90,300	379,700	-	4,113	-
WOOTTEN, KATE W	7	196,700	703,000	25,000	7,654	-
WORDEN, SHELIA M	1	42,500	-	-	372	-
WYATT, KAREN A TRUST	1	294,400	343,000	25,000	5,359	-
WYETH, JACKIE	5	50,900	237,700	25,000	2,307	-
WYMAN, ROSEMARY K	6	416,900	90,000	-	4,435	-
YARDY, RAYMOND	6	133,800	405,400	25,000	4,499	-
YARUTA YOUNG, SUSAN	2	175,400	324,100	25,000	4,152	-
YESLEY, MARJORIE	9	105,100	355,300	25,000	3,810	-
YNTEMA, LAURIE	16	900	-	-	8	-
YNTEMA, LAURIE	13	311,700	717,000	25,000	8,782	-
YORK, ANDREW J	1	136,600	149,200	25,000	2,282	4,614
YORK, ELIZABETH	9	196,000	4,500	25,000	1,536	-
YORK, ELIZABETH	0	14,700	-	-	129	-
YOUNG, BRANDON W	1	85,000	192,000	-	2,424	-
YOUNG, JON CHRISTOPHER	3	142,000	275,800	25,000	3,437	-
YOUNG, VERONICA L	0	215,000	243,600	25,000	3,794	-
YURCHICK, CHESLEY SR	4	72,300	86,000	25,000	1,166	-
ZACHARY S. MARTIN TRUST	1	123,400	-	-	1,080	-
ZACHARY S. MARTIN TRUST	3	1,622,000	6,071,500	-	67,318	Overpaid
ZDANIS, WILLIAM R., JR	9	155,200	403,800	25,000	4,673	-
ZELIFF, SUZANNE	5	96,300	202,200	-	2,612	0
ZENTZ, GEOFFREY C	0	107,500	153,300	-	2,282	-
ZERO4614 HOLDINGS, LLC	1	340,500	217,400	-	4,882	-
ZHU, VIVIAN	3	163,700	-	-	1,432	-
ZONIS, NADIA	97	298,800	191,300	-	4,288	

## Town of Blue Hill Budget Committee Report

This year's Annual Town Meeting will be held in the Blue Hill Consolidated School's (BHCS) gymnasium on Saturday, 5 April 2025, starting at 9:00 am. The Budget Committee has worked closely with our Town Administrator, Ms. Julie Atwell, the Select Board, the School Committee, and representatives from the George Stevens Academy to review the proposed budget and to offer suggestions for its improvement.

As proposed, expenditures funded by property taxes are expected to increase by 8.2% compared to last year.

The Budget Committee agrees with the recommendations of the Select Board and School Committee. There are, however, several areas where some additional context may be useful as you consider your vote on the budget articles and other requests.

**School Budget** - The 2025-26 operating education budget is up 5.12% compared to the 2024-25 budget. Anticipated Revenue from the state has increased by 0.82% which will offset some of the budget increase. This year's budget includes - contracted raises for school employees, increases for high school special education costs, increases in Insured Value Factor (IVF) payments, and adjustments for inflation. The Budget Committee agrees with the operating budget brought forward by the School Committee, noting a current enrollment at the BHCS that averages 255 students (about the same as last year and up from roughly 240 students 10 years ago).

**GSA Excess Tuition Charge** - George Stevens Academy (GSA) has again requested a \$1,700 excess tuition charge above the state maximum allowable tuition (\$164,900 - assuming 97 Blue Hill GSA students). When GSA initially requested the excess tuition charge four years ago, the Budget Committee approved it on the school's promise that there would be no decrease in programs and services, but this was not the case. Given GSA's decreased staffing, programs, student services, enrollment, and revenue the excess tuition charge has become a financial necessity for GSA. Our conversations with GSA also suggest that they will continue to request the excess tuition charge for the foreseeable future. The Budget Committee supports families and students and, given GSA's finances, therefore recommends the excess tuition charge.

**Wastewater Treatment Plant** – The Wastewater Treatment Plant upgrade project will likely go out to bid this spring, and construction could begin later this year depending on the availability of contractors. Currently, the earliest expected start of construction would be in late fall. Previously, the Town secured \$2.75 million in interim financing, as well as a \$1.25 million grant from the USDA. To fund continuing operations of the plant in 2025 the town budgeted \$297,150 in Article 45 (which does not include costs associated with the upgrade of the plant).

Highway Department (Roads and Public Works) - This year, the town will continue its road and infrastructure improvements, with some projects extending beyond the calendar year. Notable projects include work on Parker Point Road (sidewalk extension from the town side of Parker Point to the old fountain parking lot), Woods Point Road (overhaul of the town's section), Stover Road (continued rebuilding of the dirt road in preparation for future paving), and Turkey Farm Road (engineering work by Haley Ward, with full reconstruction planned next). Two years ago, the town established a Public Works Department to improve efficiency and fiscal responsibility. Initially focused on tasks such as mowing cemeteries and fields, the department's role has expanded to include more significant roadwork, such as culvert replacements and road patching. Bringing these essential tasks in-house has allowed the town to gain greater control over project timelines and operations, reducing reliance on contractors and improving overall project efficiency. For 2025, the town is consolidating these functions into a single "Highway Department" category. This streamlined approach not only simplifies the budgeting process but also ensures that all road-related expenses, whether carried out by the former Public Works staff or as part of general highway maintenance, are accounted for in one place. This change is reflected in Article 36, which combines what was previously funded through separate articles.

**Long Term Debt** - At the end of 2024 the Town had \$2,429,739 in bonds/long term debt including the Mountain Road reconstruction. The debt necessary for the upcoming Wastewater Treatment Plant upgrade, \$2,750,000, will bring the long term debt total to approximately \$5,200,000. A full schedule by the Treasurer is included in this booklet. The Maine Bond Bank sets a statutory limit of 7.5% of a town's State

Valuation for long term debt (excluding school long term debt.) With a State Valuation of \$1,141,700,000 Blue Hill will be well within statutory limits.

**Conclusion** - We think this year's proposed budget provides for appropriate levels of spending and we support the budget as presented by the Select Board.

Respectfully submitted,

## Town of Blue Hill Budget Committee

Sean Dooley Aran Lawrence Carolyn Greene Mor John Richardson (Chairman) Amanda Woog

# 2025 ANNUAL TOWN MEETING WARRANT

State of Maine, County of Hancock Town of Blue Hill

To: Morgan Lawson, a resident of said Blue Hill, in said County.

Greetings: In the name of the State of Maine, you are hereby required to warn and notify the voters of Blue Hill, in said County, qualified by law to vote in Town affairs, to meet in the auditorium at the Town Hall, Blue Hill, on Friday, April 4, 2025, at 9:30 am, then and there to act on the following articles to wit:

ARTICLE 1. To choose a moderator to preside at said meeting.

**NOTE:** Articles 2 through 5 are set out in a written ballot to be acted upon Friday, April 4. The polls will be open for voting in the auditorium at the Town Hall at 10:00 am and close at 8:00 pm. The meeting will reconvene Saturday, April 5, 2025, at the Blue Hill Consolidated School gymnasium at 9:00 am and will run until adjourned by the moderator.

ARTICLE 2. Election of officers

ARTICLE 3. GSA Excess Charge

Shall the Town raise and appropriate \$164,900 from Property Tax in Excess Tuition Charges for George Stevens Academy (in excess of the maximum allowable tuition and Insured Value Factor payments set by the state) and authorize the School Committee to pay George Stevens Academy during the school fiscal year 2025-2026 an additional \$1,700 per student, for up to 97 students, the maximum number of Blue Hill students estimated to attend George Stevens Academy during the 2025-2026 school year? All such amounts appropriated will be additional local funds which exceed the state's Essential Programs and Services allocation model for this purpose.

Recommendation: None

ARTICLE 4. Shall the Town adopt the state approved 2024 Blue Hill Comprehensive Plan?

The complete text is available at <u>https://bluehillme.gov</u>.

## ARTICLE 5. Carbon Fee and Dividend

Shall the town authorize the Select Board to convey to Blue Hill's state legislators, Members of Congress, Governor, and President of the United States that the town hereby calls upon our Federal elected representatives to enact carbon-pricing legislation to protect Maine from the costs and environmental risks of continued climate inaction?

To protect households, we support Cash-Back Carbon Pricing that charges fossil fuel producers for their carbon pollution and that rebates the money collected to all residents on an equal basis with monthly dividend checks.

If approved, the record of the vote regarding this article shall be transmitted by written notice to the above mentioned parties by the Select Board within 30 days.

- ARTICLE 6. To authorize the moderator at their discretion, to dispense with the complete reading or re-reading of an article and allow the Town to vote by written ballot upon a request from 10 or more voters.
- ARTICLE 7. To authorize the moderator to continue their responsibilities until all articles have been received and verified as to the outcome.

### **EDUCATION ARTICLES**

ARTICLE 8. To see what sum the town will authorize the school committee to expend for Regular Instruction. (Elementary Instruction Program, Secondary Instruction Program, Alternative Education, English as a 2nd Language, Gifted and Talented)

## School Committee Recommends: \$4,495,863.47 Budget Committee Recommends: \$4,495,863.47

ARTICLE 9. To see what sum the town will authorize the school committee to expend for Special Education. (Special Education Programs and Administration)

## School Committee Recommends: \$1,166,052.02 Budget Committee Recommends: \$1,166,052.02

ARTICLE 10. To see what sum the town will authorize the school committee to expend for Other Instruction. (Co-curricular, Extracurricular, Summer School)

## School Committee Recommends: \$66,636.22 Budget Committee Recommends: \$66,636.22

ARTICLE 11. To see what sum the town will authorize the school committee to expend for Student and Staff Support. (Guidance Services, Health Services, Library Services, Instructional Technology, Instructional Staff Training, Curriculum Development)

## School Committee Recommends: \$386,186.42 Budget Committee Recommends: \$386,186.42

ARTICLE 12. To see what sum the town will authorize the school committee to expend for System Administration. (School Board Services, Office of the Superintendent Services)

## School Committee Recommends: \$219,832.68 Budget Committee Recommends: \$219,832.68

ARTICLE 13. To see what sum the town will authorize the school committee to expend for School Administration.

## School Committee Recommends: \$377,742.22 Budget Committee Recommends: \$377,742.22

ARTICLE 14. To see what sum the town will authorize the school committee to expend for Transportation and Buses.

## School Committee Recommends: \$362,177.68 Budget Committee Recommends: \$362,177.68

ARTICLE 15. To see what sum the town will authorize the school committee to expend for Facilities Maintenance. (Maintenance/ Custodial, Capital Enhancement & Improvement, Capital Renewal & Renovation)

## School Committee Recommends: \$470,264.01 Budget Committee Recommends: \$470,264.01

ARTICLE 16. To see what sum the town will authorize the school committee to expend for Debt Service and Other Commitments

## School Committee Recommends: \$121,349.75 Budget Committee Recommends: \$121,349.75

ARTICLE 17. To see what sum the town will authorize the school committee to expend for All Other Expenditures, including the food service program, with authorization to expend any additional, incidental, or miscellaneous receipts in the interest and for the well-being of the food service program.

## School Committee Recommends: \$56,594.88 Budget Committee Recommends: \$56,594.88

ARTICLE 18. To see what sum the town will appropriate for the total cost of funding public education from pre-kindergarten to grade 12 as described in the Essential Programs and Services Funding Act and to see what sum the town will raise as the town's contribution to the total cost of funding public education from pre-kindergarten to grade 12 as described in the Essential Programs and Services Funding Act in accordance with the Maine Revised Statutes, Title 20-A, section 15688.

### School Committee Recommends that \$4,945,426.34 be appropriated and \$4,498,847.18 be raised. Budget Committee Recommends that \$4,945,426.34 be appropriated and \$4,498,847.18 be raised.

State-Mandated Explanation: The town's contribution to the total cost of funding public education from pre-kindergarten to grade 12 as described in the Essential Programs and Services Funding Act is the amount of money determined by state law to be the minimum amount that a municipality must raise in order to receive the full amount of state dollars.

ARTICLE 19. (Written Ballot Required). To see what sum the town will raise and appropriate in additional local funds, which exceeds the State's Essential Programs and Services allocation model as required to fund the budget recommended by the school committee.

**School Committee and Budget Committee Recommend \$2,777,273.01** for additional local funds and give the following reason for exceeding the State's Essential Programs and Services funding model by **\$2,777,273.01**: in order to maintain current programs and offerings. State-Mandated Explanation: The additional local funds are those locally raised funds over and above the town's local contribution to the total cost of funding public education from pre-kindergarten to grade 12 as described in the Essential Programs and Services Funding Act and local amounts raised for the annual payment on non-state funded debt service that will help achieve the Blue Hill Public Schools budget for educational programs.

ARTICLE 20. To see what sum the town will authorize the school committee to expend for the fiscal year beginning July 1, 2025 and ending June 30, 2026 from the town's contribution to the total cost of funding public education from pre-kindergarten to grade 12 as described in the Essential Programs and Services Funding Act, local funds for debt service on non-state-funded school construction projects, additional local funds for school purposes under the Maine Revised Statutes, Title 20-A, section 15690, unexpended balances, tuition receipts, state subsidy and other receipts for the support of schools.

## School Committee Recommends: \$7,722,699.35 Budget Committee Recommends: \$7,722,699.35

ARTICLE 21. To see what sum the Town will raise for the Capital Improvement Reserve Fund.

## School Committee Recommends: \$25,000.00 Budget Committee Recommends: \$25,000.00

ARTICLE 22. To see what sum the Town will raise for the Technology Reserve Fund.

## School Committee Recommends: \$5,000.00 Budget Committee Recommends: \$5,000.00

ARTICLE 23. To see what sum the Town will raise for the Special Education Reserve Fund.

## School Committee Recommends: \$25,000.00 Budget Committee Recommends: \$25,000.00

ARTICLE 24. Shall the Town raise and appropriate up to \$390,000 for a new retaining wall system for the bridge located in the Blue Hill Consolidated School parking lot, and authorize the School Committee to expend those funds as it deems necessary for that purpose?

Explanation: The School Committee intends to use these funds to complete the repair and upgrades to the retaining wall system of the bridge located in the entrance road to the front Blue Hill Consolidated School parking lot.

## School Committee Recommends: \$390,000.00 Budget Committee Recommends: \$390,000.00

ARTICLE 25. For the purpose of financing indoor air quality improvements at Blue Hill Consolidated School, do you favor authorizing the Treasurer of the Town and the Chair of the Select Board to execute and deliver a School Revolving Renovation Fund loan agreement between the Town and the Maine Municipal Bond Bank (the "Bond Bank") to effect a loan of \$481,225, of which \$144,368 of principal shall be forgiven by the Bond Bank, and to issue a general obligation bond in the name of the Town of Blue Hill in a principal amount not to exceed \$336,857 payable in 5 annual payments at 0.00% interest?

## TOWN OF BLUE HILL FINANCIAL STATEMENT

## 1. Total Town Indebtedness

Bonds Outstanding and Unpaid	\$2,429,739
Bonds Authorized but Unissued	\$2,750,000
Bonds to be Issued if this Article is Approved	<u>\$ 336,857</u>
Total:	\$5,516,596

## 2. Estimated Costs of Proposed Bonds

The estimated costs of this bond issue will be \$336,857 in principal and \$0.00 in interest.

## 3. Validity

The validity of the bonds and of the voters' ratification of the bonds may not be affected by any errors in the above Estimated Costs of Proposed Bonds. If the actual amount of the total debt service for the bond issue varies from the estimate, the ratification by the electors is nevertheless conclusive and the validity of the bond issue is not affected by reason of the variance. /s/ Julie Atwell

Julie Atwell, Treasurer Town of Blue Hill

## School Committee Recommends: \$481,225 Budget Committee Recommends: \$481,225

ARTICLE 26. To see if the Town will appropriate \$600,000 for payments to be made on behalf of other School Union 93 towns, representing their shares of the School Union's costs, to be fully reimbursed by payments to be received from these other towns.

### School Committee Recommends: \$600,000 Budget Committee Recommends: \$600,000

ARTICLE 27. To see if the Town will vote to authorize the School Committee to expend state and federal funds and other receipts to operate the schools for the period July 1, 2025 to June 30, 2026.

## School Committee Recommends Budget Committee Recommends

## COUNTY BUDGET

The amount of the 2025 Hancock County Tax, which the Town is obligated to pay regardless of any Town vote, is \$514,258.

### MUNICIPAL BUDGET ARTICLES

### **General Government/Town Administration**

ARTICLE 28. To see if the Town will vote to raise and appropriate \$599,747 from Property Tax and appropriate \$136,050 from Fees and Interest Income, and \$4,060 from the Town Administrator Discretionary Reserve for General Government/ Town Administration (Town Administrator, Town Administrator Discretionary Fund, Town Office, General Government, Elections, tax assessing, mapping and quarterly review activity, municipal insurance, and General Assistance). Note: 2024 Appropriation & Expended amounts combine Article 24 & Article 25 from last year's Warrant.

		2025	2025
2024	2024	Select Board	Budget
Appropriation	<b>Expended</b>	<u>Recommends</u>	Committee
			<u>Recommends</u>
\$ 622,160	\$ 540,553	\$ 739,857	\$ 739,857

ARTICLE 29. To see if the Town will vote to raise and appropriate \$22,000 from Property Tax for Personal Property Tax Revaluation with such funds to be available for this purpose without further appropriation until December 31,2026. Note: Per the State of Maine Constitution, all real estate and personal property located within the State of Maine is subject to taxation unless specifically exempted by a state statute.

2	024		2024	Se	elect Board		Budget	
<u>Appro</u>	priation	<u>Ex</u>	<u>pended</u>	Re	<u>commends</u>	C	ommittee	
						Re	commend	<u>S</u>
\$	0	\$	0	\$	22,000	\$	22,000	

ARTICLE 30. To see if the Town will vote to raise and appropriate \$229,102 from Property Tax, and appropriate \$50,850 from Fees to pay principal and interest due on Municipal Bonds and Notes.

			2025	2025
	2024	2024	Select Board	Budget Committee
	Appropriation	Expended	<b>Recommends</b>	<b>Recommends</b>
2011 Sewer	\$ 102,400	\$ 102,394	\$ 102,400	\$102,400
Ext.				
2015 Refinance	92,000	90,822	59,834	59,834
2012 Bridge	15,700	15,412	14,704	14,704
2024 Mtn. Rd.	30,000	18,001	93,014	93,014
2024 WWTP	10,000	0	10,000	10,000
Total	\$ 250,100	\$ 226,629	\$ 279,952	\$ 279,952

### **Enforcement & Public Safety**

ARTICLE 31. To see if the Town will vote to raise and appropriate \$101,300 and appropriate \$14,800 from rental funds received from Peninsula Ambulance Corps for the Fire Department, Forest Fire Suppression, and Civil Emergency Management from Property Tax.

					2025		2025
	2024		2024		Select Board		Budget
Ap	propriation	on <u>Expended</u>		<u>Recommends</u>		Committee	
						<u>R</u>	<u>ecommends</u>
\$	94,300	\$	91,574		\$ 116,100	\$	116,100

ARTICLE 32. To see if the Town will vote to raise and appropriate \$110,000 from Property Tax for the Fire Truck and Equipment Reserve.

		2025	2025
2024	2024	Select Board	Budget
Appropriation	Expended	<u>Recommends</u>	Committee
			<u>Recommends</u>
\$ 100,000	\$ 100,000	\$ 110,000	\$ 110,000

ARTICLE 33. To see if the Town will vote to raise and appropriate \$73,846 from Property Tax and appropriate \$16,967 from Fees for other Public Safety and Emergency Services, including the Hancock County RCC-911 dispatch service, Law Enforcement, Code Enforcement/Plumbing Inspector, Animal Control, 911 Signs and Streetlights.

						2025			2025	
	2024		2024		Se	lect Board			Budget	
<u>Ap</u>	propriation	opriation <u>Expended</u>		<u>Recommends</u>			Committee			
								Re	commend	<u>S</u>
\$	93,600	\$	87,825		\$	90,813		\$	90,813	

#### Facilities

ARTICLE 34. To see if the Town will vote to raise and appropriate \$51,000 from Property Tax, and appropriate \$4,000 from rental income for Town building operating costs.

						2025			2025	
	2024		2024		Se	elect Board			Budget	
<u>Ap</u>	propriation	<b>Expended</b>		Re	<u>Recommends</u>		Committee			
								Re	commend	<u>ds</u>
\$	55,000	\$	35,259		\$	55,000		\$	55,000	

ARTICLE 35. To see if the Town will vote to raise and appropriate \$4,000 from Property Tax and appropriate \$35,000 from the Town Hall Improvement Reserve, \$6,000 from rental income, and \$30,000 from Unassigned Funds for upgrades and repairs to the Town Hall and Stavola building and for a \$10,000 contribution to the Town Hall Improvement Reserve.

					2025		2025
	2024		2024	Sel	ect Board	В	udget
App	propriation	<u>E</u> >	kpended	Rec	<u>ommends</u>	Соі	mmittee
						Reco	ommends
\$	85,000	\$	30,388	\$	75,000	\$	75,000

ARTICLE 36. To see if the Town will vote to raise and appropriate \$716,497 from Property Tax, appropriate \$675,000 from Excise Tax, \$57,308 from State LRAP receipts and \$10,000 from ARPA funds for the Highway Department sidewalks, road maintenance, snow/sand removal, Public Works Wages and Operating Expenses. *Note: 2024 Appropriation & Expended amounts combine Article* 32 & Article 36 from last year's Warrant.

		2025	2025
2024	2024	Select Board	Budget
<u>Appropriation</u>	<b>Expended</b>	<u>Recommends</u>	Committee
			<u>Recommends</u>
\$1,335,700	\$1,174,325	\$1,458,805	\$1,458,805

ARTICLE 37. To see if the Town will vote to raise and appropriate \$5,699 from Property Tax and appropriate the full amount of the Maintenance Department Reserve (approximately \$14,301) for Highway Equipment. *Note: previously referred to as Public Works* Equipment.

					2025			2025	
	2024		2024	Se	elect Board			Budget	
Ap	propriation Expended		Re	<u>Recommends</u>			Committee		
							Red	commends	2
\$	15,000	\$	2,690	\$	20,000		\$	20,000	

ARTICLE 38. To see if the Town will vote to raise and appropriate \$50,000 from Property Tax and to appropriate \$395,000 from Unassigned Funds for the final Mountain Road reconstruction payment, planning for future road reconstruction, and to establish a Major Road Work Reserve with all unexpended balances.

		2025	2025
2024	2024	Select Board	Budget
Appropriation	<b>Expended</b>	<u>Recommends</u>	Committee
			<u>Recommends</u>
\$2,360,000	\$2,204,415	\$ 445,000	\$ 445,000

ARTICLE 39. To see if the Town will vote to appropriate \$3,100 from Property Tax and appropriate \$34,500 from Boat Excise Tax, Mooring Fees and Dinghy Tie-up Fees to support Marine Resource activities, including Harbormaster wages and activities, and routine maintenance and operational expenses for the

Town's wharves, with any unexpended balance to lapse to the Marine Resources Reserve.

						2025		2025	
	2024		2024		Se	elect Board		Budget	
<u>Ap</u>	opropriation Expended		<u>Recommends</u>		Committee				
							Re	commends	
\$	35,100	\$	29,620		\$	37,600	\$	37,600	

ARTICLE 40. To see if the Town will vote to raise and appropriate \$20,000 from Property Tax for Shellfish Warden wages and activities, with the unexpended balance used to reestablish the Shellfish Conservation Reserve.

		2025	2025
2024	2024	Select Board	Budget Committee
Appropriation	Expended	<u>Recommends</u>	<u>Recommends</u>
\$1,300	\$1,292	\$20,000	\$20,000

ARTICLE 41. To see if the Town will vote to raise and appropriate \$48,890 from Property Tax, appropriate \$19,110 from the Marine Resources Reserve and \$40,000 from Unassigned Funds for Marine Capital Investment and Float Replacement.

		2025	2025	
2024	2024	Select Board	Budget	
Appropriation	Expended	<u>Recommends</u>	Committee	
			<u>Recommends</u>	
\$ 122,000	\$ 95,564	\$ 108,000	\$ 108,000	

#### **Parks & Cemeteries**

ARTICLE 42. To see if the Town will vote to raise and appropriate \$31,500 from Property Tax for the Town parks, public fields, lawns, and trees, with any unexpended balance to lapse, together with the current balance in the Parks and Recreation Reserve, into a Parks Reserve account.

					2025		2025
	2024		2024	Se	elect Board		Budget
Ap	propriation	<u> </u>	<u>Expended</u>	Re	<u>commends</u>	C	Committee
						Re	<u>ecommends</u>
\$	41,500	\$	41,500	\$	31,500	\$	31,500

ARTICLE 43. To see if the Town will vote to appropriate \$3,000 from donated funds and \$5,000 from a restricted gift held in reserve for the Care, Upkeep and Capital Improvement of Cemeteries.

		2025	2025
2024	2024	Select Board	Budget Committee
Appropriation	Expended	<u>Recommends</u>	<b>Recommends</b>
\$28,000	\$28,000	\$8,000	\$8,000

#### Sanitation

ARTICLE 44. To see if the Town will vote to raise and appropriate \$164,982 from Property Tax and appropriate \$172,000 from Unassigned Funds for Blue Hill's share of the cost of operating the Solid Waste Transfer Station and Recycling Program.

		2025	2025
2024	2024	Select Board	Budget
Appropriation	Expended	<u>Recommends</u>	Committee
			<u>Recommends</u>
\$ 335,000	\$ 335,000	\$ 336,982	\$ 336,982

ARTICLE 45. To see if the Town will vote to raise and appropriate \$8,000 from Property Tax and appropriate \$289,150 from Sewer Fees to fund the Wastewater Treatment Plant Operation and for Disposal of Septic Tank Sludge.

		2025	2025
2024	2024	Select Board	Budget
<u>Appropriation</u>	Expended	<u>Recommends</u>	Committee
			<u>Recommends</u>
\$ 290,300	\$ 260,534	\$ 297,150	\$ 297,150

#### **Boards & Committees**

ARTICLE 46. To see if the Town will vote to raise and appropriate \$40,000 from Property Tax and appropriate \$1,000 from the Comprehensive Plan Reserve for Select Board wages, operations, Planning Board and Comprehensive Plan expenses.

					2025		2025
	2024		2024	Se	elect Board		Budget
Ap	propriation	<u> </u>	<u>Expended</u>	Re	<u>commends</u>	C	Committee
						Re	<u>commends</u>
\$	40,000	\$	37,074	\$	41,000	\$	41,000

ARTICLE 47. To see if the Town will vote to appropriate \$50,000 from Unassigned Funds and authorize the Select Board to expend up to \$50,000, as they deem advisable, to meet Unanticipated Expenses and Emergencies.

					2025			2025	
	2024		2024	Se	lect Board			Budget	
<u>Ap</u>	propriation	<u> </u>	<u>Expended</u>	Re	<u>commends</u>		Сс	ommittee	
							Rec	commends	
\$	50,000	\$	31,946	\$	50,000	Ċ	\$	50,000	

ARTICLE 48. To see if the Town will vote to raise and appropriate up to \$5,000 from Property Tax for Property Tax Abatements.

					2025		2025
	2024		2024	Se	lect Board		Budget
Ap	propriation	E	xpended	Re	<u>commends</u>	С	ommittee
						<u>Re</u>	<u>commends</u>
\$	10,000	\$	9,886	\$	5,000	\$	5,000

ARTICLE 49. To see if the Town will vote to appropriate \$8,000 from Unassigned Funds for Town property surveys.

	_				2025		2025
	2024		2024	Se	lect Board		Budget
<u>Ap</u>	propriation	<u>E</u>	xpended	Red	<u>commends</u>		Committee
						<u> </u>	<u>Recommends</u>
\$	10,000	\$	9,886	\$	5,000	\$	5,000

#### **Third-Party Donation Requests**

It is the current Select Board policy that all qualifying third-party requests for appropriations from the Town be included in the Annual Town Meeting warrant in the full amount requested. This provides the Town's voters with an opportunity to determine whether and, if so, to what extent, to support these requests with funds raised

## from Property Tax. The Select Board makes no recommendation as to whether these appropriation requests should be approved or the amount to be funded

- ARTICLE 50. To see if the Town will vote to raise and appropriate up to \$91,438 from Property Tax for the Peninsula Ambulance Corps. *Note: 2024 Appropriation and Expended Amount \$80,968*
- ARTICLE 51. To see if the Town will vote to raise and appropriate up to \$99,500 from Property Tax for the Blue Hill Public Library. *Note:* 2024 Appropriation and Expended Amount \$99,500
- ARTICLE 52. To see if the Town will vote to raise and appropriate up to \$3,000 from Property Tax for the East Blue Hill Public Library. *Note: 2024 Appropriation and Expended Amount \$3,000*
- ARTICLE 53. To see if the Town will vote to raise and appropriate up to \$4,500 from Property Tax for Northern Light Home Care and Hospice. Note: 2024 Appropriation and Expended Amount \$4,500
- ARTICLE 54. To see if the Town will vote to raise and appropriate up to \$30,000 from Property Tax for the Blue Hill Family YMCA/ Lawrence Family Fitness Center. *Note: 2024 Appropriation and Expended Amount \$20,000*
- ARTICLE 55. To see if the Town will vote to raise and appropriate up to \$2,200 from Property Tax for the Eastern Area Agency on Aging. Note: 2024 Appropriation and Expended Amount \$2,000
- ARTICLE 56. To see if the Town will vote to raise and appropriate up to \$1,500 from Property Tax for the Blue Hill Historical Society. *Note: 2024 Appropriation and Expended Amount \$1,500*
- ARTICLE 57. To see if the Town will vote to raise and appropriate up to \$2,600 from Property Tax for the Blue Hill Society for Aid to Children. Note: 2024 Appropriation and Expended Amount \$2,600
- ARTICLE 58. To see if the Town will vote to raise and appropriate up to \$19,556 from Property Tax for Downeast Community Partners. *Note: 2024 Appropriation and Expended Amount \$13,135*
- ARTICLE 59. To see if the Town will vote to raise and appropriate up to \$2,750 from Property Tax for the WIC Program. Note: 2024 Appropriation and Expended Amount \$2,350
- ARTICLE 60. To see if the Town will vote to raise and appropriate up to \$2,000 from Property Tax for Hospice Volunteers of Hancock County. Note: 2024 Appropriation and Expended Amount \$1,500

- ARTICLE 61. To see if the Town will vote to raise and appropriate up to \$1,250 from Property Tax for the Loaves and Fishes Food Pantry. Note: 2024 Appropriation and Expended Amount \$1,000
- ARTICLE 62. To see if the Town will vote to raise and appropriate up to \$550 from Property Tax for Downeast Transportation. *Note:* 2024 Appropriation and Expended Amount \$550
- ARTICLE 63. To see if the Town will vote to raise and appropriate up to \$2,792 from Property Tax for H.O.M.E., Inc. Note: 2024 Appropriation and Expended Amount \$0
- ARTICLE 64. To see if the Town will vote to raise and appropriate up to \$1,500 from Property Tax for Healthy Peninsula. *Note: 2024* Appropriation and Expended Amount \$0
- ARTICLE 65. To see if the Town will vote to accept the following amounts of money and the interest to be used for Perpetual Care of Cemetery Lots.

Seaside Cemetery	
B. OBRIEN	\$ 300
M. OBRIEN	\$ 300
Tota	\$ 600

## ORDINANCE ARTICLES

**ARTICLE 66.** Shall amendments to the ordinance entitled "Shoreland Zoning Ordinance for the Municipality of Blue Hill" be enacted?

Note: A copy of the proposed amendments to the ordinance is attached to the posted warrant and copies are available at the Town Office and at <u>https://bluehillme.gov</u>.

**ARTICLE 67.** Shall an ordinance entitled "Blue Hill Healthy Ecosystem Ordinance 2025" be enacted?

Explanation: The new ordinance, whose adoption would repeal and replace the existing ordinance of similar title, is offered to fulfill a promise made at the Town Meeting in April 2024, by a group of Town voters, to provide alternate and more narrow language to improve upon the amendment that was passed at the 2024 Town meeting. The 2024 amendment was a blanket exemption for anyone to use prohibited pesticides in cases of invasive species. The replacement language offered in 2024 updates the ordinance, provides for a specific process to apply for a waiver for pest emergencies, and a specific exemption to authorize the Blue Hill Tree Warden to oversee pesticide treatments for Dutch Elm Disease, emerald ash borer, and browntail moth. A copy of the proposed amendments to the ordinance is attached to the posted warrant and copies are available at the Town Office and at <u>https://bluehillme.gov</u>.

## **OTHER ARTICLES**

- ARTICLE 68. To see if the Town will vote to authorize the Select Board to sell a town-owned right of way, located at 820 Ellsworth Road, Map 29 Lot 72, for such price and subject to such terms and conditions as the Select Board may deem appropriate.
- ARTICLE 69. To see if the Town will authorize the Select Board, on a continuing basis until such authority is revoked by a vote of the Town, to accept easements on real property owned by others and benefitting the Town, subject to such terms and conditions as the Select Board may deem reasonable.
- ARTICLE 70. To see if the Town will vote to (1) authorize the Tax Collector or Treasurer to accept prepaid taxes not yet committed, pursuant to 36 M.R.S. § 506; (2) fix the annual interest rate at 7.50% on overdue property taxes, tax liens, and tax acquired property; (3) set the date of October 15, 2025 for property tax payments after which interest will accrue on unpaid taxes; (4) authorize the Select Board to sell and repurchase lots in the Town's cemeteries and accept payments for said lots; and (5) authorize the expenditure of an amount not to exceed 4/12 of the amount assigned to each budget category of the 2025 Annual Budget during the period from January 1, 2026 to the 2026 Annual Town Meeting.

GIVEN UNTO OUR HANDS at Blue Hill, Maine this fourth day of March 2025.

/s/ Ellen Best Ellen Best /s/ D. Scott Miller D. Scott Miller /s/ Benjamin Adams Benjamin Adams /s/ James Dow

James Dow

/s/ James Wootten

James Wootten

A majority of the Municipal Officers of Blue Hill, Maine.

Attest: A True Copy:

/s/ Sarah Lavallee

Sarah Lavallee, Town Clerk

The Registrar of Voters hereby gives notice that he will be in session at his office Monday, March 31, 2025, from 8:00am to 7:00pm for the purposes of revising and correcting the list of voters.

Attest:

/s/ Sarah Lavallee Sarah Lavallee, Town Clerk

#### TOWN OF BLUE HILL MUNICIPAL ELECTION OFFICIAL BALLOT April 4, 2025

Sarah Lavallee, Town Clerk

#### INSTRUCTIONS TO VOTERS

- Fill in the circle next to your choice, like this:
- You may vote for a person whose name does not appear on the ballot by writing their name in the proper blank space(s) and by filling in the oval to the left.
- To have your vote count, do not spoil your ballot by crossing out your choice.
- If you make a mistake, ask for a new ballot.

#### ARTICLE 2.

#### FOR SELECT BOARD

Vote for Not More Than **TWO** (2) For a 3-year term.

ADAMS, BENJAMIN ALLEN, SIMEON CUMMER, JANIS

WRITE IN

#### FOR PLANNING BOARD

Vote for Not more than **TWO** (**2**) For a 3-year term.

KING IV, AUBREY WILSON

WRITE IN

#### FOR SCHOOL BOARD

Vote for Not more Than **ONE** (1) For a 3-year term.

LARRABEE, ANNA
 SMALLIDGE, COOPER
 \_\_\_\_\_\_

WRITE IN

CONTINUE ON NEXT PAGE FOR REFERENDUM QUESTIONS

**ARTICLE 3.** <u>GSA Excess Charge</u> - Shall the Town raise and appropriate \$164,900 from Property Tax in Excess Tuition Charges for George Stevens Academy (in excess of the maximum allowable tuition and Insured Value Factor payments set by the state) and authorize the School Committee to pay George Stevens Academy during the school fiscal year 2025-2026 an additional \$1,700 per student, for up to 97 students, the maximum number of Blue Hill students estimated to attend George Stevens Academy during the 2025-2026 school year? All such amounts appropriated will be additional local funds which exceed the state's Essential Programs and Services allocation model for this purpose.

 $\bigcirc$  YES  $\bigcirc$  NO

Recommendation "NONE"

ARTICLE 4. Shall the Town adopt the state approved 2024 Blue Hill Comprehensive Plan?

 $\bigcirc$  Yes  $\bigcirc$  No

**ARTICLE 5.** <u>Carbon Fee and Dividend</u> - Shall the town authorize the Select Board to convey to Blue Hill's state legislators, Members of Congress, Governor, and President of the United States that the town hereby calls upon our Federal elected representatives to enact carbonpricing legislation to protect Maine from the costs and environmental risks of continued climate inaction?

To protect households, we support Cash-Back Carbon Pricing that charges fossil fuel producers for their carbon pollution and that rebates the money collected to all residents on an equal basis with monthly dividend checks.

If approved, the record of the vote regarding this article shall be transmitted by written notice to the above mentioned parties by the Select Board within 30 days.

⊖ yes ⊖no

YOU HAVE COMPLETED VOTING

